NILU : OR 7/2001 REFERENCE : O-96013 DATE : JANUARY 2001


ISBN : 82-425-1243-4

# DANIDA

# Environmental Information and Monitoring Programme (EIMP). Air Quality Monitoring Component

# **Mission 19 Report**

Bjarne Sivertsen







# **Table of Contents**

1		Introduction	_3
2		A. Institutional support	_5
3		B. Design of monitoring programme	_6
	3.1	Activity B.2.1 Select representative monitoring sites for air quality measurements	
4		C. Procurement of equipment, hardware and software	7
	4.1	Activity C.2.1 Procure instruments and equipment	_7
5		D. Data management	8
	5.1	Activity D.1.1 Specify data collection and data transfer	_8
	5.2	Activity D.1.2 Specify data retrieval and local data base at Monitoring Laboratory	_8
	<i>5.3</i>	Activity D.1.3 Specify data quality check and control procedures _	_9
	<i>5.4</i>	Activity D.1.5 Telecommunication lines	9
	5.5	Activity D.2.1 Prepare database for manually analysed data	_9
	5.6	Activity D.2.2 Local database for monitor data at the Monitoring Laboratories	_9
	5.7	Activity D.3.1 EEAA data base	9
6		E. Training	10
	6.1	Activity E.2.2 Training programme for instrument operation and maintenance	10
	6.2	Activity E.5.1 Use of the System Manager	10
	6.3	Activity E.5.2.Training in use of EEAA data base	10
	6.4	Activity E.6.1 Sample preparations	11
	6.5	Activity E.6.2 Chemical analyses of various filters	11
	6.6	Activity E.7.1 Air quality data interpretation	11
7		F. QA/QC1	12
	7.1	Activity F.2.1 Instrument calibration procedures	12
	7.2	Activity F.3.1 QC and calibration routines as part of the on-the-job training	

	7.3	Activity F.4.1 Input from Reference Laboratory- Air	12				
8		G. Monitoring	13				
	8.1	Activity G.2.3 Monitoring programme updated	13				
	8.2	Activity G.4.1 Maintenance, calibration and operation of the monitoring stations	13				
	8.3	Activity G.4.2 Service and repair	14				
	8.4	Activity G.5.1 Data retrieval and data evaluation	14				
	8.5	Activity G.6.1 Sample selection and preparation	14				
	8.6	Activity G.6.2 VOC sampling	15				
	8.7	Activity G.6.3 Passive sampling	15				
	8.8	Activity G.7.1 Monthly and Quarterly reports	15				
9		H. Reference Laboratory	16				
	9.1	Activity H.3.1 Check field monitors	16				
	9.2	Activity H. 3.2 Audit programme	16				
10		I. Component Co-ordination	17				
	10.1	Activity I.2.1 Follow up and administration	17				
11		References	19				
Ap	pendix	A Institutional support	23				
Ap	pendix	B Design	29				
		C Procurement					
		D Data management					
		E Training					
	Appendix F QA/QC						
		G G Monitoring					
		H Reference laboratory					
		I Co-ordination	97				
1							

#### 1 Introduction

The 19th mission to Egypt was undertaken in October 2000. The EIMP project is funded by Danida and headed by COWI.

The work undertaken during the Autumn 2000 included training, audits, data retrieval and data base testing, QA/QC controls and reporting of various kind. Most of the time was spent training the different teams in data retrieval, data evaluation, data statistics and reporting. A field study was undertaken in Cairo using a number of passive samplers for measuring SO2 and NOs over the urban area.. Newsletters were prepared and presented.

The Air Quality Monitoring Team consisted of Bjarne Sivertsen, Haytham Ahmed and Hebatalla Fathy. The main task for the mission was to finalise training and reporting. Some sites were revisited to evaluate the representativity and possibilities for changes and/or additional measurements.

With reference to the work programme the following tasks have been undertaken:

- A. Institutional support
  - Tested databases, and performed training of counterpart and Monitoring Laboratories.
- B. Design of monitoring programme Evaluating site representativity.
- C. Procurement
  - Specified additional equipment needed, evaluated new PM10 monitors, discussed spareparts and consumables.
- D. Data management
  - Discussed data retrieval, databases, data availability, data quality and data transfer to EEAA.
- E. Training
  - Continued the on-the-job training at the Monitoring Laboratories and checked the application of procedures.

#### F. QA/QC

Continued the implementation of the QA/QC procedures at all levels.

#### G. Monitoring

Designed and performed a field study in Cairo with passive samplers. Continued weekly and biweekly meetings at the institutions to train the monitoring institutions in operation of the programme. Evaluated data, developed reports at Monitoring Laboratories and reports and newsletters at EEAA.

#### H. Reference Laboratory

Discussed procedures and time delays in equipment for monitor calibrations.

#### I. Component Co-ordination

Prepared memos and reports, newsletters, monthly status reports, meetings. Discussed air pollution forecast procedures, as well as future use of air pollution data collected by EIMP and CairoAIR.

The responsible personnel at the various institutions involved, as well as some of the persons we met during mission 19 are presented in Appendix A.

# 2 A. Institutional support

The database programme at the Monitoring Institutions still had problems when operating some of the statistical programmes.

A new version 1.2 had already been installed and tested at EEAA, but it turned out, due to misunderstandings, that the wind roses were not according to specifications.

The monitoring institutions received technical support, and status reports concerning operations and data quality are being prepared after the weekly or biweekly meetings at CEHM and at IGSR. (See examples presented in Appendix I.2.)

Training of the Counterparts is at this stage an ongoing process and data quality as well as data reporting was discussed every day. A summary of tasks to be undertaken after the Mission was discussed at a meeting before departure. A memo prepared is presented in Appendix A.2.

Institutional support was given to EEAA through several meetings and memos. The statistical air pollution forecasting procedures, which were tested at EEAA, was discussed at several occasions with the meteorologist in charge.

The use of air quality data from the EIMP programme as well as merging the EIMP and CAIP data were also discussed. A memo was prepared to describe a sustainable air quality measurement programme for Cairo, and how that could be organised in the future. (See Appendix I.2.6.)

# 3 B. Design of monitoring programme

An updated description of the sites operated in the EIMP programme during Mission 19 was prepared and presented to EEAA. (Appendix 3).

In addition to site descriptions, parameters and instrument types the station start up time is also indicated in Appendix 3.1.

# 3.1 Activity B.2.1 Select representative monitoring sites for air quality measurements

Possible modifications to the programme in Alexandria and in the Delta were discussed. The new site at ElShouhada Square (near the main railway station in Alexandria) was inspected to evaluate the representativity. The air intakes are located at the roof of a small building. The intakes are about 4 m above street level and surrounded by heavy traffic included diesel buses. The site was considered representative for the typical city centre of Alexandria.

During a visit to Kafr Zayat and ElMahalla the possibilities for adding measurement sites were discussed. The existing measurement site at KafrZayat is representative for the general air pollution in the city centre. It is located east of the main industrial source areas, and will probably only be strongly impacted from industrial emissions during westerly winds. One additional site could be installed in the future, downwind in the prevailing wind direction; south of the brick factories and the industries. A possible site was pointed out at the Religious College for Girls in Kafr An-Nasriyyah. Passive samplers for SO<sub>2</sub> will be installed here as a beginning. In the future, this site could be equipped with a sequential sampler for SO<sub>2</sub> and soot.

In ElMahallah the present site is located between the textile factories and a large residential area. It was difficult to find a better and more representative site as long as health impact and exposure to the population is one of the main objectives with the measurement programme. (See also Appendix G.3.1.)

# 4 C. Procurement of equipment, hardware and software

The procurement activities have in this phase of the EIMP programme turned into the discussions of spareparts and consumables. However, some new equipment still remained to be purchased, as shown in Appendix C.1.

## 4.1 Activity C.2.1 Procure instruments and equipment

Procedures for purchasing spare parts and consumables had been discussed and presented already in October 1999. However, it was felt that these procedures had to be simplified and followed up through new routines to be applied by the Monitoring institutions.

Procedures for ordering instrument parts and calibration equipment had been presented in Mission report 18. During Mission 19 we found out that simple consumables such as charcoal, purafil and filters were not available in Alexandria. Also at CEHM they were missing adequate consumables, which should be easy to obtain. The problem was to assure that someone took the responsibility and that copies of requests were made available at EEAA.

There was also a need for updated lists of consumables and spareparts, which were supposed to be prepared.

New instruments such as Airmetrics  $PM_{10}$  samplers and a new generation of  $PM_{10}$  monitors had been ordered.

## 5 D. Data management

The databases and air quality statistics had been installed and tested during the end of 2000. However, some misunderstandings as well as malfunctions were identified. The database was withdrawn, and at the end of Mission 18 the statistical procedures for data treatment were still under development. Statistical programmes such as wind roses, Breuer diagrams and some frequency distributions were discussed and specified for the computer experts. During Mission 19 it was found that the specifications had not been followed, and more work had to be oriented towards the statistical treatment of data.

# 5.1 Activity D.1.1 Specify data collection and data transfer

During the first visits to IGSR, it was also found that there were data polling problems at some of the sites. (See report Appendix G.4.1.b). First priority support was given from the computer experts at EIMP to solve these problems. One of the problems was that the modems had not been specified correctly.

These problems were solved during the Mission, and automatic polling of data could be performed on a daily basis from all sites.

# 5.2 Activity D.1.2 Specify data retrieval and local data base at Monitoring Laboratory

The training of expert personnel for the routine operations to be undertaken at the Monitoring Institutions every day continued during Mission 19. Modems, daily data polling and quality controls had been specified, and operational procedures had been given. However, it turned out that these routines were still not adequately followed, especially at IGSR.

All routines were brushed up again, and at the end of Mission 19, it seemed that the QA/QC officer had taken the responsibility, and that the software and hardware systems necessary to undertake all the controls were working adequately. The local database, which was supposed to be the one developed by EIMP, was not still installed in the final version.

# 5.3 Activity D.1.3 Specify data quality check and control procedures

A final version of the Standard Operations Procedures Manual had been prepared and was presented after the end of Mission 19. (See Appendix E.2 under training)

#### 5.4 Activity D.1.5 Telecommunication lines

The discussion and possibilities of using mobile telephones, which was discussed during Mission 18, had been left. All communications of data from the measurement sites were to be done by using the normal telephone network. During Mission 19 there was still some problems with lines to some of the sites in the Delta. A final check and verification of lines will be reported at the end of 2000.

# 5.5 Activity D.2.1 Prepare database for manually analysed data

The database for VOC samples had been prepared at NILU, but due to delays in obtaining the equipment for VOC sampling this part of the tasks have not been finalised yet.

The use of the database for other manually collected data at the CEHM laboratory was again checked and verified. It seemed like the experts were adequately trained in using the database, and that they followed the procedures given.

# 5.6 Activity D.2.2 Local database for monitor data at the Monitoring Laboratories

The local database for the data retrieved from the monitoring system is part of the System Manager. The system will not be complete until the database developed at EIMP is fully installed, operated and used. It was anticipated at the end of Mission 19, that this would be in operation at the end of 2000.

## 5.7 Activity D.3.1 EEAA data base

The situation concerning the EEAA database is the same as specified above. A description of the Topics to be solved during the database development was presented early in the development phase (Appendix D.3)

A first version of the database is in operation, and is being used for creating monthly reports as well as data summaries and newsletters. The first examples of Breuer diagrammes were prepared for the monthly report, as shown in Appendix D.3.1.

All the statistics was still not operational at the end of the Mission, but specifications had been given and the work had started to finalise the database.

•

## E. Training

Training during Mission 19 included mainly reporting procedures at the Monitoring Institutions and at EEAA. Monthly, Quarterly and Annual reports were discussed, and the content as well as presentations were updated and changed.

The end point of the operational procedures; calibrating, maintaining, and repairing the instruments was also reached through the presentation of the Standard Operational Procedures Manual.

# 6.1 Activity E.2.2 Training programme for instrument operation and maintenance.

The final documentation, which explains in detail how to perform and document all operations necessary to run, maintain and calibrate the instrumentation both in the laboratory and in the field, was presented at the end of Mission 19. (See Appendix E.2.2.). The document is based on work done during several missions to Egypt in the period of June 1997 to May 2000 for the EIMP project.

The operators in their daily work shall use the procedures. It contains a file of about 350 pages of documentation, sheets, procedures, tables etc. The file has to be available for the QA/QC officer and easily available also to all field operators.

A Table of contents is presented in Appendix E.2.2.

# 6.2 Activity E.5.1 Use of the System Manager

The System Manager was finally working properly at both Monitoring Laboratories. Final training, including practical use of the system, remote calibrations, data quality controls, cleaning of data, data plots and storage of raw data was repeated and concluded during Mission 19.

## 6.3 Activity E.5.2. Training in use of EEAA data base

At the end of Mission 18 it was anticipated that an operational database would be finalised at the end of 2000. The statistical programmes designed for presentation of air quality data were, however, still under development. We still managed to use the version that had been produced so far. Some training in the use of this version of the database lead to the presentation of 3 newsletters. (See Appendix I.2.8.) However, the full version was still not available at the end of Mission 19.

#### 6.4 Activity E.6.1 Sample preparations

The training programme for preparing the VOC samplers had been postponed due to personnel problems at CEHM. It also turned out that the equipment available at the CEHM laboratory was not adequate for start up of VOC sampling. This list was updated at the end of the Mission and a final version is presented in Appendix G.6.2.

Practical training in the preparation, sampling and analyses of VOC will start during the Spring 2001.

#### 6.5 Activity E.6.2 Chemical analyses of various filters

A final updated training session for analyses of the manually collected filters will have to be repeated during the last Mission to the laboratory in 2001. This training programme will be prepared during the start up of the VOC sampling programme.

### 6.6 Activity E.7.1 Air quality data interpretation

The air pollutants measured as part of the EIMP programme are in accordance with the air quality standards given in the environmental laws of Egypt. This has also represented the basis for understanding the air pollution concentration values, as well as understanding the relationship between emission sources, dispersion meteorology and air quality.

The EEAA counterparts have been trained in understanding these connections and have been reporting data in view of why we measure what we measure. This work has been reported through the preparation of monthly reports, newsletters and annual report.

### 7 F. QA/QC

#### 7.1 Activity F.2.1 Instrument calibration procedures

As mentioned in Chapter E, Training, all measurement and sampling procedures (SOP; Standard Operation Procedures) has been finalised and reported. The operational procedures included calibration, maintenance and repair.

The remaining procedures will be verified through the Audit programme. The expatriate experts will also perform audits to the monitoring sites during 2001.

# 7.2 Activity F.3.1 QC and calibration routines as part of the on-the-job training

Additional training of the field personnel as well as the laboratory experts at the Monitoring Institutions was identified during Mission 19. We will try to add some on-the-job training in the use of these routines during an Audit type visit to IGSR and CEHM in 2001.

## 7.3 Activity F.4.1 Input from Reference Laboratory- Air

A summary of requirement for data quality, which all institutions working under EIMP contracts must at least be able to achieve, was presented by the Reference Laboratory after Mission 19. The requirements for data collected by high volume samplers and sequential samplers are presented in Appendix F.4.1. These requirements are supposed to be valid until 30 June 2002. The requirements will be re-evaluated at this date.

An evaluation of the analyses of lead and  $SO_2$  on filters performed at the CEHM laboratory is presented in Appendix F.4.1.b. At low concentrations of lead, the CEHM laboratory overestimated the concentrations. At high lead concentrations, the laboratory performed well. For  $SO_2$  the analyses at low concentrations were adequate, while at high concentrations the laboratory analyses were strongly underestimated. This will have to be investigated in more details later.

The Reference Laboratory-Air started the Auditing of the systems during the Spring 2000. The air pollution component supervised the first Audits. Reports from the later Audits are available through the Reference Laboratory component.

NILU OR 7/2001 **EÍMP** 

## G. Monitoring

The EIMP/EEAA air quality monitoring and sampling programme has been operated on a routine basis since January 2000. Some minor changes were discussed during Mission 19. Weekly meetings and monthly reports have updated the status of the programme. A special study using passive samplers for SO2 and NO2 was designed and performed in October 2000.

Maintenance and calibrations have been performed by the Monitoring Laboratories and further developments of reporting formats were discussed during the Mission.

#### 8.1 Activity G.2.3 Monitoring programme updated

The monitoring programme was evaluated and some sites were visited. The main question was raised concerning the representativity of some sites in Alexandria and in the Delta. The following sites were visited:

- ElShouhada in Alexandria
- Kafr Zauyat
- ElMahalla

A report from these visits is presented in Appendix G.3.1. The measurements performed in ElMansoura were also discussed, and the conclusions was that the site will be kept as is, but additional measurements using passive samplers should be performed inside the city, east of the site.

# 8.2 Activity G.4.1 Maintenance, calibration and operation of the monitoring stations

Monthly status reports are presented in Appendix 4.1. ISGR in Alexandria is responsible for the sites in Alexandria and in the Delta. CEHM at Cairo University is responsible for the rest of the stations in Egypt.

Some problems can be seen in operating the PM10 monitors. During the summer season many of the problems at the sites have been related to air condition system breakdown, or the fact that humidity has developed inside the shelters.

A status report as of 9 October 2000 is presented for the operations in Alexandria and in the Delta in Appendix G.4.1.b. A major shortage at the sites operated by IGSR is due to the fact the corrections and zero line adjustments cannot be undertaken in the System Manager. Calibration results have thus not been taken

into account in the data so far, which means that the database transferred to EEAA has never been correct. Performing corrections at the Excel sheets before presenting the data in reports (monthly, quarterly, annual) will lead to differences in the databases at the Monitoring institution and at EEAA. These problems were discussed specifically, and the changes that were made in the data transfer routines should solve these problems.

A summary of air quality network operations is presented in Appendix G.4.1.c. Procedures to assure that spare parts and consumables were made available to the station operators were a main issue in the first meetings.

#### 8.3 Activity G.4.2 Service and repair

The capacity for undertaking simple repairs to avoid instrument "failures" in the programme was improved as part of on-the-job training performed at CEHM during Mission 18. Spare parts were identified as a problem, as long as the instrument supplier was not able to support some of the parts.

Procedures for maintenance and repair was discussed again during Mission 19 and summarised in Appendix G.4.1.c. Further proposals for procedures to be undertaken to solve problems related to condensation problems, calibrations as well as "hanging zero" and span concentrations are presented in Appendix G.4.2.a.

It has been decided that monitors and samplers will be taken to the laboratory for repair when ever necessary. In some cases simple repairs will be undertaken at the station. A list of repairs that have been undertaken at CEHM is presented in Appendix G.4.2.b. The list was available only for the month of May 2000. We have requested a complete list for future reporting as part of the QA/QC procedures.

## 8.4 Activity G.5.1 Data retrieval and data evaluation

Data, which are being transferred on a daily basis, are corrected every day and updated on a weekly basis. At CEHM it was demonstrated that these procedures were followed and worked satisfactory. At IGSR, however, the follow up of these procedures from the QA responsible was still not completely fulfilled, and some improvements were initiated during Mission 19.

A part of the training and institutional support the monitoring institutions have been trained to evaluate the relevance of the collected concentration levels. A final training session will be undertaken in the 2001 Mission.

# 8.5 Activity G.6.1 Sample selection and preparation

Analyses of lead on high volume filters will be performed for a selected number of filters. Several filters were identified from the first half year 1999. A new selection of filters to be analysed for lead was undertaken during Mission 18. In Appendix G.6.1 a third selection of  $PM_{10}$  and TSP filters is presented. The criteria for selection of filters were based upon periods when the suspended dust concentrations were higher than average. According to the discussions based upon

EIMP

the results of evaluations presented in Appendix F.4.1.b, it is believed that the analyses performed at CEHM are of good quality.

#### 8.6 Activity G.6.2 VOC sampling

The VOC sampling programme has been delayed due to personnel problems at the laboratory at CEHM. Also the instruments were not properly prepared and several letters and mails have been sent to update the necessary equipment (See Appendix G.6.2). It is anticipated that the necessary installations, training and start up of VOC sampling will take place during the Spring 2001.

#### 8.7 Activity G.6.3 Passive sampling

Measurements of SO<sub>2</sub> and NO<sub>2</sub> using passive samplers have become part of the routine operated sampling programme. These measurements are now being performed at a number of sites. Results from the passive sampling programme have also been reported in the Quarterly Reports. A complete passive sampling programme is shown in Appendix G.6.3.a.

During Mission 19 a comprehensive sampling programme was planned and performed in Cairo using passive samplers. SO<sub>2</sub> and NO<sub>2</sub> concentrations were collected at 45 different sites. At 3 sites samplers were operated in parallel to check the analyses performed at CEHM. A total of 70 small samplers were placed for integrated measurements over a period of 2 weeks. The total sampling programme is presented in Appendix G.6.3.b. To co-ordinate the sampling sites and enable the use of both EIMP and CAIP sites a letter was prepared for the CAIP field office (Appendix G.6.3.c).

A preliminary analyses of the data indicate that the two week average concentrations of  $SO_2$  ranged from 30 to 150  $\mu g/m^3$  in Cairo, while the  $NO_2$  concentrations ranged from 35 to 130  $\mu g/m^3$ . The two weeks when sampling was performed was not specifically polluted compared to Cairo standards. A report about the passive sampling will be prepared during the next Mission to Cairo.

#### 8.8 Activity G.7.1 Monthly and Quarterly reports

Monthly reports were still produced before the quarterly reports and the final data quality controls had been performed. Normally the data should only be fully trusted after the evaluation of the Quarterly reports, when the Monitoring Institutions have been evaluated the data through the QA/QC systems.

However, monthly data reports were produced also during Mission 19 based on preliminary data from the Monitoring Institutions. It may be possible to improve these procedures, when the databases and the data flow in the total system has been finalised.



# 9 H. Reference Laboratory

#### 9.1 Activity H.3.1 Check field monitors

The Reference Laboratory Air has the responsibility in checking and calibrating all field equipment used by the Monitoring Institutions. During the discussions at IGSR and CEHM it was mentioned that in some cases it take too much time from the monitors are collected till they are returned to be set into filed operations again. This has lead to loss of data.

The problem was investigated, and some of the problems had been related to problems with the calibrator units at NIS. Improved communications may solve some of these problems.

#### 9.2 Activity H. 3.2 Audit programme

Audit programmes are now being performed on a routine bases, and a schedule for these Audits have been made available to the Monitoring Institutions. It is important in the future that the site visits from the Reference Laboratories are communicated with the field operators to avoid visits to sites where instruments are down due to malfunctions or major errors at e.g. air conditioning units.

The Reference Laboratory at Ain Shams University has also performed some simple proficiency tests. Synthetic samples on filters of lead and SO<sub>2</sub> were given to the chemical laboratory at CEHM. The results have been reported in two reports issued by the Reference Laboratory, and a summary of the evaluation is presented in Appendix H.3.1.

## 10 I. Component Co-ordination

Sub-component administration includes co-ordination with internal/external activities, ad-hoc working group meetings, preparation of annual action plans, annual reports and service of the EIMP project management to facilitate interface checks.

Follow up at EEAA has been based on daily contact with the counterpart. Institutional support has been given through the on-the-job training programme. The Monitoring Institutions were followed up through weekly meetings.

#### 10.1 Activity I.2.1 Follow up and administration

A number of meetings were held during Mission 19. Examples of Minutes from the weekly meetings at CEHM and at IGSR are presented I.2.1 and I.2.2. Several malfunctions as well as operational weaknesses were detected during detailed discussions of the field operations, data retrieval and data controls. The problems identified in these weekly meeting were in some cases summarised into an action plan. The matters discussed in one of the meetings at CEHM on 23 October are summarised in Appendix I.2.3.

Weekly EIMP staff meetings normally identifies the status of the development of the different Components. An example of the Minutes from a staff meeting on 25 November 2000 is shown in Appendix I.2.4.

Several topics were discussed in meetings with the EEAA officials. The air pollution episodes, which were first identified and described in October 1999, was the topic for a meeting with Dr A Gamal, Dr M Nasrallah and Dr Hersham ElAraby. A memo prepared by Dr ElAraby is presented in Appendix I.2.5. The main topic was concerning the "black clouds" reported over Cairo in some episodes. The development of these clouds has been video taped, and shows a slow development of smoke forming from the north into Cairo. The question has also been raised concerning the relative importance of the rise straw burning in the Delta.

Another hot topic during Mission 19 was the possible future of a sustainable air quality monitoring programme for Cairo. A Memo was prepared indicating a possible content of such a programme, based upon the experience and measurements available in both the EIMP programme and the CAIP sampling programme for particles. The memo presented in Appendix I.2.6. was discussed in a meeting on 26 October 2000. The final outcome of these discussions was not clear at the end of Mission 19.

The EIMP ozone measurements performed at RasMOhamed has proven to be one of the most representative sites for background tropospheric ozone data in the region. It has been proposed that these data should be part of the global tropospheric ozone network. A memo was prepared to Dr Ahmed Gamal at EEAA on 28 October 2000, as shown in Appendix I.2.7.

Air quality data have been presented in various forms and for various purposes during Mission 19. Two Newsletters on tropospheric ozone concentrations have been prepared;

- □ Ozone levels in Egypt,
- Urban ozone in Egypt.

The Newsletters are presented in Appendix I.2.8.

One more abstracts for a paper on air quality in Egypt was prepared, and the content of a web page on air quality was updated. A list of reports available from the EIMP Air Pollution Monitoring component is presented in Chapter 11, References.

#### 11 References

- Abdelhady, Y., El-Araby, T., El-Araby, H. (1997). Quarterly air quality progress report. Cairo, Cairo University CEHM.
- Abdelhady, Y., El-Araby, T., El-Araby, H. (1998). Quarterly air quality progress report. Jan-March 1998. Cairo, Cairo University CEHM.
- Abdelhady, Y., El-Araby, T., El-Araby, H. (1998). Quarterly air quality progress report. April-June 1998. Cairo University CEHM.
- Abdelhady, Y., El-Araby, T., El-Araby, H. (1998) Quarterly report. Air quality in Egypt based upon EIMP data. July-September 1998. Cairo, Cairo University CEHM.
- Abdelhady, Y., El-Araby, T., El-Araby, H. (1999) Quarterly report. Air quality in Egypt based upon EIMP data. October-December 1998. Cairo, Cairo University CEHM.
- Abdelhady, Y., El-Araby, T., El-Araby, H. (1999) Quarterly report. Air quality in Egypt based upon EIMP data. January-March 1999. Cairo, Cairo University CEHM
- Abdelhady, Y., El-Araby, T., El-Araby, H. (1999) Annual Report 1998. Air quality in Egypt based upon EIMP data. Cairo, Cairo University CEHM.
- Abdelhady, Y., El-Araby, T., El-Araby, H. (2000) Annual Report 1999. Air quality in Egypt based upon EIMP data. Cairo, Cairo University CEHM.
- Dreiem, R. and Sivertsen, B. (1999) DANIDA, Environmental Information and Monitoring Programme (EIMP). Air quality monitoring component, Installation. Mission 13 report. Kjeller (NILU OR 42/99).
- Egypt (1994) Maximum limits for outdoor air pollutants, as given by Annex 5 of the Law number 4 for 1994, Law for the Environment, Egypt.
- El-Raey, M. et al. (1998) Quarterly Report no. 2. Air quality in Egypt based upon EIMP data (Alexandria and Nile Delta). Alexandria, IGSR, University of Alexandria.

- El-Raey, M. et al. (1998) Quarterly Report no. 3. Air quality in Egypt based upon EIMP data (Alexandria and Nile Delta). Alexandria, IGSR, University of Alexandria.
- El-Raey, M. et al. (1999) Quarterly Report no. 4. Air quality in Egypt based upon EIMP data (Alexandria and Nile Delta). Alexandria, IGSR, University of Alexandria.
- El-Raey, M. et al. (1999) Quarterly Report no. 1, 1999. Air quality in Egypt based upon EIMP data (Alexandria and Nile Delta). Alexandria, IGSR, University of Alexandria.
- Hermansen, O. and Sivertsen, B. (2000) DANIDA. Environmental Information and Monitoring Programme (EIMP). Air quality monitoring component. Mission 16 report. Kjeller (NILU OR 8/2000).
- Marsteen, L. (1997) Technical specifications for the procurement of ambient air quality instrumentation. EIMP-Egypt. Kjeller (NILU OR 42/97).
- Marsteen, L. (1997) Evaluation of ambient air quality instrumentation. EIMP-Egypt. Kjeller (NILU OR 43/97).
- Marsteen, L. (1997) DANIDA. Air Quality Monitoring Programme. Mission 6 report. Kjeller (NILU OR 46/97).
- Marsteen, L. (1999) DANIDA. Environmental Information and Monitoring Programme (EIMP). Air quality monitoring component. Mission 14 report. Kjeller (NILU OR 48/99).
- Marsteen, L. and Lund, U. (1998) DANIDA. Environmental Information and Monitoring Programme (EIMP). Air quality monitoring component. Seminar 3 December 1998: "Understanding and using the QA/QC system". Kjeller (NILU F 16/98).
- Marsteen, L. and Lund, U.(1998) DANIDA. Environmental Information and Monitoring Programme (EIMP). Air quality monitoring component. Workshop 15-17 March 1999: Introduction to station audits. Kjeller (NILU F 8/99).
- Nassar, M. and Sivertsen, B. (1998) Air quality in Egypt, based upon EIMP air pollution monitoring data. January-March 1998, Summary Report. (EEAA/EIMP report).
- Røyset, O. and Sivertsen, B. (1998) DANIDA. Environmental Information and Monitoring Programme (EIMP). Air quality monitoring component. Mission 10 report. Kjeller (NILU OR 78/98).
- Røyset, O. and Sivertsen, B. (1999) DANIDA. Environmental Information and Monitoring Programme (EIMP). Air quality monitoring component. Mission 11 report. Kjeller (NILU OR 38/99).

NILU OR 7/2001 **EÍMP** 

- Sivertsen, B. (1996) Air quality monitoring and information system for Egypt. Presented at PRTR Workshop, Alexandria, 20-22 May 1996. Kjeller (NILU F 15/96).
- Sivertsen, B. (1996) DANIDA. Air quality monitoring programme. Mission 2 report. Kjeller (NILU OR 39/96).
- Sivertsen, B. (1996) Environmental Information and Monitoring Programme (EIMP) for the Arab Republic of Egypt. First visit, February 1996. Kjeller (NILU RR 3/96).
- Sivertsen, B. (1996) DANIDA. Air quality monitoring programme. Mission 3 report. Kjeller (NILU OR 62/96).
- Sivertsen, B. (1997) Air quality monitoring systems and application. Prepared for the training seminar, EIMP. Kjeller (NILU TR 11/97).
- Sivertsen, B. (1997) DANIDA. Air quality monitoring programme. Mission 4 report. Kjeller (NILU OR 4/97).
- Sivertsen, B. (1997) DANIDA. Air quality monitoring programme. Mission 5 report. Kjeller (NILU OR 44/97).
- Sivertsen, B. and Marsteen, L. (1997) DANIDA. Environmental Information and Monitoring Programme (EIMP). Air quality monitoring component. Mission 8 report. Kjeller (NILU OR 29/98).
- Sivertsen, B. and Marsteen, L. (1998) DANIDA. Air quality monitoring programme. Mission 7 report. (+Addendum). Kjeller (NILU OR 1/98).
- Sivertsen, B. (1998) DANIDA. Air quality monitoring programme. Annual summary report 1997. Kjeller (NILU OR 2/98).
- Sivertsen, B. (1999) DANIDA. Air Pollution in Egypt. Status after the first year of EEAA/EIMP measurements. Kjeller (NILU OR 33/99).
- Sivertsen, B., Marsteen, L. and Dreiem, R. (1999) DANIDA. Environmental Information and Monitoring Programme (EIMP). Air quality monitoring component. Mission 12 report. Kjeller (NILU OR 41/99).
- Sivertsen, B. (1999) On-line air quality monitoring systems used in optimal abatement strategy planning. Presented at the International Conference on Environmental Management, Health and Sustainable Development, Alexandria, Egypt, 22-25 March 1999. Kjeller (NILU F 7/99).
- Sivertsen, B. and Dreiem, R. (1999) DANIDA. Environmental Information and Monitoring Programme (EIMP). Air quality monitoring component. Mission 9 report. Kjeller (NILU OR 20/99).
- Sivertsen, B. (2000) Understanding air quality measurements. Kjeller (NILU TR 4/2000).

- Sivertsen, B., Hermansen, O., Marsteen, L., and Dreiem, R. (2000) DANIDA. Environmental Information and Monitoring Programme (EIMP). Air quality monitoring component. Mission 15 report. Kjeller (NILU OR 4/2000).
- Marsteen, L (2000) DANIDA. The operational level documentation, Part II, Laboratory operations. Kjeller (NILU OR 47/2000).
- Sivertsen, B. and Dreiem, R. (2000) DANIDA. Environmental Information and Monitoring Programme (EIMP). Air quality monitoring component. Mission 18 report. Kjeller (NILU OR 38/2000).

# Appendix A

# Institutional support

- A.1 People we met and colleagues
- A.2 Memo Comments at departure, Mission 19, 28 October 2000

**A.1** 

EIMP

## People we met and colleagues (Spring 1999)

EIMP office,3 EEAA Building, 30 Helwan Str.Maadi, Cairo (behind Sofitel hotel),

Tel. 202 525 6442, Fax: 202 525 6467, E-mail: eimp@intouch.com

Staff: Mohammed Fathi,(tel: 0122141759), Joergen Simonsen (PM) Dina, Lydia, Hassan, Mahmoud, Emad, Ahmed AlSeoud (EEAA. tel: 0123102068, 5721289)

Air: B Sivertsen (Task Manager), tel. 351 1615, Dreiem, L Marsten, Haytham Ahmed (p. 320 2078)

CEHM / Cairo Univ, tel 571 9688, Fax; 571 9687: Dr Sharkawi, Dr. Yehia Abd El Hady Dr Tarek El Arabi (Project Manager) mob: 0123484050, Dr. Hesham ElArabi (QA)

Staff:Ashraf Saleh (data retrieval), Essam Abdel Hallin (data retrieval), Mahir Sayed Hafez (Tabbin st.), Ahmed Sayd (Qualaly, Gemhoroya), Yassin Fathi (Giza CU, Fumm al Kahlig), Kamela (Mon.lab., Shoubra), Ahmed Sulamen (Chem lab head), Ameni Taher (Chem. Anal.).

IGSR Alex Univ, tel:03422 7688, lab: 03 422 5007, Proj. tel: 424 1485,

Fax 203 421 5792

Dr M El-Raey tel: 0123109051 (elraey@cns.sisnet.net), Dr. El Sayed Shallaby, Ashraf A Zahran, Shawkat K. Guirguis (QA) (aplab@igsrnet.net), Mohamed Mamdoua, Mohamed Rashad, Sekri,

Data Management: Jacob Andersen, Mohammed Zaki, Ayman El Maazawy, Dean

Procurement: Anwar Ahmed

Coastal Water: Arne Jensen, Erling, Ole

Reference Lab: Ulla Lund, (Street 13 Maadi) tel: 012 312 0951, Mai EzzEldin Ahmed (counterpart), Fleming Boysen, Kirsten, Suzanne, Jill, Vibecke.

EEAA, Dr. Ibrahim Abdel Gelil (Chairman)

Dr Ahmed Gamal

Mr Ahmed Abou ElSeoud (EIMP PM)

Dr. Mohamed el Zarka (EIMP counterpart)

Dr. Abdil Latif Hafez (Air Quality respons.), , (Env. researcher).

Mrs Hoda Hanaffi (head of GIS),

SharmElSheik, EEAA Nat. Park Office, Dr. Omar Hassan,

Wael Roger Karkour (passive sampl.)

NIOF: Dr.El Betagy

Sofitel Hotel: Maadi, Tel: 526 06011, Fax: 202 526 1133

Ambassader:

Norge: Al Gazira al Wusta str.

Amassadør: Mette Ravn, 2.sekr. Siw Boetker, tel.340 3340, fax: 342 0709

Danmark: 12 Hassan Sabri, Zamalek, John Carstensen 378 2040

COWI: 00 45 45 97 22 11

USAID - CAIP: Jim Howes, Monir Labib, Jennifer Baker (Training), Kirk Stopenhagen CTS: Amr ElSoueini, tel: 378 2908, Fax: 350 4977, *Mobile: 012 216 6670*, Ali Hamed EMC(Env. Monitoring Company inc.): Bill Hayes, Steve Gersh (Vice President),

Fax:805 544 1824, (sgersh@emcslo.com)

Mohammed Nasar (AQ), tel 351 5174, Canal Street 3, Maadi

Giza Pyramids: Dr. Hawas, Ahmed El Hagar Sakkara: Mohammed Hagras, Hamdi Amin

Delta Steel Company: Engineer Yussry Ibrahim (Project Director)

Leif Marsteen /Rolf Dreiem: 10 street 86, apt. 10, Maadi, Cairo, tel 351 3226,

Magde 351 1359, Maadi contact: Espen Alstad

**A.2** 

## EIMP

Environmental Information and Monitoring Programme EEAA - Danida - COWI 30 Misr-Helwan Str. Maadi, Cairo, Egypt Tel: 202 525 6442, Fax: 202 525 6467

# Memo

To: JFS, AAE, MF From: Bjarne Sivertsen Date: 28 October 2000

#### Comments at departure, Mission 19, 28 October 2000

The EIMP air pollution monitoring programme has been a long process of repeated training of several counterparts and continuous on-the job training at all levels. To keep the programme running it will be important that the people that have received this training will stay with the future EEAA air quality monitoring programme.

From the meetings I had with the monitoring institutions this month, it has become clearer to me than ever that the backbone of obtaining good quality air pollution data is linked to sustainability. As stated in my memo on "A sustainable air quality measurement programme for Cairo", the main challenges are to ensure that the experts will stay and that fast and flexible procedures are established for obtaining equipment and resources necessary to operate the measurements.

Several tasks will have to be followed up in the future:

- 1. Orders have to be placed from CEHM and effectuated by EEAA for consumables and spare parts such as: Pumps for high volume samplers, various consumables from NILU Products, Spareparts from CTS etc.
- 2. The updated list of consumables and spareparts available at the monirtoring institutions has to be updated and presented to EIMP/EEAA as soon as possible.
- 3. Filter holders for Airmetrics samplers have to distributed as soon as possible. (IGSR is waiting for extra supply to adequately undertake measurements every week).
- 4. A new list (request for quotation) of equipment needed for the sampling programme has been sent from CEHM to NILU Products on 24 OCT by mail. A copy will be given to Haytham who will follow up the ordering.
- 5. Salaries for the field operators at IGSR have to be provided before these people are leaving the programme.
- 6. The equipment remaining for performing **VOC** measurements and analyses, as well as training and installation is still lacking a few parts. Haytham has to follow up the matter, and give information to NILU as soon as everything is available.

NILU OR 7/2001

- 7. The "catalogue" of sites including **complete site reports** has to be finalised. The report will include UTM references, maps and photos. (HAA).
- 8. Results from analyses performed at CEHM, of passive samplers from the passive sampling programme as of October 2000, has to be forwarded to NILU. (Heba/Haytham)
- 9. The layout for an **annual report from EEAA** was prepared and discussed with Heba for the 1999 report. Further refining of this report was scheduled for this Mission, but time did not allow this work. We will have to return to these tasks. I have brought the last year report back to NILU for evaluation. (Heba)
- 10. Analyses of sequential sampling data and AIRmetrics analyses at CEHM laboratories should be followed up. Filters are taken to NILU for control. Ove Hermannsen will also be instructed to check the routines, when ever he will arrive in Cairo.
- 11. Check the quality of **lead analyses** from CEHM. Obtain the proficiency test report and evaluate the quality of the data reported as part of the EIMP programme. Also check that the list of new selected filters for analyses are followed up. (Heba/Haytham)
- 12. Data for ammonium collected with the **NH3 instrument at Air Defence institute** at AbuQuir (Alex) should be reported by IGSR. IGSR experts should also have access to using the instruments during passive sampling campaigns.
- 13. The **database** programme still has to be **fully tested** at EEAA/EIMP. Check wind roses and Breuer diagrams. (Heba).
- 14. To follow-up the development including data quality, passive sampling analyses and evaluations, mission reporting and annual reporting the Team Leader will need to have access for the use of **more hours at "home office**" at NILU.
- 15. Additional training and expatriate input to the EEAA personnel will be needed in the near future.
- 16. Audits from instrument and monitoring experts to the stations should be considered, in addition to detailed training for maintenance and repair people at CEHM. One operator should participate in this training from IGSR?

Four experts have been appointed by CEHM to undertake repair and maintenance. The names of persons responsible for repair and maintenance are:

- 1- Yassin Fathy
- 2- Mohamed Farouk
- 3- Maher Hafez
- 4- Bassem (will be hired during November)


The  $PM_{10}$  monitor repaired for Assyut will be held back at CEHM as backup for  $PM_{10}$  monitors in Cairo until the new PM10 monitors are released from CTS at the end of November?

The priority for these monitors will be to replace monitors that does not work properly. PM<sub>10</sub> instruments that are operating should NOT be moved to other sites.

# Appendix B

# Design

- **B.3** Map EIMP Monitoring Stations
- B.3.1 The Monitoring and Sampling Sites Operated under EIMP Network



B.3.1

# The Monitoring and Sampling Sites Operated under EIMP Network

	Station Name	Area Type	Parameters														Starting Date	
			Moi	Monitors Samplers														
			SO <sub>2</sub>	NO <sub>x</sub>	PM <sub>10</sub>	O <sub>3</sub>	СО	Met	SO <sub>2</sub>	BS	NO,	PM <sub>10</sub>	VOC	TSP	DF	PS		
1	EI-Kolaly	Urban Center	1	1	1*			(10)						1*			24-May-98	
2	El-Gomhoryia	Street Canyon	1	1			I					1					25-Dec-97	
3	Abbassyia	Urb. /Res.	1		1	1		1	İ							1	22-May-99	
4	Nasr City	Residential							1	1	1	1					08-Oct-98	
5	El-Maadi	Residential	1	1								1++					10-Dec-98	
6	Tabbin	Industrial	1	1	1		1	1						1			27-Oct-97	
7	Tabbin South	Industrial							1	1				1++	1		19-Oct-98	
8	Fum El-Khalig	Road side/Urb.	1	1	1		1										07-Nov-98	
9	Abu Zabel	Ind./Res.										1			1	1	16-Nov-98	
10	Shoubra El K	Industrial	1					1-			1""	1		1			01-May-98	
11	Cairo University	Residential	1	1		1+		1									18-Jul-98	
12	Giza Pyramides	Monumental														2	1-Jul-2000	
13	6 October	Res./Ind.							1	1	1	1					12-Jan-99	
14	10 Ramadan	Residential							1	1		ୀ			1		15-Dec-98	
15	Suez	Urban	1	1					i					1	1		03-Feb-99	
16	Port Said	Residential										1				2	10-May-99	
17	Ismailia	Urb./Res.										1				2	04-Feb-99	
18	El Fayum	Urban							i			I	-		1	2	03-Feb-99	
19	El-Minya	Res./Ind.					_			$\vdash$		1			1	2	09-Jul-99	
20	Assyut1	Res./Urb.													1	2	08-Jul-99	
21	Assyut2	Res./Urb.																
22	Nag Hammadi	Ind./Res.										1			1	2	07-Jul-99	
23	Luxor	Urb./Res.							1	1					1		08-Jun-99	
24	Edfu	Ind./Res.										1			1	2	06-Jul-99	
25	KomOmbo	Industrial							1	1		1			1		09-Jul-99	
26	Aswan	Urb./Res.	1			1		122							1	1	23-Jun-99	
27	Ras Mohamed	Background				1	1					1			1	2	13-Mar-99	
28	Abu keir	Industrial									1	1				2	22-M-20	
42	El Shouhada	Traffic	1	1			_					1					22 111 20	
29	El-Max	Industrial							1	1	1	1			1		15-Nov-98	
30	IGSR		1	1	1		1	1									15-Nov-98	
31	El Asafra								1	1		1			1	1	15-Nov-98	
32	Gheat El-Inab								1	1	1	1			1	1	15-Nov-98	
33	IGSR. Regional					1		1									15-Nov-98	
41	El -Nahda											1			1		20-Feb- 2000	
34	Damanhur											1				2	15-Feb-99	
35	Kafr El-Zayat		1	1	1							1			1		10.100//	
36	Tanta								1	1		1				1	15-Jun-99	
37	El-Mahalla		1		1												17-Jun-99	
38	El Mansura		1	1				1									15-Apr-99	
39 40	Damiatta Kafr El Dawar								1	1		1		_	1	1	15-May-99 15-Mar-99	

Appendix C

**Procurement** 

**C.1 Procurement** 

**C.1** 

## EIMP

Environmental Information and Monitoring Programme EEAA - Danida - COWI 30 Misr-Helwan Str. Maadi, Cairo, Egypt Tel: 202 525 6442, Fax: 202 525 6467

#### **Procurement**

Between Mission 18 and Mission 19, several items were reported as part of the procurement process:

- 27 stabilisers have been delivered to CEHM to be installed in the Air network
- NH<sub>3</sub> detector has been delivered to IGSR
- Helmet for the motorbike has been handed over to IGSR
- Accessories for PM<sub>10</sub> Airmetrics samplers have been delivered to IGSR to start installing the sampler in El Shouhada station
- Flow Calibrator has been delivered to NIS to be used in the calibration of samplers.
- Charcoal and purafil have been delivered to CEHM to be used in the stations.
- Safety boxes for monitors are being prepared to be used in transportation.
- One set of rechargeable batteries have been delivered to IGSR
- 2 PM<sub>10</sub> Airmetrics units have been delivered to CEHM to be installed in Fayum and Abu Zabel.
- 1 PM<sub>10</sub> Airmetrics unit has been delivered to CEHM to be installed in Gomhoryia station
- Spare parts for NILU sequential samplers have been delivered to CEHM. 2 PM<sub>10</sub> monitors have been ordered during the month

New procedures during procurement of spare parts and consumables

The report "Status of the Monitoring Programme operated by IGSR" based on meetings in Alexandria 8-9 October 2000, was the background for the conclusions drawn from a meeting at EEAA on 11 October 2000. After discussions at EIMP it was decided that procedures for obtaining and installing spare parts and consumables has to be specified in writing.

#### Spareparts and Consumables

- 1. CEHM has to assure that consumables, such as charcoal, purafil, filters etc. are kept in stock at any time, and ahead of urgent needs.
- 2. Copies of orders from CEHM for supplying the stock have to be sent to EEAA.
- 3. Requests from IGSR to CEHM have to be documented and made traceable. Copies therefore have to be sent to EEAA.

- 4. Deliveries of consumables from CEHM to IGSR have to be effected no later than within two weeks after the request is received from IGSR.
- 5. Updated lists of consumables and spare parts in stock at CEHM should be presented to EEAA every month.

The measurement operations as well as maintenance, repair, spareparts and consumables will be followed up by an assigned expert at EEAA.

# Appendix D

# **Data management**

- D.3 Database development
- D.3.1 The first presentations of Breuer Diagrammes

**D.3** 

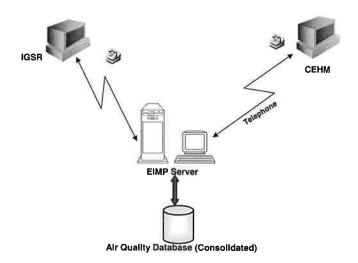
# **Database development**

# Indicated data flow



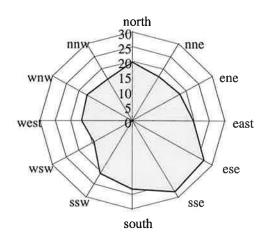
## **Topics**

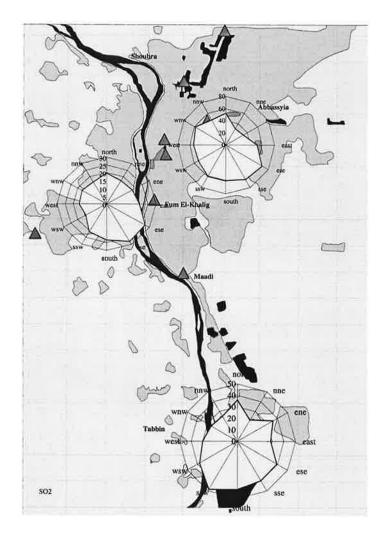
- Link to monitoring system
- Database development
- Data transfer
- Data "cleaning"
- Statistical programs
- Reporting of data
- Discussions



## D.3.1.

# The first presentations of Breuer Diagrammes






# Appendix E

# **Training**

**E.2.2 QA/QC Standard Operational Procedures** 

E.2.2

### **QA/QC Standard Operational Procedures**



This document is based on work done during several missions to Egypt in the period of June 1997 to May 2000 for the EIMP project. The EIMP project is funded by Danida and headed by COWI.

The document covers the following tasks referring to the work programme activities:

#### F: QA/QC

Develop and implement a complete QA/QC system for the operational level of the Air Quality component of the EIMP programme.

This documentation explains in detail how to perform and document all operations necessary to run, maintain and calibrate the instrumentation both in the laboratory and in the field. The procedures are supposed to be used by the operators in their daily work. This documentation shall not be stored far from the instrumentation.

The documentation is split into three manuals called:

- •The Operational Level Documentation Part I System Description
- •The Operational Level Documentation Part II Laboratory Operations
- •The Operational Level Documentation Part III Field Operations

To get a quick overview of the Operational Level Documentation you should start by reading the Introduction in Part I.

## **Standard Operations Procedures Manual**

#### **CONTENTS**

Introduction

Preparing the documentation for a new instrument or station

Performance acceptance criteria

System evaluation audit - Air quality station

Performance evaluation audit - Gas monitors

Performance evaluation audit - PM<sub>10</sub> monitors

Performance evaluation audit - High volume samplers

Calibrating a SO<sub>2</sub> reference standard gas cylinder

Calibrating a NO reference standard gas cylinder

Calibrating a CO reference standard gas cylinder

Calibrating a HC reference standard gas cylinder

Calibrating a SO<sub>2</sub> travelling or working standard gas cylinder

Calibrating a NO travelling or working standard gas cylinder

Calibrating a CO travelling or working standard gas cylinder

Calibrating a HC travelling or working standard gas cylinder

Calibrating a TEI model 145 PT Z/S check unit

Dynamic calibration of a TEI model 43C SO<sub>2</sub> monitor

Dynamic calibration of a TEI model 42C NO<sub>x</sub> monitor

Dynamic calibration of a TEI model 47C CO monitor

Dynamic calibration of a TE1 model 55C HC monitor

Dynamic calibration of a TEI model 49C O<sub>3</sub> monitor

Two point calibration of a TEI model 43C SO<sub>2</sub> monitor

Two point calibration of a TEI model 42C NO<sub>x</sub> monitor

Two point calibration of a TEI model 48C CO monitor

Two point calibration of a TEI model 55C HC monitor

Two point calibration of a TEI model 49C O<sub>3</sub> monitor

Flow calibration of a NILU model FK NO<sub>2</sub> sequential sampler

Flow calibration of a NILU model FK SO<sub>2</sub> sequential sampler

Field calibration of a TEI model 43C SO<sub>2</sub> monitor

Field calibration of a TEI model 42C NO<sub>x</sub> monitor

Field calibration of a TEI model 48C CO monitor

Field calibration of a TE1 model 55C HC monitor

Field calibration of a TEI model 650PM10 PM<sub>10</sub> monitor

Field calibration of a TEI model 610 high volume TSP sampler

Field calibration of a TEI model 600 high volume PM<sub>10</sub> sampler

Routine maintenance on a TEI model 43C SO<sub>2</sub> monitor

Routine maintenance on a TEI model 42C NO<sub>x</sub> monitor

Routine maintenance on a TEI model 48C CO monitor

Routine maintenance on a TEI model 55C HC monitor

Routine maintenance on a TEI model 49C O<sub>3</sub> monitor

Routine maintenance on a TEI model 650 PM<sub>10</sub> monitor

Routine maintenance on a TEI model 145 PT Z/S check unit

Routine maintenance on a TEI model 610 high volume TSP sampler

Routine maintenance on a TEI model 600 high volume PM<sub>10</sub> sampler

Routine maintenance on a NILU model FK SO<sub>2</sub> sampler

Routine maintenance on a NILU model FK NO<sub>2</sub> sampler Routine maintenance on a NILU model SF1 Dustfall sampler Routine maintenance on an IVL model Passive sampler Installing a reference standard gas cylinder Installing a Travelling or working standard gas cylinder Installing an EMC Station Manager data logger hardware Installing an EMC Station Manager data logger software

# Appendix F

# QA/QC

- F.4.1 Memo Requirements for quality of laboratory measurements in the EIMP monitoring programme
- F.4.1 Evaluation of CEHM in P.T 12: Pb on Filter: June 2000

F.4.1

## EIMP

Environmental Information and Monitoring Programme EEAA - Danida - COWI 30 Misr-Helwan Str. Maadi, Cairo, Egypt Tel: 202 525 6442, Fax: 202 525 6467

E-mail: eimp@intouch.com

Memo REFERENCE LABORATORY

Title Requirements for quality of laboratory measurements in the

EIMP monitoring programme

Version 001

Date 21 Nov. 2000

To Reference laboratories, monitoring institutions, counterparts,

task managers

Copy AAE, JFS, MF

From UOL

The tables below give the requirement for data quality, which all institutions working under EIMP contracts must at least be able to achieve. The requirements are valid until 30 June 2002. The requirements will be re-evaluated at this date. In particular preliminary requirements will be changed to a higher quality.

The tables also give a concentration range within which the concentrations in the monitoring programme will fall in most cases. The required data quality must be achievable for all concentrations in this range.

Air, filters from high-volume or sequential and passive samplers			
Parameter	Maximum uncertainty*	Minimum required range	
Pb	± 10% of value or ± 1 μg/filter	1 – 30 μg/filter	
	$\pm 10\%$ of value or $\pm 0.2 \mu\text{g/m}^3$	$0.5 - 5 \mu \text{g/m}^3$	
SO <sub>2</sub>	$\pm 10\%$ of value or $\pm 2 \mu g/\text{filter}$	2 – 200 μg/filter	
	$\pm 10\%$ of value or $\pm 3 \mu g/m^3$	$4 - 300  \mu \text{g/m}^3$	
NO <sub>2</sub>	$\pm 10\%$ of value or $\pm 3 \mu g/\text{filter}$	10 – 200 μg/filter	
	$\pm 10\%$ of value or $\pm 3 \mu g/m^3$	$20 - 200 \mu\text{g/m}^3$	

The maximum uncertainty is the uncertainty that can be tolerated in all measured values in the monitoring programme. The uncertainty shall be understood as a 95% confidence interval for the measured value.

When evaluating proficiency test results the maximum uncertainty is interpreted as the range around the assigned value, which covers all acceptable results. Laboratories must take measures to avoid recurrence for any result outside this range.

## F.4.1.

## Evaluation of CEHM in P.T 12: Pb on Filter: - June 2000,

Prepared by EIMP Reference Laboratory Counterpart, CH. Mai E. Ahmed

The requirements for the quality of results for P.T. 12 in Synthetic Samples of Pb filters according to range of standard deviation of assigned value: -		
Parameter	Max. Deviation from the assigned valve	
Pb	+, - 10% assign value or +, - 0.2 $\mu$ g/m <sup>3</sup> = +,- 1.44 $\mu$ g/ Filter	

Parameter	Pb μg/ Filter	
Sample Type	Accepted deviation limits	Participant result
Sample A	6.5 – 3.5	8.78
Sample B	11 - 9	13.97
Sample C	22 - 18	19.15
Sample D	27.5 – 22.5	23.95
Sample E	33 - 27	29.36

Bold: Participant results outside the acceptable range

Batch No.		Results	Recovery ( Accuracy)
<u>A</u>	Average X	8.78	175 .6 % - Unaccepted
<u>B</u>	Average X	13.97	139 .7 % - Unaccepted
<u>C</u>	Average X	19.15	95.75 %
<u>D</u>	Average X	23.95	95.8 %
E	Average X	29.36	97.8 %

Pb Lowest recovery	175.6 %	
Pb Highest recovery	97.8 %	

# This Proficiency test was covered the concentration range from 0.69 - 4.2 $\mu g/m^3$

The accuracy for the samples in the low concentrations are not satisfy that the recovery ranged from 175.6-139.7 % that means there are systematic error may from many reasons as biased calibration or biased blank.

# Appendix G

# **G** Monitoring

G.3.1	Visit to Kafr Zayat and ElMahalla - Memo
	October 2000
G.4.1	Input to: Maintenance and repair
G.4.1	Air Pollution Monitoring, May 2000
G.4.1	Air Pollution Monitoring, June 2000
G.4.1	Air Pollution Monitoring, July 2000
G.4.1	Air Pollution Monitoring, August 2000
G.4.1	Air Pollution Monitoring, Sep 2000
G.4.1 b)	<b>Status of the Monitoring Programme operated</b>
	by IGSR - Meeting 8-9 October 2000
G.4.1 c)	Air Quality Network Operations - Memo 11
	October 2000
G.4.2 a)	Monitoring Operations, problems to be solved
	- Memo 14 October 2000
G.4.2 b)	Repair Report Based on Information from
	CEHM (1 May - 31 May)
G.4.4.1	Operational problems
G.6.1	Sampling Programme
	Filters to be selected for lead analyses
G.6.2	Checking preparations for Ove's mission -
	memo 28 Sep. from Haytham Ahmed
G.6.3.a	EIMP Passive sampling programme Oct 1999
G.6.3.b	Passive sampling programme Cairo Oct 2000
G.6.3.c	Passive Samplers of EIMP for NO <sub>2</sub> and SO <sub>2</sub> -
	Correspondance CAIP and EIMP

G.3.1

## **EIMP**

Environmental Information and Monitoring Programme EEAA - Danida - COWI 30 Misr-Helwan Str. Maadi, Cairo, Egypt Tel: 202 525 6442, Fax: 202 525 6467

## Memo

To: IGSR

Copy, to: Jorgen Simonsen (JFS), Mohamed Fathy (MF), Ahmed AbElScoud,

Haytham, Ahmed (HAA), Heba Fathy (HF)

From Bjarne Sivertsen Date: 16 October 2000

## Visit to Kafr Zayat and El Mahalla

Site visits were paid to Kafr Zayat and to ElMahalla to evaluate the representativity of the sites and to identify possible new locations.

## Kafr Zayat (Site Location: E: 30 deg 49,15 min; N 30 deg 49,35 min)

The site is located at the roof of a school about 12 m above the surface. The site is representative for the general air pollution over the city centre of Kafr Zayat. The main part of the brick factories emitting particles, black soot and  $SO_2$  are located west and west-south-west of the site. The prevailing wind directions are from north-west. Still we have seen occasions with very high impact of  $PM_{10}$  and  $SO_2$  at the site, due to emissions from the industries.

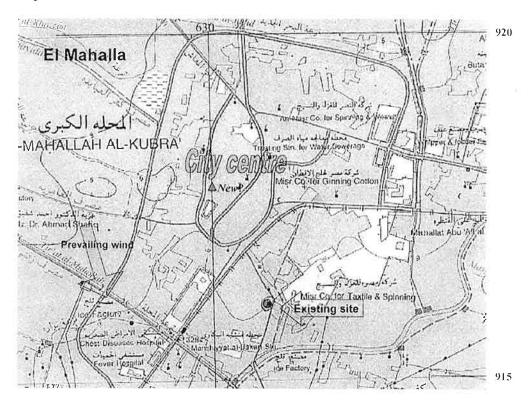
The Kafr Zayat site will be kept at this location as it represents both the general impact in the city as well as catch the impact from industries when the wind is blowing from the industrial areas.

We also identified another site for passive sampling and for a possible future sequential sampler for SO<sub>2</sub> and Black Smoke. This site is located at the Religious Institute for Girls in the village of Kafr An-Nasriyyah. (Location: 30 deg 49,4 min East, 30 deg 47,9 deg N).

#### E1 Mahallah (Site Location: E:31deg 10,0 min; N 30 deg 57,3 min)

The existing monitoring site in ElMahallah is located between the textile factories and one of the major residential areas of Maliallah. It is located south-west of the industrial emissions, while the prevailing wind is from north and north-west. (see map).

We tried to find a new location further east, but the roads turn southwards, and the present site would be more representative for both urban impact and industrial impact.



The El Mahalla Air Qualify monitoring site

Another option would be to leave out the industrial impact and move the site into the urban city centre, where the traffic is higher, the streets more well organised and the main business and offices are located. One possibility for such a new location could be near the Library or the Government building.

We propose that passive sampling will have to be undertaken on a weekly basis for a short period at this site (at the Library balcony). The results from the passive sampling programme will be compared with monitoring data from the existing station, and a final decision concerning moving the station will be based upon these results. Another future option could be to add a simple sequential sampler at the Library.

## Input to:

## Maintenance and repair

After reporting a reduction in SO2 concentrations in some of the monitors, Rolf and Laif were requested to comment on this matter.

Leif had seen sand in the intake tubes and in the filterholder. IGSR was requested by Rolf to try the procedures presented below:

Original Message From: RolfDreiem [SMTP:rolf.dreiem@nilu.no] Sent: 6. oktober 2000 14:36

To: 'yfathy@usa.net' Cc: 'Im@nilu.no' Subject: RE: Presample Teflon Filter

Hello Yasin.

It was nice to hear from you. I hope the network in Egypt is running well without to many problems. You say you are using Teflon filter 0.5 um pore size. If you look on page 9-10 in SO<sub>2</sub> Instruction Manual it says 5-10 um pore size.

At NILU we are using 5 um Teflon filter. Many things can happen if the pore size is too small.

- Not all air is going through the filter.
- Air coming from other places does not have the same SO2 concentration.
- Airflow is going down.

You can try the following steps:

- 1. Control airflow on monitor. Do it with and without filter.
- 2. Measure airflow without filter (on inlet tube).
- 3. Measure airflow with filter (on inlet tube).
- 4. Ensure that the filter really is Teflon. Other filters (paper) absorbs SO<sub>2</sub>.

This should give answers to your problem I hope. Regards Rolf

Original Message From: yfathy@usa.net [SMTP:yfathy@usa.net] Sent: 4. oktober 2000

15:20 To: lm@nilu.no Cc: RD@nilu.no

Subject: Pre sample Teflon Filter Hello Dear Mr. Leif Marsteen

How are You, First, I would like to Thank you Very much For the S.O.p for PM<sub>10</sub> You send it to me, I would like to about the Teflon Filters 0.5 Um Type LS which we are using before sample intake in the Gas monitors because the new batch filter seams to be reducing the SO<sub>2</sub> Readings too Much (eg. in AL-GOMHORYA ST., the reading without the filter about 45 ppb and with the filter about 6 ppb). I understand that it reduce it by small amount that is why we are using it in both Zero and Span also, but by this value it seams that there something Wrong, may the Type, I don't know, please give me an Advise. Yours Sincerely Yasin.

# **EIMP**

## Air Pollution Monitoring, May 2000

#### **Procurement**

- 27 stabilisers have been delivered to CEHM to be installed in the Air network
- NH<sub>3</sub> detector has been delivered to IGSR
- Helmet for the motorbike has been handed over to IGSR
- Accessories for PM<sub>10</sub> Airmetrics samplers have been delivered to IGSR to start installing the sampler in El Shouhada station.

#### **Data Management**

Generally the data management undertaken by the Monitoring Laboratories is in good routine and according to arrangements with EIMP.

### Reporting

- Daily Reports on the air quality in Greater Cairo area during May were prepared.
- Monthly report on the Air Quality of Egypt during April has been prepared.
- Draft Annual Reports have been submitted by CEHM and IGSR.

#### **Monitoring**

Abbassyia, Nasr City, Maadi, Tabbin south, Fum El Khalig Abu Zabel, Giza, 6 October, 10 Ramadan, Port Said, Ismailia, El Fayum, El Minya, Assyut2, Nag Hammadi, Luxor, Edfu, KomOmbo, Aswan, RasMohammed, El Max, IGSR, Alasafra, Gheat El Inab, Alexandria regional, Damanhur, Tanta, Kqfr Dawar & Damietta were working properly.

#### Kolaly

Problems have been observed in  $PM_{10}$  monitor and repaired and now working properly. The new A/C split unit has been repaired and now working properly.

#### EI Gemhoryia

 $PM_{10}$  monitor belongs to Tabbin station has been repaired and installed in the station and now working properly.

#### **Tabbin**

The renovation of the station has been finished during May. A new split unit has been installed in the station to work parallel with the old one. Minor problems for  $PM_{10}$  monitor has been observed and repaired.

#### Shoubra

All the equipment of the station was re-installed and working properly (except  $NO_2$  sampler). A new stabiliser was installed in the station.

#### Suez

Problems in the telephone line appeared and solved and now working properly.

#### Assyut 1

The stabilisers needed for the working of the station have been handed over to CEHM to be installed in the station.

#### Abu Keir

 $NH_3$  detector has been delivered to IGSR to be handed over.

#### El Shouhada square

The station was installed during May and working properly.

### Kafr El Zayat

The SO<sub>2</sub> monitor has been repaired and will be installed in the station. Filter Reel assembly has been delivered to IGSR to be installed in the station.

#### Mahalla

The  $SO_2$  monitor has been repaired and will be installed in the station.  $PM_{10}$  monitor is still in repair.

# **EIMP**

## Air Pollution Monitoring, June 2000

#### **Procurement**

- Flow Calibrator has been delivered to NIS to be used in the calibration of samplers.
- Charcoal and purafil have been delivered to CEHM to be used in the stations.
- Safety boxes for monitors are being prepared to be used in transportation.
- One set of rechargeable batteries have been delivered to IGSR

#### **Data Management**

Generally the data management undertaken by the Monitoring Laboratories is in good routine and according to arrangements with EIMP.

#### Reporting

- Daily Reports on the air quality in Greater Cairo area during June were prepared.
- Monthly report on the Air Quality of Egypt during May has been prepared
- Draft report for the 1st quarter 2000 has been prepared on the Air Quality in Alex. and Delta by IGSR
- Final annual report has been submitted by IGSR for the year 1999.

#### **Monitoring**

Kolaly, Nasr City, Maadi, Tabbin south, Abu Zabel, Giza, 6 October, Port Said, Ismailia, E1 Fayum, E1 'Minya, Assyut2, Nag Hammadi, Luxor, Edfu, KomOmbo, Aswan, RasMohammed, E1 Max, Alasafra, Abu Keir, Gheat E1 Inab, Alexandria regional, Damanhur, Tanta & Kafr Dawar were working properly.

#### E1 Gemhoryia

 $PM_{10}$  monitor returned to CTS for checking and repaired during the month. 102S calibrator of CO transferred to CEHM for repair. High temperature observed inside the room of the station, the A/C company was informed for repair.

#### **Abbassyia**

Automatic daily calibration not performed. CEHM is taking actions for repair

#### Tabbin

Telephone line is not working in the station.

#### **Fum Al-Khalig**

The A/C unit need to be repaired. The A/C company was informed for repair

#### **Shoubra**

NO<sub>2</sub> sampler still in repair. Problems with the Met. tower have been observed.

#### 10 Ramadan

The station has been renovated during the month.

#### Suez

Problems with the 145 calibrator have been observed.

#### Assyut1

Problems with the telephone line have been observed.  $NO_x$  monitor is at CEHM for repair.

#### EI Shouhada square

The  $PM_{10}$  Airmetrics sampler has been installed in the station. Polling of data is working properly.  $NO_2$  monitor has been sent to CEHM for repair.

#### EI Max

A flow rate value of -45 % was recorded for NO<sub>2</sub> device, this value is reported in the calibration certificate and will be checked.

#### **IGSR**

The  $NO_x$  monitor has been transferred to CEHM for repair. Telephone still not working in the station. All the other equipment is working properly.

#### Kafr El Zayat

The SO<sub>2</sub> monitor has been repaired and will be installed in the station. Filter Reel assembly has been delivered to IGSR to be installed in the station

#### Mahalla

The SO<sub>2</sub> monitor has been repaired and will be installed in the station. PM<sub>10</sub> has been repaired and waiting for filter reel assembly.

#### EI Mansura

NRAD readings are suffering from a software problem. A power failure occurred in the station from 8 to 12 June 2000.

#### **Domyat**

A flow rate value of -18 % was recorded for SO<sub>2</sub> sampler, this value is reported in the calibration certificate.

#### **Database**

3 main problems were reported from the monitoring institutions:

- Very Slow
- Time out error if you take more than 30 days
- Reference data should be corrected.

# **EIMP**

## Air Pollution Monitoring, July 2000

#### **Procurement**

 2 PM<sub>10</sub> Airmetrics units have been delivered to CEHM to be installed in Fayum and Abu Zabel.

#### **Data Management**

Generally the data management undertaken by the Monitoring Laboratories is in good routine and according to arrangements with EIMP.

#### Reporting

- Daily Reports on the air quality in Greater Cairo area during July were prepared.
- Final report for the 1<sup>st</sup> quarter 2000 has been prepared on the Air Quality in Alex. and Delta by IGSR.
- Final annual report has been submitted by CEHM for the year 1999.

#### **Monitoring**

Nasr City, Maadi, Tabbin south, Abu Zabel, Giza, 6 October, Port Said, Ismailia, El Minya, Assyut2, Nag Hammadi, Luxor, Edfu, KomOmbo, Aswan, RasMohammed, El Max, Alasafra, Abu Keir, Gheat El Inab, Alexandria regional, Damanhur & Tanta were working properly.

#### **Kolaly**

Problems with the A/C units have been reported, CEHM is taking action for repair.

#### El Gemhoryia

A/C unit has been repaired during the month.  $PM_{10}$  monitor is working but the data is being investigated.

#### Abbassyia

SO<sub>2</sub> monitor has been sent to CEHM for repair. Automatic daily calibration has been repaired.

#### **Tabbin**

Telephone line is working in the station.

#### **Fum Al-Khalig**

One of the A/C units is not working. The A/C company was informed for repair.

#### Shoubra

The Met. tower has been repaired. Spare parts for NO<sub>2</sub> sequential sampler have been ordered.

#### Giza Pyramid

Passive sampling has been started in Giza and Sakkara.

#### Suez

145 calibrator has been repaired. SO<sub>2</sub> monitor will be transferred to CEHM for checking.

#### **El Fayum**

An Iron box for Airmetrics sampler has been installed in the station.

#### Assyutl

Telephone line still has problems. NO<sub>x</sub> monitor is still at CEHM for repair.

#### El Shouhada square

NO<sub>x</sub> monitor gives strange values, this will be further investigated.

#### **IGSR**

Problems in the A/C unit have been observed and repaired during the month. The  $PM_{10}$  monitor is cutting its filter reel, it will be subjected to further investigation.

#### E1 Nahda (E1 Amraya)

Problem in the  $PM_{10}$  Hi. Vol. sampler has been observed, the sampler has been sent to CEHM for repair.

#### Kafr El Zayat

NO<sub>x</sub> monitor has been sent to CEHM for repair. The station was renovated during the month.

#### Mahalla

PM<sub>10</sub> monitor has been repaired and waiting for filter reel assembly.

#### El Mansura

Small problem in polling of data, this will be checked during the next visit.

#### **Domyat**

The station was renovated during July. The equipment are working properly.

#### Kafr Dawar

Power failure was observed by the operator during the weekly visit. The samplers are working properly.

# **EIMP**

## Air Pollution Monitoring, August 2000

#### **Procurement**

• PM<sub>10</sub> Airmetrics unit has been delivered to CEHM to be installed in Gomhoryia station.

#### **Data Management**

Generally the data management undertaken by the Monitoring Laboratories is in good routine and according to arrangements with EIMP.

#### Reporting

- Daily Reports on the air quality in Greater Cairo area during August were prepared.
- Draft report for the 2<sup>nd</sup> quarter 2000 has been prepared on the Air Quality in Alex and Delta by IGSR.
- Draft report for the 2<sup>nd</sup> quarter 2000 has been prepared on the Air Quality in Great Cairo and Upper Egypt.

#### **Monitoring**

Nasr City, Maadi, Tabbin south, Shoubra, Giza, 6 October, Port Said, Ismailia, EI Minya, Assyut2, Nag Hammadi, Luxor, Edfu, KomOmbo, Aswan, RasMohammed, EI Max, Alasafra, Abu Keir, Gheat El Inab, Alexandria regional & Tanta were working properly.

#### **Kolaly**

Problems in PM<sub>10</sub> monitor have been reported, CEHM is taking action for repair.

#### El Gemhoryia

 $PM_{10}$  monitor has been moved from the station to Abbassyia station.  $PM_{10}$  Airmetrics unit has been installed in the station to evaluate the previous readings taken from the monitor.

#### Abbassyia

The  $PM_{10}$  monitor of Gomhoryia station has been installed in the station.  $SO_2$  and Ozone monitors still in repair waiting for spare parts.

#### **Tabbin**

Problems in polling of data have been observed, CEHM is taking action for repair.

#### **Fum Al-Khalig**

NO<sub>x</sub> monitor has been repaired during the month. A new lock for the shelter has been installed.

#### Abu Zabel

An iron box installed in the station (for Airmetrics PM<sub>10</sub> sampler).

#### Giza Pyramid

Pasive sampling has been started in Giza and Sakkara.

#### Suez

SO<sub>2</sub> monitor is being inspected (in the station).

#### El Fayum

Telephone line has been fixed.  $NO_x$  monitor is still at CEHM for repair. Modem needs to be repaired.

#### E1Shouhada square

The station was inspected by CEHM and monitors have been sent to be calibrated.

#### **IGSR**

The station was inspected by CEHM and the monitors have been sent for CEHM to be calibrated.

#### El Nahda (El Amraya)

Problem in the PM10 Hi. Vol. sampler has been observed, the sampler still at CEHM for repair.

#### Kafr El Zayat

NO<sub>x</sub> monitor has been repaired and installed in the station.

#### Mahalla

 $PM_{10}$  monitor has been repaired and waiting for filter reel assembly. The station was inspected by IGSR team to evaluate the low readings recorded in the station.

#### El Mansura

NO<sub>x</sub> monitor has been sent for CEHM to be calibrated.

#### **Domyat**

The station was renovated during July. The equipment are working properly.

#### **Kafr Dawar**

Electricity is working properly. The samplers are working properly.

#### **Damanhur**

We have got approval for installing PM<sub>10</sub> Airmetrics sampler in the station.

# **EIMP**

## Air Pollution Monitoring, Sep 2000

#### **Procurement**

Spare parts for NILU sequential samplers have been delivered to CEHM.  $2\ PM_{10}$  monitors have been ordered during the month.

#### **Data Management**

Generally the data management undertaken by the Monitoring Laboratories is in good routine and according to arrangements with EIMP.

#### Reporting

Daily Reports on the air quality in Greater Cairo area during September were prepared.

Daily Reports on PM<sub>10</sub> in Greater Cairo area have been prepared for the early warning system.

Final report for the  $2^{nd}$  quarter 2000 has been prepared on the Air Quality in Great Cairo and Upper Egypt.

#### **Monitoring**

Gomhoryia, Nasr City, Maadi, Tabbin, Tabbin south, Fum Al-Khalig, Shoubra, Giza, Giza pyramides, 6 October, 10 of Ramadan, Port Said, Ismailia, El Fayum, El Minya, Assyut2, Nag Hammadi, Luxor, Edfu, KomOmbo, Aswan, RasMohammed, El Max, Alasafra, Abu Keir, Gheat El Inab, IGSR, Alexandria regional, Kafr El Zayat, Kafr Dawar & Tanta were working properly.

#### **Kolaly**

The  $PM_{10}$  monitor of Assyut station has been installed in the station.

#### Abbassyia

SO<sub>2</sub> has been repaired and installed in the station. Ozone monitors still in repair waiting for spare parts.

#### **Tabbin**

Polling of data has been repaired and working properly.

#### Abu Zabel

Airmetrics PM<sub>10</sub> sampler has been installed in the station.

#### Suez

SO<sub>2</sub> monitor is working properly after inspection.

### Assyut1

A new modem has been bought for the station.  $SO_2$  monitor has been delivered for monitor lab for the annual calibration.  $NO_x$  monitor is still at CEHM for repair.

### El Shouhada square

The data of the station have bad quality and being inspected by IGSR.

#### El Nahda (El Amraya)

The  $PM_{10}$  Hi. Vol. sampler has been repaired.

#### Mahalla

Filter reel has been installed in the  $PM_{10}$  monitor.

#### El Mansura

 $NO_x$  monitor has been calibrated. 145 calibrator has been closed for one week to inspect the reading of the station.

#### Damanhur

PM<sub>10</sub> Airmetrics sampler has been installed in the station.

G.4.1 b)

## **EIMP**

## Status of the Monitoring Programme operated by IGSR

#### From the meetings on 8-9 October 2000

Reported by Bjarne Sivertsen

#### **System Manager NOT functioning properly**

A major shortage in the monitoring programme operated by IGSR is the fact the corrections and zero line adjustments cannot be undertaken in the System Manager. Calibration results have thus not been taken into account in the data so far, which means that the database transferred to EEAA has never been correct. Performing corrections at the Excel sheets before presenting the data in reports (monthly, quarterly, annual) will lead to differences in the databases at the Monitoring institution and at EEAA.

These malfunctions in the System Manager was first reported in a memo to EEAA on 6 February 2000, and repeated several times, last time in a fax to EEAA dated 13 September 2000.

Apparently neither Mohamed Zaki nor any other system responsible persons have managed to solve this problem even after correspondence with Steve Gersch at EMC. It is of crucial importance to the data handling that these matters are being solved, and a schedule for this work will have to be agreed upon as soon as possible.

#### No polling of data from IGSR

Due to problems with a modem specification there is still no daily polling of data from the IGSR station and from the Regional background station at IGSR. This polling is an important part of the QA/QC system, and may introduce errors in the data.

The correct modems will have to be installed and tested as soon as possible!

#### 28 Ahu Quir

Sequential  $NO_2$  sampler operates adequately in new shelter. Passive samples of  $SO_2$  and  $NO_2$  are collected weekly. For  $NO_2$  samples are collected at the shelter and at 100 m SW of the shelter, for  $SO_2$  at the shelter.

NH<sub>3</sub> measurements performed by the Air Defence College. Data have not yet been available to IGSR or EIMP. These data will be reported in next Quarterly Report.

#### 29 E1 Max

Sequential samplers ( $SO_2$  and  $NO_2$ ) as well as  $PM_{10}$  and dust fall are all working properly. The data show relatively high  $NO_2$  and  $PM_{10}$  concentrations, surprisingly low  $SO_2$  concentrations.

#### 30 IGSR

There is no daily polling of data from this station due to missing response in the modem selected. We can thus not check the last weeks of data..

The SO<sub>2</sub> monitor is being operated without permeation tubes. These tubes worked only for two months before they were used up. New tubes have been requested.

The permeation tubes for the  $NO_x$  monitor worked properly for 1,5 years.

The data presented for August-September seem to be somewhat strange, and will have to be checked. The data (for some periods in August and September) also seem to contain a delay in zero air and span gases of up to 3 hours. In some strange way the calibration gases have influenced the concentration readings at some of the stations??

The operators asked whether it is necessary to perform the daily zero-span checks by permeation tubes. They would prefer to use the travelling standard gases only together with a zero check when purafil and charcoal will be made available.

The NO<sub>x</sub> monitor has been sent to NIS for calibration.

The  $PM_{10}$  monitor has shown a strange behaviour in August. Yassin changed the instrument constant (by mistake?). The constant is now changed back according to Rolf specifications. The monitor at IGSR was originally at Tabbin and the manuals have not been changed. This may have caused the confusion.

IGSR need one of the "calibration filters" to check levels.

The CO monitor zero line is changing faster than ever, and there are problems in calibrating and adjusting CO concentrations. The CO correlation wheel has expired and a new correlation wheel is needed. This was requested a long time ago. As long as the System Manager cannot correct data, this has lead to a large problem.

#### 33 Alexandria Regional/Background

Meteorological data were reported of good quality. The ozone data looks good and the variation and levels seem now to be relevant. The modem is not working, which means that data are imported to the system manager only once a month.

#### 31 El Azafra

The  $SO_2$  sequential sampler seems to work properly, even if the level is surprisingly low. The reasons for the very low  $SO_2$  concentrations will be investigated again.  $NO_2$  is measured by passive samplers.

PM<sub>10</sub> Airmetrics is working, but the instrument needs more filters to operate (totally at least three for each site). More filters are ordered and in custom?

#### 32 Gheat El Inab

The measurements look good. Same comments as for El Azafra.

#### 41 El Nadah

High volume PM<sub>10</sub> and dustfall is being operated here. No problems were reported.

#### 42 El Shouhada Square

The calibrator has been turned off due to lack of purafil and charcoal. Charcoal was ordered in June, but IGSR only received one fifth of what they needed. CEHM claimed there was not more available.

The SO<sub>2</sub> data shows strange trends and does not behave properly. Water has been detected in connection tubes between the air intake units and the monitor as well as at the bottom of charcoal cylinder? Everything has to be done to prevent condensation water to influence the intake air!

The  $SO_2$  as well as the  $NO_x$  monitor show some strange prolonged "zero-air" for about 3 hours after calibration. The  $SO_2$  monitor was sent for calibration in Cairo during the last week of August.  $PM_{10}$  Airmetrics is now being operated, but a third filter holder is needed.

#### 34 Damanhour

SO<sub>2</sub> and NO<sub>2</sub> passive samplers are being operated according to schedule. The PM<sub>10</sub> Airmetrics was installed in September and the first sample will be collected on 11 October 2000, when filter holders will be available.

#### 35 Kafr El Zayet

There is no calibrator at the site? - It is still at CEHM, for repair.

Zero-span is not performed routinely. The  $SO_2$  monitor zero line is off by about 70  $\mu g/m^3$ . The monitor was calibrated by the travelling standard and the span gas also showed a difference between monitor and calibration gas of about 75  $\mu g/m^3$ . No action has been taken (according to statement from Yassin).

The  $NO_2$  concentration for August seemed okay, but there is a zero line offset of about 8  $\mu$ g/m<sup>3</sup>.  $PM_{10}$  data looks okay, but there are strange negative values, which have been taken out of the August data set. These negative concentrations still occur.

#### 36 Tanta

The sequential samplers and the PM<sub>10</sub> Airmetrics seem to work adequately.

#### 37 E1 Mahalia

The  $SO_2$  monitor showed a zero offset of about 7  $\mu$ g/m³ and had also a strange behaviour in June, July and August.

The PM<sub>10</sub> monitor was re-started about one month ago. The problem with this monitor was again related to the constant. Yassin changed the constant in August, and the concentrations became very high. The instrument does not work properly and Yassin will be requested to look at it in the field again, before it eventually will be transferred to Cairo for repair. The instrument needs some spare parts?

The site location will have to be evaluated.

#### 38 El Mansoura

Electricity had been out for short periods. A stabiliser was installed several months ago. The calibrator was stopped for one week and the SO<sub>2</sub> concentrations dropped considerably. The calibrator is now working again, but the operators at IGSR requested to operate the monitor without calibrator if possible.

In August the SO<sub>2</sub> monitor showed peak values every night after 0200 (data removed from the database). After 28 August the data seemed to become correct, without anyone interferring with the data??

The  $NO_x$  monitor was sent to CEHM for repair on 22 September, because the cooler was too hot

#### 39 Domiatt

Seem to work properly.

#### 40 Kafr E1 Dawar

The instruments were installed and measurement started on 24 March 1999. The data look good.

G.4.1 c)

# EIMP

Environmental Information and Monitoring Programme EEAA - Danida - COWI 30 Misr-Helwan Str. Maadi, Cairo, Egypt Tel: 202 525 6442, Fax: 202 525 6467

#### Memo

To: Jorgen Simonsen (JFSS), Mohamed Fathy (MF), Ahmed AbElSeoud, Haytham, Ahmed (HAA), Heba Fathy (HF)

From Bjarne Sivertsen

Date: 11 October 2000

## **Air Quality Network Operations**

The report "Status of the Monitoring Programme operated by IGSR' based on meetings in Alexandria 8-9 October 2000, was the background for the conclusions drawn from a meeting at EEAA on 11 October 2000.

#### Spareparts and Consumables

- 6. CEHM has to assure that consumables, such as charcoal, purafil, filters etc. are kept in stock at any time, and ahead of urgent needs.
- 7. Copies of orders from CEHM for supplying the stock have to be sent to EEAA.
- 8. Requests from IGSR to CEHM have to be documented and made traceable. Copies therefore have to be sent to EEAA.
- 9. Deliveries of consumables from CEHM to IGSR have to be effected no later than within two weeks after the request is received from IGSR.
- 10. Updated lists of consumables and spare parts in stock at CEHM should be presented to EEAA every month.
- 11. The measurement operations as well as maintenance, repair, spareparts and consumables will be followed up by an assigned expert at EEAA.

#### Procedures for maintenance and repair

- 1. A memo has been prepared for procedures concerning maintenance of PM<sub>10</sub> monitors. The aim is to reduce the actions of moving these instruments too much. Maintenance should be performed at the site if necessary.
- 2. It is necessary to strengthen the team of repair and maintenance experts at CEHM. At least 3 or 4 persons should be trained to perform repair.

- 3. EEAA will request that CEHM present names, background and specialities for these experts.
- 4. The field operators at IGSR will have to specialise in maintaining one single monitor. Even if they are responsible for several instruments at each site, individuals should be appointed to specialise in one selected type of instrument and learn in detail how to maintain this one. Whenever errors occur at one site the expert for this specific instrument could be consulted.

#### Data retrieval

- 1. The System Manager does NOT operate according the manuals. However, it seems we will have to live with the versions that have been installed at CEHM and at IGSR.
- 2. Corrections and zero line adjustments will have to be performed for short periods (<5 days) or between "missing data".
- 3. Polling of data on a daily basis will have to be operational from ALL sites as soon as possible.
- 4. The new modem will be installed by Maher on Sunday 15 October 2000.

Extra training for maintenance and repair will be evaluated and may be given to the repair shop experts at CEHM.

The problems faced at IGSR, such as missing charcoal, purafil, filter holders (for Airmetrics), CO correlation wheel etc. will have to be solved as soon as possible.

These matters will be followed up and reported back to EEAA as soon as they are solved.

G.4.2 a)

# EIMP

Environmental Information and Monitoring Programme EEAA - Danida - COWI 30 Misr-Helwan Str. Wadi, Cairo, Egypt Tel: 202 525 6442, Fax: 202 525 6467

#### Memo

To: IGSR and CEH[M

Copy to: Jorgen Simonsen (JFS), Mohamed Fathy (MF), Ahmed AbElSeoud,

Haytham Ahmed (HAA), Heba Fathy (HF)

From Bjarne Sivertsen

Date: 14 October 2000

## Monitoring Operations, problems to be solved

After meetings in Alexandria 8-9 October 2000 it was revealed that several problems have occurred in the monitors. After consulting Leif and Rolf, the following actions should be undertaken to assure a fair quality in the collected data.

#### Condensation and Calibration

The problem of water condensation in the scrubbers arises from the fact that the pump inside the calibrator pressurises the air in the scrubbers causing water vapour to condense.

Here is one suggestion to solve the problem with condensation in the calibrator:

- 1. Check the zero level manually once a week at the station using the permeation tube calibrator. Between the zero checks the calibrator is switched off. This will prevent condensation of water in the scrubbers and the lifetime of the scrubbers will be prolonged. The permeation tubes will never be used and must be removed from the calibrator.
- 2. Check the span level once a month using a travelling standard gas cylinder. The span gas consume will increase since the span gas is used at the station once a month instead of only once every three months.

#### This is the preferable solution.

Another solution if you want to use permeation tubes:

The pressurised air coming out of the pump inside the calibrator is redirected
to a big flask for condensation of water before the air is fed to the scrubbers.
The flask should stand in front of the air conditioner. This requires some
simple rebuild of the calibrator.

Here is one suggestion to solve the problem of condensation in the intake tubes:

- 1. The intake manifold and intake tubes must be heated and/or insulated.
- 2. The intake manifold and intake tubes must be protected using e.g. plywood from the cold air stream coming directly from the air conditioner.
- 3. In order not to let excessive air into the shelter the air coming out of the blower at the intake manifold must be directed to the outside through a hole in the shelter wall. Rolf instructed the labs to do this one year ago.

#### "Hanging" zero and span concentrations

The problem is related to water condensation in the whole system. It can be solved this way.

- 1. Change air inlet Teflon tubing, clean and dry the filter holder.
- 2. Change Teflon tubing from Calibrator to glass manifold.
- 3. Put one cylinder of Silica Gel on air inlet to the monitor and let the monitor run for 24 hours.
- 4. Do the same drying procedure as 3 on the calibrator.

If this do not help the next step is to stop the monitor and calibrator. Take out ALL tubing's and other parts, which are in contact with air, clean and dry it. We assume that there is no air leakage in the system (calibrator, air intake manifold, valves and monitor).

G.4.2 b)

# EIMP

999999999999999

# Repair Report Based on Information from Center Of Environmental Hazard Mitigation Center

### (1 May-31 May)

The following Monitors have been repaired at the Center of Environmental Hazard Mitigation during the period from 1 May till 31 of the same month.

No	Туре	S/N	Station	Received	Returned	Malfunction
1	PM <sub>10</sub> M	650-58031	Mahalla	06-May	24-May	Output voltage different from the actual reading
2	SO <sub>2</sub> M	43C-4-61006- 329	Mahalla	06-May	24-May	Flash Lamp replaced
3	TSP	610-58138- 316	Shoubra	06-May	20-May	Controller repaired and the pump replaced by new one
4	Z/S unit	145-58171- 317	F. Khalig	13-May	13-May	Solenoid valve disconnection
5	PM <sub>10</sub> M	650-58029- 315	F. Khalig	At station	At station	Installation
6	PM <sub>10</sub> M	650-58177- 316	Kolaly	At station	At station	Repaired
7	SO <sub>2</sub> M	43C-61641- 332	Mansura	15 May	15 May	Checked
8	SO <sub>2</sub> M	43C-58165- 316	F. Khalig	At station	At station	Pump replaced
9	NO <sub>2</sub> M	42C-56068- 306	Giza	At station	At station	Pump replaced
10	NO <sub>2</sub> S	41998003	6 <sup>th</sup> Oct.	-	23 May	Repaired

#### Calibration Report

No	Type	S/N	Station	Received	Returned	Malfunction
35						
1	SO <sub>2</sub> M	43C-4-61006- 329	Mahalla	15 May	24 May	Annual Calibration
2	SO <sub>2</sub> M	43C-61641- 332	Shouhada	10 May	20 May	Recalibration due to improper field calibration

3	NO <sub>x</sub> M	42C-61470- 331	IGSR	19-May	22-May	Recalibration due t improper field calibration
4	NO <sub>x</sub> M	42C61466- 331	Suez	09-Apr	04-May	Annual Calibration
5	NO <sub>x</sub> M	42C-57955- *** 315	Mon. Lab.	02-May	02-May	Annual Calibration
6	SO <sub>2</sub> M	43C-58178- 316	Mon. Lab.	03-May	03-May	Annual Calibration
7	SO <sub>2</sub> M	43C-61050- 329	Maadi	10-May	10-May	After changing flas
8	COC	10107	IGSR	-	25-May	Annual Calibration

#### G.4.4.1

### **Operational problems**

Instruments are showing problems. A typical correspondence before Mission 20.:

Dear Yasin.

About your temperature problem on  $NO_x$  analyzer you can try to measure directly on the cables to the cooler to see how the temp.regulater is working. If you find it is working normal look if temperature goes down when power is on and temperature goes up when power is off. If this happen the regulator or temperature sensor don't work properly any more. Low readings? Is the reaction chamber clean?

- Are you sure the flow is correct even if the instrument says "Flow OK".
- Measure the flow on inlet tube directly.
- Check that you have not mistake a ozone orifice instead of air orifice.

I hope this can help you to solve the problem on your  $NO_x$ . It would be very nice if you and all others (inclusive Tarek) can make a list of what you would like me to do when I arrive in February.

Please mail me such a list and give it also to Mr. Bjarne when he arrives in Cairo 1-2 weeks before me.

Looking forward to se you again soon

Regards Rolf

----Original Message----

From: yfathy@usa.net [SMTP:yfathy@usa.net]

Sent: 16. januar 2001 12:40

To: Rolf Dreiem Cc: lm@nilu.no

Subject: NOx Analyzer Cooler

Dear Mr. Rolf Dreiem

How are you and Happy New year, i have a problem at a NO<sub>x</sub> analyzer that the Cooler temp. is fluctuating in Heigh Ranges, e.g. from 0.48 to - 4.5 degree accompanied by Low reading at heigh concentration e.g. at 800 ppb it reads only 250 ppb!, i have looked for any leakage but i didn't find even in the Reaction Chamber. Could you pleas give me advise to solve this proplem.

Dear Mr. Rolf, I know that you are coming next month, Do you nead any preparation to be ready before you come.

Looking forward to your reply

Yours sencerally

Yasin

G.6.1

# **EIMP**

Environmental Information and Monitoring Programme EEAA - Danida - COWI 30 Misr-Helwan Str. Wadi, Cairo, Egypt Tel: 202 525 6442, Fax: 202 525 6467

## Memo

From Bjarne Sivertsen Date: 24 October 2000

# **Sampling Programme Filters to be selected for lead analyses**

# The following $PM_{10}$ filters should be analysed

	Site	Filter from day		Co	nc.	Aver conc
		first priority	second priority	μg	/m <sup>3</sup>	μg/m³ tot
4	Nasr City	10.June 2000	29 june 2000	307	307	
			17 May 2000		165	
5	Maadi	11 May 2000	30 june 2000	166	105	
			29 june 2000		156	
13	6 October	16 June 2000	17 May 2000	230	156	
			5 April 2000		128	
14	10 Ramadan	17 May 2000	11May 2000	114	111	
			11 April 2000		100	
28	El Nahda	23 June 2000	21 May 2000	104	95	
29	ElMax	12 April 2000	23 May 2000	646	246	
32	Gheat ElEnab	20 April 2000	23 May 2000	84	59	
39	Domyat	15 May 2000	9 May 2000	93	80	

# The following TSP filters should be analysed

	Site	Filter	r from day	Co	nc.	Aver conc	
		first priority	second priority	μg/	/m <sup>3</sup>	μg/m³ tot	
1	Kolaly	11 May 2000	5 April 2000	960	862		
6	Tabbin	29 April 2000	30 June 2000	900	893		
7	Tabbin south	18 May 2000	23 April 2000	2180	1194		
10	Shoubra	11 April 2000	5 April 2000	1468	608		
15	Suez	23 April 2000	29 June 2000	2480	1503		

G.6.2

# EIMP

Environmental Information and Monitoring Programme EEAA - Danida - COW1 30 Misr-Helwan Str. Maadi, Cairo, Egypt Tel: 202 525 6442, Fax: 202 525 6467

#### Memo

To: OH

CC:JFS, AAE, MF, BS

From: Haytham Ahmed Date: 28 Sep. 2000

## Checking preparations for Ove's mission

#### Introduction

Air Quality component is willing to expand the measurement programme by installing 5 VOC samplers in the Air Quality Network. The measurement programme at the start of measurements will be as follows.

Site	Bi-weekly (1)	Comment
El-Gomhoryia	X	Inside the room
Tabbin South	X	In shelter, intake through wall
Shoubra	X	On the top of the roof
El Max	X	In shelter, intake through wall
Damietta	X	In shelter, intake through wall

(1) Sampling days as PM<sub>10</sub> or TSP samplers.

After installing the canisters in the above mentioned sites, samples will be analyzed in the chemical lab. of CEHM.

#### Preparations done for training

#### 1 - Calibration Gases

2 cylinders with regulators have been delivered by EIMP to the lab.

I) Propane = 9.83 ppm

II) Hydrocarbon mix of N-Butane = 0.102 % moles
Ethane = 0.0957 % moles
Iso-Butane = 0.102 % moles
Methane = 0.189 % moles
N-Pentane = 0.205 % moles
Propane = 0.959 % moles

#### III) 2 Regulators of P/N = 5127BC10

- Inlet installed successfully on the head of cylinders

- Outlet without screw to be installed on the device (Outlet will be Silicon tube of diameter = 1/4 inch.)

#### 2 - External CO<sub>2</sub> Coolant

Available with regulator in the lab. and connected to the Purge and Trap unit

- -. CO<sub>2</sub> regulator outlet is 3/4 inch
- -. Purge and Trap unit Inlet is 1/8 inch.

#### 3 - Manuals for Purge & Trap unit

Manuals for Purge & Trap unit are available in the lab.

Purge & Trap unit software = G1909-90300

Purge & Trap unit Hardware = G1900-90310

#### 4 - Manuals for GC Software

These kinds of manuals are not available. CEHM has tried to look for it in the local market but they did not find it.

They suggest printing the on-line help from the software itself.

#### 5 - Extension cables

Extension cables for power supply of canisters are available in the lab. Defected batteries have not been changed upon request from Bjarne after meeting with Amr El Seouni (Manger of CTS).

He found these kind of batteries are too expensive and their role is only backup for electricity.

#### 6 - The responsible persons in the lab.

2 persons are working part time for CEHM will be responsible for the operation of GC unit. During training they will be available full time.

These two persons are well trained on operating GC, one of them has 6 years experience in operating such units, the other has 2 years experience in the same field.

#### 7 - Column of GC

Available in the lab but not connected waiting for the requirements of conditioning.

#### 8 - Helium Cylinders

Available in the lab, but not connected due to problems in fitting the regulator of cylinders to the tube. CEHM is manufacturing connection locally.

#### 9 - Capillary Tube between Purge & Trap unit and GC

The old tube has been damaged due to intensive work on the unit. A new one has been ordered and will be available soon (within one week)

#### 10 - Pressure Gauge

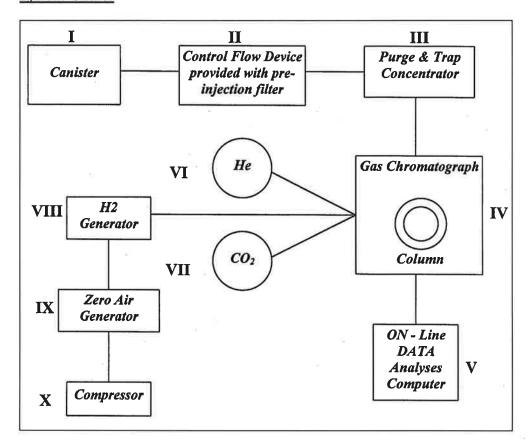
The pressure gauge and its valve controller are available in the lab.

### 11 - Connection check-list

	Quantity Description	Quantity checked
6	Reducer 1/16" - 1/4" inch	6
6	Reducer <sup>1</sup> / <sub>16</sub> " - <sup>1</sup> / <sub>8</sub> " inch	6
4	Reducer 1/8" - 1/4" inch	4
4	Reducing union 1/4" - 1/18" inch	4
4	Reducing union 1/4" - 1/8" inch	4
4	Reducing union 1/8" - 1/16" inch	4
4	Union 1/4"	4
3	Tee 1/4"	3
3	Tee 1/8"	3
10 10 10	Nuts & Ferrules 1/16" Nuts & Ferrules 1/8" Nuts & Ferrules 1/4"	10 10 10
5 m	Stainless steel tubing 1/16"	not available in market
5 m	Stainless steel tubing <sup>1</sup> / <sub>8</sub> "	OK
5 m	Stainless steel tubing 1/4"	OK
1	Valve, type Nupro SS 4H (same as valves in the VOC-samplers).	OK
1 **	Pressure gauge, +1 - 3 atm	Ok

#### **Ouestions by CEHM for Ove**

#### System Chart:



- 1 Please describe in details device no II and its connections?
- 2 We have our own SOP for conditioning a new column which in brief.
- I Purge by carrier gas for 15 minutes
- II Initial for 1 hour at 100 C and then raising by rate of 2 C/min.
- III Final temperature will be (column maximum temperature 25 C) or (analyses temperature + 25 C)
- IV Start over night.

So, does this program fit with your SOP system for a new column at VOC system? or you have another program.

- 3 Please check if you have to fit a filter before the injection directly on the column or not? because the column may contaminate with particulate matter coming from the canister at sampling process.
- 4 The standard VOC mixture are not identified which peak corresponds to what?
- 5 After connecting VOC system to the purge & Trap concentrator unit, does this system prevents us from injecting water samples for hydrocarbon determination on purge & Trap concentrator unit or not?

6 - Do we need a specific Trap for VOC for purge & Trap concentrator unit or the existed one is enough for VOC analyses? if you need the specific trap, it is not available in the local market.

G.6.3.a

# **EIMP Passive sampling programme**

Updated Oct 1999

	Quarterly samples											
	Site name	Area type	Jan	April	July	Oct	monthly	Passiv	re		Other	
Г	Cairo											
3	Meteorological Inst	Residential.	x	x	х	х		NO2		SO2	м	
7	Tabbin south	Industrial					х	NO2		SO2		df
9	Abu Zabel	Industry/res					х	NO2	SO2			
12	Gizapyramid	Monument					x	NO2	SO2			
	Sakkara	Monument	x	x	x	х		NO2	SO2			
	Tahrir Sq.Am.Un.	Urban					х	NO2	SO2		Α	
	Shoubra (Kamela)	Residential	x	x	х	х		NO2	SO2			
	Helwan (Maher)	Residential	x	x	x	х		NO2	SO2			
	Nasr City (Tarek)	Residential	x	x	х	х		NO2	SO2			
ı	Heliopolis (Tarek)	Residential	x	x	x	х		NO2	SO2			
$oxed{oxed}$	AinShams (Ahmed)	Residential	х	х	х	х		NO2	SO2			
	Canal area											
	Suez industrial	industrial/res.					x	NO2	SO2			df
16	Port Said	Residential					х	NO2	SO2		Α	
17	Ismailia	urban/resid					Х	NO2	SO2		Α	
	Upper Egypt											
18	El Fayum	urban					х	NO2	SO2		Α	df
19	El Minya	Res./ Industrial					х	NO2	SO2		Α	df
21	Assyut 2	residential/urban					х	NO2	SO2		Α	df
22	Naga Hammadi	industrial/res					Х	NO2	SO2		Α	df
	Luxor, Karnak	monument	х	х	x	х		NO2	SO2			
	Luxor, Temple	monument	х	х	х	х		NO2	SO2			
24	Edfu	Industry/urban.					х	NO2	SO2		Α	df
25	Kom Ombo	industrial					X	NO2		SO2	A	р
26	Aswan	urban/residential.					Х	NO2		SO2	Α	df
	Sinai Area											
	Sharm ElSheik	city, tourist	x	х	x	x		NO2	SO2			
27	Ras Mohamed	background					Х	NO2	SO2		О3	df
	Alexandria											
33	IGSR, Background	Urban regional					Х	NO2	SO2		О3	М
	AlAzafra (Shallaby)	Residential	х	x	х	x		NO2	SO2			
_	Roman theatre	Monument	X	х	X	x		NO2	SO2			
	Delta Area											
40	Kafr Dawar	industrial					х	NO2		SO2	Α	df
34	Damanhur	industrial/res					х	NO2	SO2		Α	df
	Kafr el Zayet south	industrial					x	NO2	SO2		Α	df
	Tanta	urban					х	NO2		SO2	Α	
39	Domyat	resid					Х	NO2		SO2	Α	df

A = AIRmetrics PM10 sampler df = dust fall collector

G.6.3.b

# Passive sampling programme Cairo October 2000

			Observer	SO2	NO2	C	ut		n	
	Site no	Site name	0.0001701	302	NOL	Day	Hr	Day	Hr	Comm
EIMP		El Qualaly.	Omar	1	3	15	1330	28		00111111
	7.02.01	Parallell	Omai	88	99	- 10	1000		1000	91,89
	AQ-02	El Gemhoroya street	Kamela	7	10	15	1420	28	1510	01,00
-		Abbasya	Kamela	5	2	15	1240	28	1510	
-	7102 00	Parrallell	Itamola	82	83	15	1240	28	1310	84,81
	ΔΩ-04	Nasr City	Mahmoud	4	9	15	1430	20	1130	04,01
		Maadi EEAA	Heba	22	11	14	1450	28	1053	
	AQ-06		Maher	31		14	1630	28		
		Tabbin south	Maher	2	5	14	1600	28	1045	
-		Fum El Khalig	Kamela	9	7	14	1430	28	1650	
		Abu Zabel	Kamela	10	8	15	1030	28	1300	
		Shoubra el Kheima.	Kamela	8	6	15	1110	28		
		Giza, Cairo University.	Tarek	6	4	15	1030	28	1530	
	Λω-11	Parallell	Talek	93	97	15	1030	28	1550	94.
	AQ-12	Gizapyramid		n	n 31	10	n	20	n	lost
	AQ-12	Gizapyrainiid			-	-	"		-	lost
CAIP	6	Maadi/Digla	Ashraf	33		15	900	28	1145	
O7 till	12	ElDarb ElAhmer	Basil	38		15	1000	29	800	
	16	Mokotam hills	Omar	19		15	1530	28	1430	
	21	Matarya	Omar	36		15	1140	28	900	
	22	ElWaily	Basil	24	13	15	1100	29	900	
	25	Imbaba	Basil	26	20	15	1420	29	1000	
	27	15th May city	Ashraf	37		15	800	28	800	
	28	Almaza	Omar	34		15	1240	28	950	
	29	Basateen	Omar	16		15	1200	28	1215	
	30	Giza, Sheraton	Ashraf	30	19	14	1400	29	900	
	31	Tahrir Square	Omar	29	12	15	1300	29	730	
	32	Zamalek	Ashraf	20	12	15	1600	28	830	
	33	Helwan	Ashraf	40	-	15	830	28	930	
	34	El Massara	Ashraf	28	17	15	1000	28	1100	
	35	Heliopolis	Omar	11		15	1215	28	1020	
	36	Abbasya	Ashraf	39		15	1040	28	930	
	- 50	Abbasya	ASIIIai	- 39		10	1040	20	930	
New		Shoubra, Ayman	Ayman	12		14	1830	28	1930	
11011		Shoubra Kh., Kamela		18		14	815	27	1930	
		Nasr City, Hesham	Hesham	3	1	14	1900	28	1000	
		Parallell	Hesham	96				28	1000	
		Roda Isl. Lydia	Lydia	25	16	14		28		
		Masr el Adina	Haytham	17	10	14		28		
		Roxy, Heba	Heba	75	76	14		28		
		NIS	Haytham	32	/6	15		28		
		Helwan , Maher	Maher	35						
		Muh. Farid str.			45	14		27	830	
			Mahmoud	21	15	15		28		
	-	Sultan Hassan mosq	Heba	27	18	14	1320	28		
		Islamic museum	Heba	79	78	14	1400	28		
		DarelSalam Garden City, Ital. Emb	Haytham	15 14		14 15	2000 830	28 29		

G.6.3.c

### **CAIP FIELD OFFICE**

**INTEROFFICE MEMO** 

To:

Gilbert Richard

From:

Mounir Labib

Date:

15 October ,2000

Subject:

Passive Samplers of EIMP for NO2 and SO2

- 1- I had a message from Eng. Ahmed Abu El Soud to install some passive samplers in our CAIP monitoring sites for one week. They will start on October 14 till October 21, 2000.
- 2- This will not affect any activity for our work, because it will be stuck on the outer shelter of our monitoring equipment. It is passive samplers.

Attached is the EIMP study of SO2 & NO2 concentrations in GC area.

Please. kindly approve this cooperation with EIMP.

Approved

Filbert Richard

CAIP, COP

EIMP



Letter

To

Dr Moneer Labib

CAIP Air Monitoring Component Manager

Subject

Study of SO2 & NO2 Concentrations in Greater CAiro

CC

Dr Ahmed Gamal

Environmental Information and Monitoring Programme

EEAA - Danida - COWI

30 Misr-Helwan Street Maadi, Cairo, Egypt

TeL: (+202) 525 6439/42/ 47/ 52

Fax: +202 525 6467

E-mail: eimp@intouch.com

Dear Dr. Moneer

I would like to inform you that EIMP air monitoring programme has presently designed a passive sampling study that will cover SO2 and NO2 average concentrations in Greater Cairo area. The sampling program for this study should start on 14<sup>th</sup> of October till 21<sup>st</sup> of October 2000. We have selected the sites that will be included in this program so it represents all activities in Greater Cairo. Sixteen of the sites we have chosen are CAIP sites, where we would like to stick the sampler on the CAIP shelter on these areas. I attached with this letter a list of the whole sites that we have chosen to be sampled during this study.

Date 14 Oct. 2000

Our ref.

So, would you please approve to use CAIP shelters to stick the passive samplers for SO2 & NO2 and help us to put these samplers on the shelters at the next visit of CAIP operators to these sites.

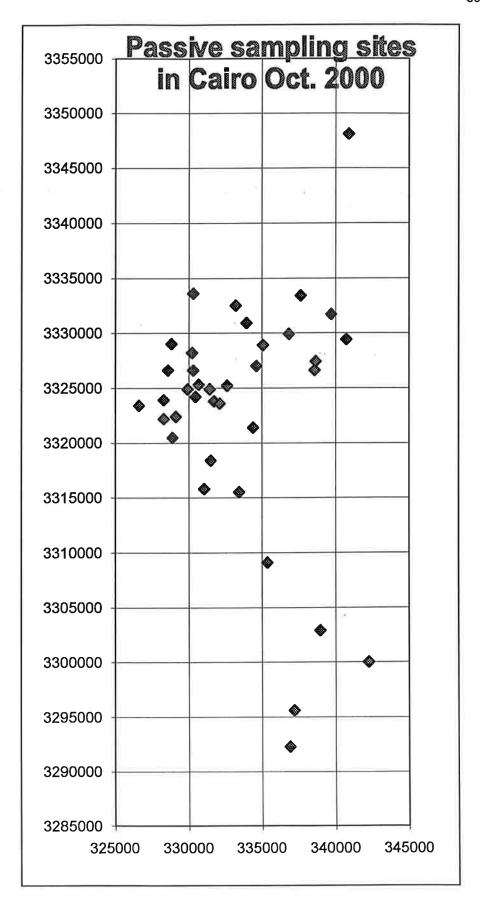
Thanks for your great help and wish you a good day

Sincerely yours,

Eng. Ahmed A. Elseoud

Egyptian Project Manager, EIMP/EEAA

Ahmed A. Elseard



# Appendix H

# **Reference laboratory**

- H.3.1 Evaluation of CEHM in P.T 12: Pb on Filter: June 2000
- H.3.1 Evaluation of CEHM in P.T 10: SO<sub>2</sub> on Filter: November 1999

## H.3.1

# Evaluation of CEHM in P.T 12: Pb on Filter: - June 2000,

Prepared by EIMP Reference Laboratory Counterpart, CH. Mai E. Ahmed

The requirements for the quality of results for P.T. 12 in Synthetic Samples of Pb filters according to range of standard deviation of assigned value: -					
Parameter Max. Deviation from the assigned valve					
Pb	+, - 10% assign value or +, - 0.2 $\mu$ g/m <sup>3</sup> = +,- 1.44 $\mu$ g/ Filter				

Parameter		Pb μg/ Filter	
Sample Type	Accepted deviation limits	Participant result	
Sample A	6.5 – 3.5	8.78	
Sample B	11 - 9	13.97	
Sample C	22 - 18	19.15	
Sample D	27.5 – 22.5	23.95	
Sample E	33 - 27	29.36	

Bold: Participant results outside the acceptable range

Batch N	Batch No.		Recovery ( Accuracy)
A	Average X	8.78	175 .6 % - Unaccepted
<u>B</u>	Average X	13.97	139 .7 % - Unaccepted
<u>C</u>	Average X	19.15	95.75 %
D	Average X	23.95	95.8 %
<u>E</u>	Average X	29.36	97.8 %

Pb Lowest recovery	175.6 %
Pb Highest recovery	97.8 %

# This Proficiency test was covered the concentration range from 0.69 - 4.2 $\mu g/m^3$ .

The accuracy for the samples in the low concentrations are not satisfy that the recovery ranged from 175.6-139.7 % that means there are systematic error may from many reasons as biased calibration or biased blank.

# Evaluation of CEHM in P.T 10: SO<sub>2</sub> on Filter: - November 1999,

Prepared by EIMP Reference Laboratory Counterpart, CH. Mai E. Ahmed

	The requirements for the quality of results for P.T. 10 in Synthetic Samples of SO2 filters according to range of standard deviation of assigned value: -					
Parameter	Max. Deviation from the assigned valve					
SO <sub>2</sub>	+, - 10% assign value or +, - 3 $\mu$ g/m <sup>3</sup> = + ,- 0.72 $\mu$ g/ Filter					

Parameter	SO <sub>2</sub> μg/ Filter					
Sample Type	Accepted range of results within the accepted deviation limits	Participant result				
Sample A	16.5- 13.5	17.60 17.16				
Sample B	33- 27	23.76 23.80				
Sample C	110- 90	6.84 7.00				
Sample D	187- 153	11.96 11.44				

Bold: Participant results outside the acceptable range

Batch N	<u>Vo.</u>	Results	Recovery ( Accuracy)
<u>A</u>	<u>X1</u>	17.60	117.3%
	<u>X2</u>	17.16	114.4%
<u>B</u>	<u>X1</u>	23.76	79.2%
	<u>X2</u>	23.80	79.3%
<u>C</u>	<u>X1</u>	6.84	6.8 %
	<u>X2</u>	7.00	7 %
D	<u>X1</u>	11.96	7 %
	<u>X2</u>	11.44	6.7 %

SO <sub>2</sub> Lowest recovery	6.7 %		
SO <sub>2</sub> Highest recovery	117 %		

# Appendix I

# Co-ordination

- I.2.1 EIMP Monitoring and Samplig Air Quality
  Programme Status Minutes from Meeting at
  CEHM 7 and 23 October 2000
- I.2.2 EIMP Monitoring and Samplig Air Quality
  Programme Status Minutes from Meeting at
  IGSR on 8 October 2000
- I.2.3 Memo Matters from a meeting at CEHM, 23 Oct. 2000
- I.2.4 Staff meeting minute (example)
- I.2.5 Discussion of episodes (in Arabic)
- I.2.6 A sustainable air quality measurement programme for Cairo
- I.2.7 Ozone data from Ras Mohammed
- **I.2.8 Newsletters**

1.2.1

Cairo University Center for Environmental Hazard Mitigation (CEHM)

DANIDA, Air Pollution Monitoring Project



Environmental Information and Monitoring Programme EEAA - Danida - COWI 30 Misr-Helwan Str. Maadi, Cairo, Egypt Tel: 202 525 6442, Fax: 202 525 6467

# EIMP Monitoring and Sampling Air Quality Programme Status Minutes from Meeting at CEHM (Cairo University)

#### 7 October 2000

Site	Area type	Parameter	Status	Responsible	When?	1
		AC	Tel. okay Need automatically start	Yassin		
			up sensor		**	
		NO <sub>x</sub>	okay			
		SO₂	okay	e i		
1 Cairo c.Qualaly	Urban centre 🕿	145	okay			
		PM <sub>10</sub>	okay (Assyut monitor with		27 <sup>th</sup> Sep 00	inst war
		1	power board from Kolaly			
			monitor)		et et	t
		TSP	okay			
		VOC	will be installed Nov 2000	CEHM		
9			Tel. okay	Kamla		1
	·	NO <sub>x</sub>	okay			
2 El Gemhoroya st.	Street canyon 🕿	SO₂	okay (need extra check)	1		
1	January Guilly Gill	145	okay			
		CO	okay (Daily Calibration ?)	Yassin		
		PM <sub>10</sub> (A)	okay			
			Tel. okay	Kamla		8
9		SO <sub>2</sub>	okay			
1		Perm tube				ال سا
3 Abbasyia	Residential.	O <sub>3</sub>	Not working (need	CTS		the order
1			solenoid valve)			<u></u> ₩0
1		Met	okay	1		
		PM <sub>10</sub>	okay			
Noor City	Deedeide/D	SO₂ BS	okay	Mahmoud		
4 Nasr City	Roadside/Res	NO <sub>2</sub>	okay	1		, rc.
		PM <sub>10</sub> (s)	okay			~ water ~
		NO	<del>Tel: not</del> working	Maher		,,,,
	J	NO <sub>x</sub>	okay		4.1	
5 Maadi EEAA	Residential 🕿	SO <sub>2</sub>	okay coor.	1	- chesh	
		145 DM (S)	okay			
		PM <sub>10</sub> (S)	okay			

DANIDA, Air Pollution Monitoring Project

_					-	
				Tel. okay	Maher	
1			NO <sub>x</sub>	okay		
1	1	1	SO <sub>2</sub>	okav		
- 31			145	okay		
6	Tabbin	Industrial 🕿	PM <sub>10</sub>	at CTS for repair	(elbia	From Oct 99
ľ	3		1	Gomhoriya monitor	1 comile	From 3 <sup>rd</sup> Jul 00
	1				JHLVAD AM	11101113 30100
	.7			installed at the station	cooking after	
ı	1		Met	okay	1 (1)	
			TSP	need pump		
		1	SO₂ BS	okay	Maher	
7	Tabbin south	Industrial	TSP	okay		X
			DF	okay		
-				Tel. okay	Kamla	
			NO <sub>x</sub>	-1		
1					not working.	no colonoid value
l 8	Fum Al-Khalig	Road /urban 🕿	SO <sub>2</sub>	okay	,	
	ľ		145	okay		
			co	okay (Daily Calibration ?)	Yassin	Ti Ti
			PM <sub>10</sub>	okay		
			PM <sub>10</sub>	okay (letter needed)	Kamla -	<b>5</b>
9	Abu Zabel	Industry/Res	DF	okay		- 1
9:			PS (S+ N )	okay		
-			1.0 (0.11)	Tel. okay	Kamla	
I 1	30.0		SO₂	otes	Namia	
	4			okay		
			Perm tube	okay		
			Met	okay	ا ا	
10	Shoubra	Industrial 🕿	NO₂	okay solenoid need to be	·	~
'0	Siloubia		1	changed		
			l 1	-		
	2.0		TSP	okay	*	
			PM <sub>10</sub>	okay		
	100		DF	okay		
				Internal Tel. okay	Yassin	
			NO <sub>x</sub>		1 033111	
امدا	Cinn Coinn Main	Desidential		okay		
111	Giza, Cairo Univ.	Residential	SO₂	okay		4
			O <sub>3</sub>	okay		
			Met	okay		
12	Giza pyramid	Regional	PS (S+N)	okay	Haytham	
			SO <sub>2</sub> BS	okay	Omar	-4
امر ا		D = 6 = 4 = 1 2 = 1	NO₂	okay		
13	6 October	Res/industrial	PM <sub>10</sub> (S)	okay		
			DF	okay		
-		1	SO <sub>2</sub> BS	okay	Kamla	
ا ما	10 Ramadan	Residential			Naillia	
14	10 Ramadan	residential	PM <sub>10</sub> (S)	okay		1
-			. DF	okay		
	Canal area					
		1		Tel. okay	Omar	
			NO <sub>x</sub>	okay		
		L	SO <sub>2</sub>	okay		
15	Suez	Res/urban 🕿	145	okay		
			TSP			
				okay		
-			DF	okay		
16	Port Said	Residential	PS (S+N)	okay	Omar	
اٽ'۔ا	ouid		PM <sub>10</sub> (A)	okay		
47	Ismailia	Residential	PS (S+N)	okay	Omar	
''	ionalia	residential	PM <sub>10</sub> (A)	okay		
	Upper Egypt					
	-66	4				

DANIDA, Air Pollution Monitoring Project

			PM <sub>10</sub> (A)	okay	Omar	
18	El Fayum	Urban	DF	okay		
			PS(S+N)	okay		
			PM <sub>10</sub> (A)	okay	Maher	
19	El Minya	Urban/Res	DF	okay		
			PS(S+N)	okay		
			1 1	Tel. okay	Maher	
			NO <sub>x</sub>	at CEHM		
		1		(need spare parts)	CTS	r.
	22		SO₂	at NIS for calibration		> workhins
20	Assyut 1	Res/Urban.		check		
20	[]	TCS/OIDail.	145	okay		
			PM <sub>10</sub>	Tebbin monitor after		
				repair by CTS will be		
		s.	i	installed at this station		3
			Met	At CEHM for repair		
21	Assyut 2	Residential	DF	okay	Maher	
	nssyut Z	residential	PS(S+N)	okay		
		Industrial/res	PM <sub>10</sub> (A)	okay	Mahmoud	
22	Naga Hammadi		DF	okay		
			PS (S+N)	okay		
		1	SO₂BS	okay	Mahmoud	
23	Luxor	Urban/res	DF	okay	7	
			PS(S+N)	okay		
			PM <sub>10</sub> (A)	okay	Mahmoud	
24	Edfu	Urban.	DF	okay		
			PS(S+N)	okay		
			SO₂ BS	okay	Mahmoud	
25	Kom Ombo	Industrial	PM <sub>10</sub> (A)	okay		
	- V		PS(S+N)	okay		
				Tel. okay	Mahmoud	¥1
			SO₂	okay		
26	Aswan	Urban/res.☎	Perm tube	okay		
20	NOTTOLL	O.Daimes.	O₃	okay		
		37	Met	okay		
			DF	okay		
	Sinai Area					
			O <sub>3</sub> 4	okay		1
27	RasMohamed	Background	DF	okay		
			PM <sub>10</sub>	okay		

#### **Other Matters**

~ Asum, Giga

NIS requested a schedule for calibrating all  $O_3$  monitors,  $SO_2$ ,  $NO_2$  sequential samplers and 7 selected monitors ( $NO_x$ ,  $SO_2$ , CO from El-Gomhoriya st. station &  $NO_x$  and  $SO_2$  from Assyut1 station &  $SO_2$  from El-Shohada Station &  $NO_x$  from IGSR Station) to be performed during this year.

G∂≥ Jusma

#### The passive sampling programme

The passive sampling programme has been finally designed and discussed with the monitoring institutions. All measurements have to start at all sites from November 1999. Most of the sites have already been working for many months.

EÍMP

DANIDA, Air Pollution Monitoring Project



Environmental Information and Monitoring Programme EEAA - Danida - COWI 30 Misr-Helwan Str. Maadi, Cairo, Egypt Tel: 202 525 6442, Fax: 202 525 6467

# **EIMP Monitoring and Sampling Air Quality Programme Status Minutes from Meeting at CEHM (Cairo University)**

#### 23 October 2000

	Site	Area type	Parameter	Status	Responsible	When?
			4.0	Tel. okay	Yassin	
			AC	Need automatically start	1	
1	_		NO <sub>x</sub>	up sensor okay		1
			SO <sub>2</sub>	okay		
١,	Cairo c.Qualaly	Urban centre 🕿	145	okay		
	Can't c. Qualary	Olbali cellic =	PM <sub>10</sub>	okay (Assyut monitor with		27 <sup>th</sup> Sep 00
	X (5		1 10110	power board from Kolaly		27 Gep 60
				monitor)	Si .	
			TSP	okay		
			voc	will be installed Nov 2000	СЕНМ	
				Tel. okay	Kamla	
			NO <sub>x</sub>	okay		
ر ا	El Gemhoroya st.	horoya st. Street canyon 🕿	SO₂	okay (need extra check)		
lî	Li Commorcya st.		140	okay		i i
			CO	okay ( <del>Daily Calibration ?</del> )	Yassin	
_			PM <sub>10</sub> (A)	okay		
				Tel. okay	Kamla	
			SO₂	okay		
2	Abbasyia	Residential.	Perm tube	okay	0.70	
3	Audasyla	syla Residential. 🛣	O <sub>3</sub>	Not working (need	CTS	1
1			Met	solenoid valve) okay	l l	
			PM <sub>10</sub>	okay		
			SO <sub>2</sub> BS	okay	Mahmoud	
	Maar City	D-+4-:4-(D	NO <sub>2</sub>	okay	111000	
4	Nasr City	Roadside/Res	PM <sub>10</sub> (s)	Pump is not working		
				(burned)		
				Tel. okay	Maher	27
			NO <sub>x</sub>	okay		
5	Maadi EEAA	Residential 🕿	SO <sub>2</sub>	okay		
			145	okay		
			PM <sub>10</sub> (S)	okay		

DANIDA, Air Pollution Monitoring Project

				Tel. okay	Maher	
		1	NO <sub>x</sub>	okay	l	1
5,9	I .		SO₂	okay	1	1
			145	okay		1
			PM <sub>10</sub>	at CTS for repair	l)	From Oct 99
е	3 Tabbin	Industrial 🕿	110	Gomhoriya monitor		From 3 <sup>rd</sup> Jul 00
			1	Gorinonya monitor		Liour 3., Jul 00
			l	installed at the station		
			Met	okay		
			TSP	Pump is not working		A 11
				(burned)		odeguhko
			SO <sub>2</sub> BS	okay	Maher	
7	Tabbin south	Industrial	TSP	okay		
			DF	okay		
_		-	DI		14 1	
			l	Tel. okay	Kamla	
			NO <sub>x</sub>	Need solenoid valve		
ρ	Fum Al-Khalig	Road /urban 🕿	SO₂	okay	2	
U	ulli Al-Klalig	Noau /ulball	145	okay	= 1	
	1	100	co	okay (Daily Calibration ?)	Yassin	= clade Thelo
			PM <sub>10</sub>	okay	1 430111	
					Varele	
_	AL. 7050		PM <sub>10</sub>	okay (letter needed)	Kamla	
9	Abu Zabel	Industry/Res	DF	okay		
			PS (S+ N )	okay		
				Tel. okay	Kamla	
			SO₂	okay		
			Perm tube	okay		
			Met			
40	0			okay		
טו	Shoubra	Industrial 🕿	NO₂	okay solenoid need to be		
- 1				changed		
			TSP	okay		
			PM <sub>10</sub>	okay		
			DF	okay		
				Internal Tel. okay	Yassin	
			NO I		1 033111	
44	Ciro Coiro Hain	Danislandial	NO <sub>x</sub>	okay		
'''	Giza, Cairo Univ.	Residential	SO₂	okay		
			O <sub>3</sub>	okay		
			Met	okay		
12	Giza pyramid	Regional	PS (S+N)	okay	Haytham	
			SO <sub>2</sub> BS	okay	Omar	
ا ،		4	NO <sub>2</sub>	okay	JWI	₽
13	6 October	Res/industrial	PM <sub>10</sub> (S)	okay		
	Ĭ		DF			
$\dashv$				okay		
ا. ر	40.0	L	SO₂ BS	okay	Kamla	
14	10 Ramadan	Residential	PM <sub>10</sub> (S)	okay		
			DF	okay		
	Canal area					
7				Tel. okay	Omar	
١			NO <sub>x</sub>		Omai	
- 1				okay		
15	Suez	Res/urban 🕿	SO <sub>2</sub>	okay		
			145	okay		
i			TSP	okay		
			DF	okay		
			PS (S+N)	okay	Omar	
6	Port Said	Residential	PM <sub>10</sub> (A)		Oniai	
-		<del>                                       </del>		okay	0	
17	Ismailia	Residential	PS (S+N)	okay	Omar	
			PM <sub>10</sub> (A)	okay		
-	Upper Egypt					

DANIDA, Air Pollution Monitoring Project

			PM <sub>10</sub> (A)	okay	Omar	- 15
18	El Fayum	Urban	DF	okay		* * * * * * * * * * * * * * * * * * * *
			PS(S+N)	okay		7.3
			PM <sub>10</sub> (A)	okay	Maher	
19	El Minya	Urban/Res	DF	okay		
			PS(S+N)	okay		
				Tęl. okay	Maher	
			NO <sub>x</sub>	at CEHM		
	1			(need spare parts)	CTS	
	ii ii	ı	SO₂	at NIS for calibration		
		1		check		
20	Assyut 1	Res/Urban.	145	okay	i	
20	Masyul I	Res/Olball,	PM <sub>10</sub>	Tebbin monitor after	1	
	1	1	"	repair by CTS will be		
			*	installed at this station		
		16	Met	At CEHM will be		
				transferred to CTSfor		
	14	320		repair		
24	A	Residential	DF	okay	Maher	
21 Assyut 2	ASSYUL Z	yut 2 Residential	PS(S+N)	okay		
	Naga Hammadi	Industrial/res	PM <sub>10</sub> (A)	okay	Mahmoud	
22			DF I	okay		
			PS (S+N)	okay		
		Urban/res	SO <sub>2</sub> BS	okay	Mahmoud	
23	Luxor		DF	okay		
			PS(S+N)	okay		
			PM <sub>10</sub> (A)	okay	Mahmoud	
24	Edfu	Urban.	DF /	okay 🧱		1
			PS(S+N)	okay		
			SO <sub>2</sub> BS	okay	Mahmoud	
25	Kom Ombo	Industrial	PM <sub>10</sub> (A)	okay		1
			PS(S+N)	okay		1
				Tel. okay	Mahmoud	
			SO <sub>2</sub>	okay		wind director
اء	Aswan	Urban/res. <b>☎</b>	Perm tube	∞ okay <sup>*</sup>		check
20	Aswall	Orbanires.	O <sub>3</sub>	okay		
	1		Met	okay		Mak-Make
			DF	okay		
	Sinai Area			-		
	EC		O <sub>3</sub>	okay		
27	RasMohamed	Background	DF	okay		
			PM <sub>10</sub>	okay		

#### **Other Matters**

NIS requested a schedule for calibrating all  $O_3$  monitors,  $SO_2$ ,  $NO_2$  sequential samplers and 7 selected monitors ( $NO_x$ ,  $SO_2$ , CO from El-Gomhoriya st. station &  $NO_x$  and  $SO_2$  from Assyut1 station &  $SO_2$  from El-Shohada Station &  $NO_x$  from IGSR Station) to be performed during this year.

#### The passive sampling programme

The passive sampling programme has been finally designed and discussed with the monitoring institutions. All measurements have to start at all sites from November 1999. Most of the sites have already been working for many months.

EIMP

1.2.2

**IGSR** 

**EIMP** 

# Air Quality Project

Minutes for the Meeting at IGSR

**Date:** Sunday, 15 Oct, 2000

Time: 10 A.M.

### Attendance:

## IGSR Team:

- 1-Dr. Elsayed Shalaby.
- 2-Dr. Shawkat Kamal
- 3-Dr. Zekry Ghattass.
- 4-Eng. Heba Said.
- 5-Eng. Ashraf Zahran
- 6-Eng. Hossam Ahmed

## EEAA Team

- 1-Prof. Bieyarne Seversten
- 2-Eng.Mahamed fathy
- 3-Eng. Haytham Ahmed
- 4-Eng. Heba Fathy
- 5-Eng. Naglaa
- 6-Eng. Maher From CEHM.

The meeting started by giving a total summary about the status of all stations. This summary is enclosed in the following table:

**IGSR** 

**EIMP** 

## **General comments**

- 1. We will communicate Dr. Tarek to get information about the sampling data.
- 2. Hossam Said was assigned to be responsible for the repair and the maintenance of PM10.
- 3. Ashraf Zahran is responsible for the repair and the maintenance of SO<sub>2</sub>.
- 4. Mohamed Rashad is responsible for the repair and the maintenance of Co.
- 5. Mohamed Mamdouh is responsible for the repair and the maintenance of Nox.

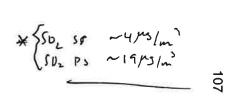
IGSR Project Manager

Elsayed Shalaby

#### **EIMP**

# EIMP Monitoring and Sampling Program Status, IGSR

	Site	Area type	Param	Status	Responsible	Comments
	Alexandria					
28	Air Defence College	Industrial	SO <sub>2</sub> (PS) NO <sub>2</sub> (PS) NO <sub>2</sub> (SS) NH <sub>3</sub>	Ok Ok Ok	M. Mamdouh	P.S of SO <sub>2</sub> at El-Tarh village was added down wind Racta company for two weeks (one/week)/weekly NH3 readings must be reported
29	El-Max Petrogas	Industrial	SO <sub>2</sub> (SS) NO <sub>2</sub> (SS) PM <sub>10</sub> (HV) DF	Okay Okay Okay Okay	M. Rashad	OK. Conset few before sending ranghe to CETER
30	IGSR, Alex	Urban	NOx (M) SO <sub>2</sub> (M) PM <sub>10</sub> (M) CO (M) SO <sub>2</sub> (PS) NO <sub>2</sub> (PS)	Ok Ok Ok Ok	H. Said	prevent direct exposure to air condition, The intake was checked So2 Filter may interfere the readings (lowering it) Co Zero will be checked by Mahar Nox is at NIS for calibration So2 filter Problem
31	El-Asafra-	Residential	SO <sub>2</sub> SS PM <sub>10</sub> (AM) SO <sub>2</sub> (PS) NO <sub>2</sub> (PS)	Ok Ok Ok	M. Mamdouh	Cairo university filter holder are not enough (Air metrics)  Need more Airmetrics samples.  Need hallery backap (converta?
32	Gheat El-Inab	Residential	SO <sub>2</sub> (SS) NO <sub>2</sub> (SS) PM <sub>10</sub> (HVS)	Ok Ok Ok	M.Rashad	Ok. Electricity faitune, our electrician People repaired it .
33	Alexandria regional	Regional	Met Ozone (M)	Ok Ok	H.S.	Ok.
41	2	Industrial Semi urban	PM <sub>10</sub> (HV) DF	Ok	M. Rashad	Ok.
42	El-Shohada Square Station	Traffic	SO <sub>2</sub> (M) NO <sub>2</sub> (M) PM <sub>10</sub> (AM) SO <sub>2</sub> (PS) NO <sub>2</sub> (PS)	Ok Ok Ok	M. Mamdouh	Sent to Cairo for calibration at CEHM and NIS for comparison.  Power supply problem of NOx.  Calibrator is turned off due to lack of purafil and charcoal, raising of air condition temp has been done.



	Delta Area	Area type	Param	Status	Responsible	Comments
34	Damanhur		PM <sub>10</sub> (AM) SO <sub>2</sub> (PS) NO <sub>2</sub> (PS)	Ok	H. Ahmed	Ok
35	Kafr El Zayat		SO <sub>2</sub> (M) NO <sub>2</sub> (M) PM <sub>10</sub> (M) DF SO <sub>2</sub> (PS) NO <sub>2</sub> (PS)	OK Ok Ok Ok	H. Ahmed	Calibrator is still at Cairo University Check with Dr. Tarak and Eng. Yasseen for calibrationdefine a data for visiting the station by yassin Zero level is very high (22.5PPb). Readings must be corrected. So <sub>2</sub> (ps) must be moved to Kafr Hashad No <sub>2</sub> (ps)
36	Tanta	Urban	SO <sub>2</sub> (SS) PS (N) PM <sub>10</sub> (AM)	Okay Okay Okay	H. Ahmed	Ok
37	ElMahalla El Kubra	Industr/res.	SO <sub>2</sub> (M) PM <sub>10</sub> (M) DF	Okay Okay Ok	H. Ahmed	SO <sub>2</sub> levels has been started to increase PM <sub>10</sub> must be repaired. Eng yassin will come.
38	El Mansura	Indust/res.	Met NOx (M) SO <sub>2</sub> (M) DF	Ok OK Ok Ok	Ashraf Zahran	NOx still in cairo university 16 Oct will check the North for WD
39	Damietta	Urban/resid	SO <sub>2</sub> (SS) PM <sub>10</sub> (HV) NO <sub>2</sub> (PS) DF	Ok Ok	Ashraf Zahran	Ok
40	Kafr Dawar	Urban/indust r	SO <sub>2</sub> (SS) PM <sub>10</sub> (AM) SO <sub>2</sub> (PS) NO <sub>2</sub> (PS) DF	Ok Ok	H. Ahmed	Ok Power failung

1.2.3.



Environmental Information and Monitoring Programme EEAA - Danida - COWI 30 Misr-Helwan Str. Maadi, Cairo, Egypt Tel: 202 525 6442, Fax: 202 525 6467

## Memo

To: JFS, AAE, MF, HAA, HF

From Bjarne Sivertsen Date: 23 October 2000

Matters from a meeting at CEHM\

At the meeting at CEHM on 23 October 2000 the following matters were raised;

#### Ozone data Ras Mohamed

Yassin was told during his last visit to Ras Mohamed that UNESCO has requested data of ozone from this site. An analyses of the data, as shown in two newsletters produced today, has indicated that the quality of these data are good, and that the data seem to perfectly reflect a background station in the Middle East region.

I know that also the Tropospheric ozone Programme operated by WMO (World Meteorological Organization) would be interested in these data. I also have been asked by the world database for stratospheric ozone research to consider this site for an ozone profile measurement site. NASA operates this programme with the database located at NILU, Norway.

If EEAA is willing to expose their most important background site, I will supply the relevant references and addresses so that these data can be made available to the international scientific community.

#### Maintenance at the Delta sites

Yassin will be visiting ElMahalla on Friday. The PM10 monitor will not be moved. However, the NOx monitors, which may be out of order may be taken to CEHM for repair. There is no money available for using the CEHM car for Alexandria inspections and Delta visits, which I find a limitation to the flexibility of site inspections.

This problem has to be discussed and solved.

#### Consumables for sequential samplers

Spare parts and consumables for the operations of sequential samplers were requested in June 2000. The request was stopped at EEAA, claiming that these

orders would have to be part of the annual request. In the meantime nothing has happened, and CEHM is about to run out of the necessary consumables and spare parts. Some are already finished.

At the EIMP staff meeting it was stated that these parts already has been ordered, which is not the case.

CEHM will place a new request at EEAA as soon as possible this week. Please do not delay the ordering process again.

#### PM10 monitor to Assyut?

The PM10 monitor for Assyut is soon ready to be shipped to the site after repair in Cairo. However, it seems that the site selected in Assyut is not well suited for advanced instruments??

The question whether we shall move the monitor back to Assyut is a question of priorities. We know that monitors will break down occasionally. If PM10 measurements in Cairo were more important than in Assyut, I would consider keeping this monitor as a backup at CEHM until new monitors are available for Cairo.

I would also consider changing the measurement site in Assyut to a sampling site, as data from this area may not be necessary on-line. We will still have this information available in the monthly reports.

The matter will have to be discussed further.

#### The backbone of a sustainable monitoring programme

From the meetings I had with the monitoring institutions this month, it has become more clear to me than ever that the backbone of the operations of the EIMP programme in the future and at present is the possibility to have a fast and flexible way to obtain the equipment and the resources necessary to operate the measurements.

There are hinders at all levels:

- A request from CEHM and from IGSR has to be placed at EEAA ahead of time
- The EEAA staff has to react immediately and not delay the process with discussions modifications, reductions etc.
- The suppliers has to react and/or order from outside immediately after the order from CEHM/EEAA has been confirmed,
- Money has to be made available without delay whenever prepayment is requested.

All these barriers have been broken during the last year, and at present the ordering of spareparts and consumables seems to be one year behind normal schedules. This will result in a total breakdown of the measurement programme within a few months.

To avoid this actions have to be taken NOW! - at all levels!



**Environmental Information** and Monitoring Programme EEAA - Danida - COWI 30 Misr-Helwan Str. Maadi, Cairo, Egypt Tel: 202 525 6442, Fax: 202 525 6467

### Staff meeting

#### **Minutes of Meeting**

Date:

25 November 2000

Place:

**EIMP Office** 

Participan Jorgen Simonsen (JFS), Ahmed Abou El Seoud (AAE),

Khaled Hamdy (KH), Erling Povelsen (ERP), Ayman El-Maazawy (AEM)

Haytham Ahmed (HAA), Al Shabrawy Mahmoud (SMI),

Lydia Kiriakos (LSK), Hossam El Shakhs (HS), Mohamed Kassem (MK),

Mohamed Ali (MS) & Mai Ahmed (MEA)

Absent

Mohamed Fathy (MF), Mohamed Zaki (MZ) & Naglaa Darwish (NMD)

Prepared LSK

Reviewed by: MF

Distributi EIMP Staff

Component	Task Description	Start Date	End Date	Person
1- Institutional Support				
	Install another hard disk for NMD's computer as it is still under warranty;	25 Nov	28 Nov	Office Automati on
	Modify the data structure on EIMP servers to allow all EIMP users to access data;	25 Nov	28 Nov	AEM
	Prepare a demo on EIMP databases;	25 Nov	28 Nov	AEM
	Prepare a chart for the new data structure and create backup folder for each user on the server;	25 Nov	28 Nov	AEM
	Working with EEIS for making the EIMP and EEIS servers visible to each other;	25 Nov	28 Nov	AEM

	Continue gathering and completing the air database system	4 Nov	For one mont	HS
	documentation; Continue following up with Ehab finalizing the tasks in his contract;	25 Nov	h 28 Nov	HS
	Continue doing the comments on the CW, Phase 2 database	25 Nov	28 Nov	MK
	system; and  Continue working in the development of CW user's manual (latest version).	18 Nov	28 Nov	AEM & MK
2- Coastal Water				
Monitoring	Continue preparing 2000/2001 contracts for Phase II, organic part;	25 Nov	28 Nov	SMI
	Follow up with NIOF & IGSR and Arab British Dynamics to deliver the equipment for	25 Nov	28 Nov	SMI
	calibration; Review the 5 <sup>th</sup> sampling campaign draft report;	25 Nov	28 Nov	SMI & Dr.Dorgh am
	Send a fax to NIOF justifying the money deducted from the last invoice of Phase II, inorganic	25 Nov	28 Nov	SMI
	part; Continue the 6 <sup>th</sup> sampling campaign for year 2000; and Have separate meetings with each of Dorgham, Mamdouh Fahmy & Samir Nasr to review Phase 1 monitoring programme.	25 Nov 25 Nov	28 Nov 28 Nov	NIOF & IGSR SMI
3- Air Pollution Monitoring				
Worldoning	Finalize preparation of CEHM	25 Nov	28	НАА
	draft contract for year 2001; Continue working in IGSR draft	25 Nov	Nov 28	НАА
	contract for year 2001; Follow up with CTS the delivery	25 Nov	Nov 28	НАА
	of the new PM10 monitors; Finish September monthly	25 Nov	Nov 28	HF
	progress report; Start preparing October monthly	25 Nov	Nov 28	HF
	progress report; and Continue preparing the daily report and providing data hourly.	25 Nov	Nov 28 Nov	НАА
4- Reference Laboratories				
Laboratories	Deliver and operate international QC software programme at CEHM;	25 Nov	25 Nov	MEA
	Submit Ain Shams draft contract for year 2001 to the management for review;	25 Nov	28 Nov	MEA

Send to EIMP the cost of shipping the multipoint flow meter to EMPA;	25 Nov	28 Nov	NIS
Collect the PM10 accessories from CTS stores;	25 Nov	28 Nov	MEA
Continue discussions about the activities that will be included in year 2001 contract; and	25 Nov	28 Nov	MEA & NIS
Check with CEHM about the results of the inter-comparison calibration of gas cylinders.	25 Nov	28 Nov	MEA

# Cairo University Center for Environmental Hazard Mitigation



# جامعة القاهرة مركز الحد من المخاطر البيئية

## DISCUSSION OF EPISONES

معالي وزيرة الدولة لشئون البيئة

السيدة الأستاذة الدكتورة / نادية مكرم عبيد الأستاذة الدكتورة / نادية مكرم عبيد الاحتورة الدكتورة المحتورة المح

تحية طيبة وبعد ...

بالإشارة للاجتماع الخاص بنظام الإنذار المبكر لنوبات تلوث الهواء بتاريخ ٢٠٠٠/٩/١٦ ودعوتكم الكريمة لمركز الحد من المخاطر البيئية – جامعة القاهرة للحضور للمشاركة بالرأي والمشورة في هذا الموضوع الحيوي أود أن أضع تحت تصرف سيادتكم الحقائق والأدلة المؤكدة لطبيعة تكون السحابة السوداء وكذلك نوبات تلوث الهواء وما يستوجبه ذلك من إجراءات الأزمة لتدعيم نظام الإنذار المبكر ليكون فعالاً وحقيقياً يعتمد عليه في اتخاذ القرارات الطارئة والتحركات السريعة لتقليل حجم المشكلة.

- بناء على القياسات اليومية والمستمرة التي يقوم كما مركز الحد من المخاطر البيئية لمستوي تلوث الهواء بالقاهرة الكبرى لصالح جهاز شئون البيئة بمشروع EIMP و CAIP وكذلك الملاحظات والمتابعة اليومية لخبراء المركز لحالة هواء القاهرة فأنه قد لوحظ بدء تكون وحدوث ظاهرة السحابة السوداء وإن كانت مازالت في مراحل أولية لم تصل بعد لحد السرؤية بسالعين المجردة ولكن يلاحظ الآن في بعض الأيام في الصباح الباكر وبعد الغسروب رائحة الدخان الناتج عن الحريق المكشوف لأي مخلفات زراعية أو غيرها . وكما هو مثبت من الرسومات البيانية المرفقة يتضح حدوث هذه النوبات من تركيزات عاليه جداً مسن 10 PM تمر فوق القاهرة وتنقشع بعدها لتعود إلى المعدلات العادية الملاحظة على مدار العام .

نلينون: ۱۲۰۸ه (۲۰۲) تلينون/فاكس: ۱۲۰۱ه (۲۰۲) الربد الألكتروني: tmacar@frcu.eun.eg ص.ب: ۵۳ الأورمان - الجيزة - الرقم الربدي: ۲۰۱۲ - جيم ع Tel: (202) 5719688 Tel/Fax: (202) 5719687 E-mail: tmacar-@frcu.eun.eg P.O. Box: 453 Al Orman - Giza - Postal Code: 12612 – Egypt

# Cairo University Center for Environmental Hazard Mitigation



# جامعة القاهرة مركز الحد من المخاطر البيئية


لهـــبوب سحابة الدخان الأسود على القاهرة في الشتاء الماضي بتاريخ ٩٩/١١/٢١ والذي يشبب بـــرؤي العين مصدر وكيفية حدوث هذه السحابة السوداء وكونما قادمة من خارج القاهـــرة واخـــتلافها تماماً عن طبيعة التلوث اليومي الذي تعاني منه القاهرة نتيجة المصادر الداخلية بالعاصمة.

# ومما سبق عرضه يتضح الآتي :-

- أن نظام الإناد المبكر كما هو مصمم حالياً والذي يعتمد على ناتج PM10 لثلاث مطات فقاط داخل القاهرة الكبرى لن يكون قادراً على التنبؤ بمثل هذه النوبات من السحب السوداء التي تمر على سماء العاصمة قادمة من مصدر خارجي. بل هو قادر فقط على التنبؤ بمستويات التلوث داخل العاصمة نتيجة المصادر الداخلية وبناء على التغيرات المناخية أما عند حدوث ظروف خارجية بعيدة عن حدود هذه الثلاث محطات فلا يكون قادراً على التنبؤ بمستويات التلوث التي ستتأثر بقدر هائل بهذه المتغيرات الخارجية الواقعة خارج حدود القاهرة ولن يكون كافياً وقتها إضافة معامل ثابت لزيادة هذه التركيزات كما هو متبع الآن في عمل النظام لأن هذا الثابت متغير بنسب كبيرة جداً حسب طبيعة النوبة.
- ولذاك يقترح المركز تطوير هذا النظام ليضم عدد من ١٥ إلى ٢٠ محطة رصد متصل السلم 10 توزع بعناية فائقة باستخدام احدث طرق نظم المعلومات الجغرافية لتغطي اتجاهات الرياح القادمة للقاهرة وعلى أبعاد متفاوتة خارج العاصمة لتكون بمثابة محطات إنذار مبكر أولي للمؤثرات القادمة من خارج حدود العاصمة ويجب وضع محطات أرصاد جوية مع كل محطة لرصد بيانات اتجاه وسرعة الرياح على الأقل . ثم ربط هذه المعلومات لحظياً بنظم المعلومات الجغرافية الذي يحدد عليها اتجاهات الرياح ونسب التلوث ومصب هذا التلوث وطريقة الذي سيؤثر فيه وبذلك يكون نظام فعال يعالج المشكلة الحقيقية

تلينون: ۱۲۰۸ه (۲۰۲) تلينون/ناكس: ۱۲۹۲۸ه (۲۰۲) البريد الألكترون: tmacar@frcu.cun.eg ص.ب: ٥٦ الأورمان - الجبزة - الرتم البريدي: ۲۰۱۲ - ج.م.ع المناورة: ۲۰۱۲ مليدي: ۲۰۱۲ - ج.م.ع المبرد: ۲۰۱۲ - El: (202) 5719688 Tel/Fax: (202) 5719687 E-mail: tmacar-@frcu.cun.eg

# Cairo University Center for Environmental Hazard Mitigation



# جامعة القاهرة مركز الحد من المخاطر البيئية

وهـــي هـــبوب ســـحابة الدخـــان من خارج القاهرة وليس تكونها داخلها وهو مثبت تماماً بالتسجيل السينمائي الحي لحدوث هذه الظاهرة والمرفق بملَّذا الخطاب .

• ما سبق هو عن طرق الرصد والتنبؤ أما عن طرق الحد والمنع فإنه يجب حظر الحرق المكشوف المكشوف تماماً في الحقول الزراعية بالدلتا طوال العام وكذلك حظر الحرق المكشوف داخل العاصمة في فصل الشتاء على الأقل ومتابعة ذلك ميدائياً بواسطة المسئولين التابعين لوزارة الزراعة والداخلية وبمساعدة الجهات الإعلامية للتوعية.

ومركز الحد من المخاطر البيئية يضع تحت رهن إشارة السيدة الوزيرة كل إمكانياته البشرية والمادية والمادية للمساهمة في وضع واختيار التصميم الأمثل والمواقع الدقيقة لمحطات التنبؤ واستحداث نظم للمعلومات الجغرافية لاستيعاب مثل هذه البيانات وتشغيل محطات التنبؤ علي مدار الساعة بصفة منتظمة ومستمرة ودقيقة كما هو عهدنا دائماً بجميع المهام المكلفة لنا من قبل سيادتكم في هذا الجال.

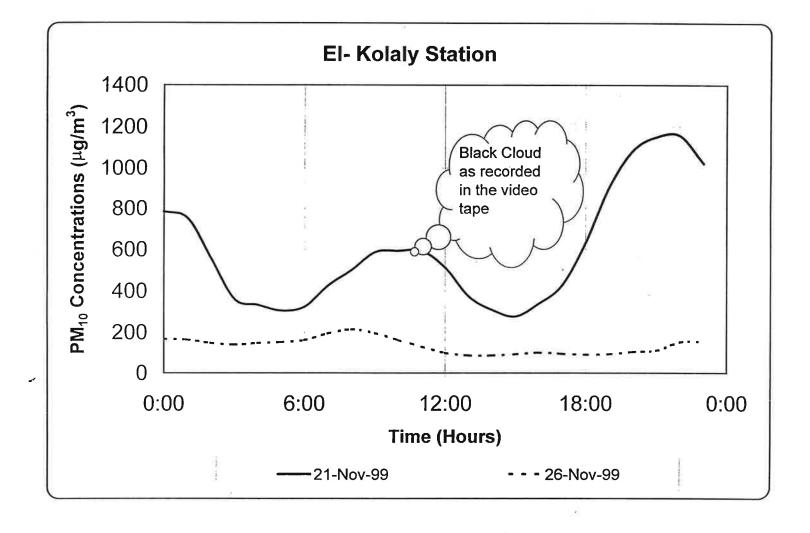
وذلك وفق توجهات معاليكم للحفاظ على البيئة النظيفة للقاهرة ومصرنا الحبيبة في ظل تطلعات الرئيس حسني مبارك المستقبلية " مصر الغد أفضل من مصر الأمس " .

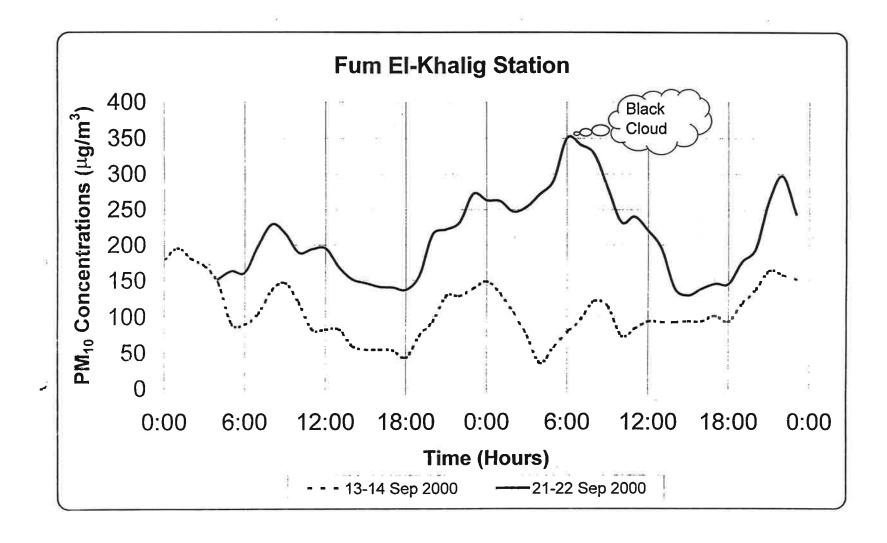
وتفضلوا معاليكم بقبول فائق الاحترام والتقدير

أ.د. يحيي السيد عبد الهادي مدير مركز الحد من المخاطر البيئية

صورة مبلغه: - أ.د. أحمد جمال رئيس قطاع نوعية البيئة

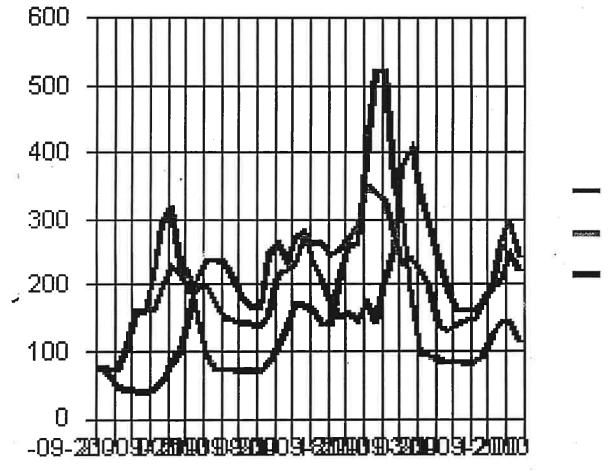
تلغون: ۱۲۹۸۸ (۲۰۲) تلغون/ ۱۲۰۱ نلغون/ناکس: ۱۲۹۱۷ه (۲۰۲) البريد الألكرون: Imaear@frcu.eun.eg ص.ب: ۵۰ الأورمان - الحجيزة - الرتم البريدي: ۲۰۲۱ - ج.م.ع Tel: (202) 5719687 Tel/Fax: (202) 5719687 E-mail: tmaear-@frcu.eun.eg P.O. Box: 453 Al Orman - Giza - Postal Code: 12612 – Egypt





21-09-2000 0:00		Fum Al-khalig_PM10	Tabbin PM10
	78	175	76
21-09-2000 1:00	73		66
21-09-2000 2:00	72		49
21-09-2000 3:00	109		42
21-09-2000 4:00	158	152	43
21-09-2000 5:00	160	163	38
21-09-2000 6:00	216	161	45
21-09-2000 7:00	294	199	57
21-09-2000 8:00	321	229	83
21-09-2000 9:00	231	216	99
21-09-2000 10:00	219	189	157
21-09-2000 11:00	151	194	215
21-09-2000 12:00	93	195	236
21-09-2000 13:00	73	168	236
21-09-2000 14:00	72	151	235
21-09-2000 15:00	72	146	211
21-09-2000 16:00	71	141	181
21-09-2000 17:00	70	140	166
21-09-2000 18:00	70	137	165
21-09-2000 19:00	85	156	248
21-09-2000 20:00	107	215	264
21-09-2000 21:00	137	222	236
21-09-2000 22:00	168	232	271
21-09-2000 23:00	168	272	280
22-09-2000 0:00	158	263	230
22-09-2000 1:00	139	262	207
22-09-2000 2:00	143	247	173
22-09-2000 3:00	217	254	151
22-09-2000 4:00	259	272	157
22-09-2000 5:00	263	291	145
22-09-2000 6:00	389	350	173
22-09-2000 7:00	520	341	140
22-09-2000 8:00	520	328	208
22-09-2000 9:00	354	280	253
22-09-2000 10:00	309	232	383
22-09-2000 11:00	175	240	406
22-09-2000 12:00	97	220	344
22-09-2000 13:00	93	195	293
22-09-2000 14:00	- 87	138	242
22-09-2000 15:00	83	129	194
22-09-2000 16:00	86		163
22-09-2000 17:00	80	145	159
22-09-2000 18:00		145	159
22-09-2000 19:00	94	176	175
22-09-2000 20:00	123	194	193
22-09-2000 21:00		263	204
22-09-2000 22:00		297	245
22-09-2000 23:00	116	244	224

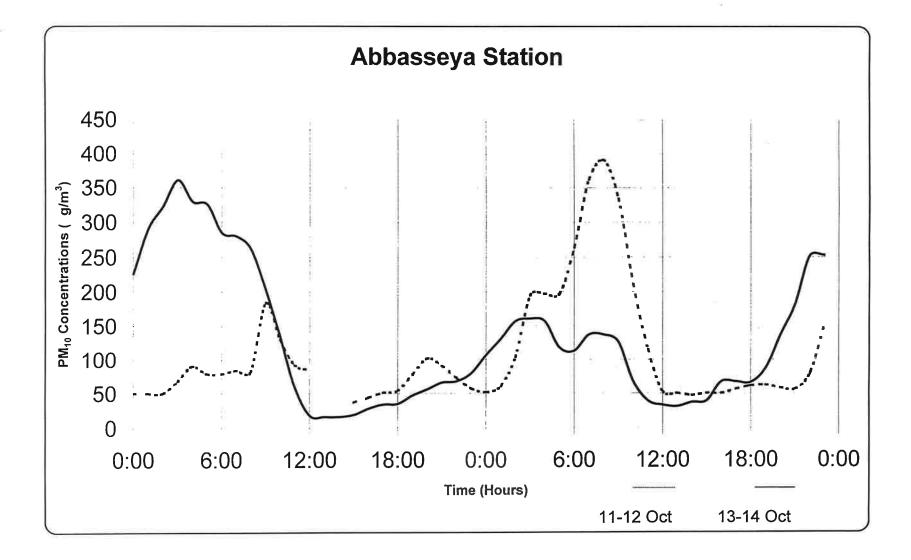
# Original Values Between 21-Sep-2000 and 22-Sep-2000 11:00:00 PM



- Abbasseya\_PM10
- --- Fum Al-khalig\_PM10
- Tabbin\_PM10

	ALL DEMAN		Abbassaus DMAA
	Abbasseya_PM10	40 40 0000 0 00	Abbasseya_PM10
11-10-2000 0:00	50	13-10-2000 0:00	227
11-10-2000 1:00	50	13-10-2000 1:00	291
11-10-2000 2:00	50	13-10-2000 2:00	323
11-10-2000 3:00	68	13-10-2000 3:00	361
11-10-2000 4:00	90	13-10-2000 4:00	330
11-10-2000 5:00	79	13-10-2000 5:00	326
11-10-2000 6:00	79	13-10-2000 6:00	285
11-10-2000 7:00	84	13-10-2000 7:00	280
11-10-2000 8:00	82	13-10-2000 8:00	262
11-10-2000 9:00	184	13-10-2000 9:00	204
11-10-2000 10:00	130	13-10-2000 10:00	135
11-10-2000 11:00	92	13-10-2000 11:00	59
11-10-2000 12:00	85	13-10-2000 12:00	18
11-10-2000 13:00	0	13-10-2000 13:00	
11-10-2000 14:00	0	13-10-2000 14:00	16
11-10-2000 15:00	37	13-10-2000 15:00	
11-10-2000 16:00		13-10-2000 16:00	
11-10-2000 17:00	- 51	13-10-2000 17:00	34
11-10-2000 18:00	54	13-10-2000 18:00	
11-10-2000 19:00	78	13-10-2000 19:00	47
11-10-2000 20:00	102	13-10-2000 20:00	56
11-10-2000 21:00	91	13-10-2000 21:00	66
11-10-2000 22:00	73	13-10-2000 22:00	68
11-10-2000 23:00	57	13-10-2000 23:00	80
12-10-2000 0:00	52	14-10-2000 0:00	107
12-10-2000 1:00	61	14-10-2000 1:00	131
12-10-2000 2:00	104	14-10-2000 2:00	157
12-10-2000 3:00	195	14-10-2000 3:00	161
12-10-2000 4:00	197	14-10-2000 4:00	157
12-10-2000 5:00	197	14-10-2000 5:00	118
12-10-2000 6:00	264	14-10-2000 6:00	113
12-10-2000 7:00		14-10-2000 7:00	137
12-10-2000 8:00	391	14-10-2000 8:00	137
12-10-2000 9:00	334	14-10-2000 9:00	126
12-10-2000 10:00	211	14-10-2000 10:00	68
12-10-2000 11:00		14-10-2000 11:00	39
12-10-2000 12:00	52	14-10-2000 12:00	33
12-10-2000 13:00		14-10-2000 13:00	31
12-10-2000 14:00		14-10-2000 14:00	
12-10-2000 15:00		14-10-2000 15:00	39
12-10-2000 16:00		14-10-2000 16:00	
12-10-2000 17:00		14-10-2000 17:00	
12-10-2000 18:00		14-10-2000 18:00	
12-10-2000 19:00		14-10-2000 19:00	
12-10-2000 20:00		14-10-2000 20:00	
12-10-2000 21:00	56	14-10-2000 21:00	
12-10-2000 22:00		14-10-2000 22:00	
12-10-2000 23:00		14-10-2000 23:00	

EIMP



1.2.6.



Environmental Information and Monitoring Programme EEAA - Danida - COWI 30 Misr-Helwan Str. Maadi, Cairo, Egypt Tel: 202 525 6442, Fax: 202 525 6467

## Memo

To: EEAA

Copy to: JFS, AAE, MF From Bjarne Sivertsen Date: 26 October 2000

# A sustainable air quality measurement programme for Cairo

Based on a meeting at EEAA on 26 October 2000 between Dr. A Gamal, Dr M Nasrallah, Dr M Labib and Mr B Sivertsen, the following first proposal for a unified air quality monitoring and sampling programme for Cairo may be presented.

The discussions included:

- The objectives
- The indicators
- Sustainability
- Sites and instruments

### The objectives

When developing an air quality monitoring programme there are many objectives to consider. In the discussions of a unified EEAA measurement programme for Cairo, we identified the following main objectives:

- 1. The data should reflect the exposure to the population of greater Cairo, and represent a basis for evaluating health impacts.
- 2. The data should adequately enable trend analyses and evaluation of changes in air pollution over time.
- 3. Some of the sites should represent specific source areas, and the data should represent input to statistical or numerical evaluations of the relative importance of different sources.
- 4. The monitoring system should enable future possibilities for performing impact assessments and optimal abatement strategy planning.

In addition some of the sites should have data available to develop and/or improve the **air pollution forecasting** system ("early warning?") for Cairo. It may even be necessary to evaluate the existing system again and repeat the statistical exercise when more and better quality data are made available.

In general it is my opinion that air pollution forecasts, especially for a complex urban area as Cairo, with sources that are changing in time and space, should be performed using GIS based source oriented numerical dispersion models linked to numerical forecast models. These systems are available.

The fourth objective mentioned above also calls for the development of dispersion models linked to an emission inventory system for Cairo. These tools are also available. The NILU developed AirQUIS system may be one of the more advanced systems available for this purpose.

#### The indicators

The selected set of environmental indicators is being used by local and regional authorities as a basis for the design of monitoring and surveillance programmes and for reporting the state of the environment.

Air quality indicators should:

- provide a general picture
- be easy to interpret
- respond to changes
- provide international comparisons
- allow development of trend analyses.

To enable a balanced interpretation of the measured data, the results should be compared to international and national air quality limit values, standards or guidelines. The guidelines, as given by for instance the World Health Organisation (WHO), US-EPA or the European Union, and EEAA in Law no. 4, include a selection of basic priority pollutants. These represent the main air pollution indicators, and include usually.

For Cairo measurements performed both by the EIMP programme and by CAIP have demonstrated that ambient concentrations of suspended particles may be the most important parameter to measure. The internationally recognised indicator for suspended dust is particles less that 10 micrometer in diameter ( $PM_{10}$ ), also referred to as thoracic particles. Experts discuss also to include limit values for PM2,5. However, presently we will select  $PM_{10}$  as our indicator.

The most important indicators in the Cairo air pollution measurement programme will thus be:

- Thoracic particles (PM<sub>10</sub>)\_
- Sulphur dioxide (SO2),
- Nitrogen dioxide (NO2) and/or NOx (nitrogen oxides),
- Ozone (O3)
- Carbon monoxide (CO).

In some sites in the greater Cairo area it may be interesting to measure total suspended particulate matter (TSP). Selected filters both for TSP and for PM<sub>10</sub> may be analysed for lead or other heavy metals. For selected days we may also collect data for hydrocarbons (VOC) to explain possible ozone episodes. Dust fall has been measured as part of the EIMP programme. These data are inexpensive and easy to obtain. Some sites should be kept as indicators for "dirty areas".

The EIMP air quality measurement programme has been designed within limited economic resources available. The measurement sites have been selected to represent different cities, areas and Governerates. The programme has thus not been able to cover all aspects of the air pollution problems in Egypt and in Cairo. For Cairo the EIMP programme has mainly been based on obtaining information about impact to the population.

Some of the indicators selected may in some areas not be fully representative for the type of pollution prevailing in this specific area. The CAIP programme has concentrated on suspended particles and lead in the greater Cairo area. To merge these two programmes may totally represent a better programme for Cairo, but I believe that it will be necessary to look at all indicators and all sites in a unified air quality programme.

### **Sustainability**

The sustainability of keeping a good quality monitoring system running for several years will be a major challenge to EEAA in the future. We have identified a few key challenges that will have to be managed, if the programme of this quality, dimension and complexity will survive more than a few months:

- Training of local experts at all levels
- Profound understanding of QA/QC, and follow up of given procedures!
- Good maintenance of equipment, support training and spareparts!
- A permanent trained staff, ensure that the important experts stay with the programme!
- Sufficient economic support at all levels!
- A good database and presentation system
- Well defined objectives and application goals

From recent meetings with the monitoring institutions (during October 2000), it has become more clear to me than ever that the backbone of the operations of the Air Quality Monitoring programme in the future and at present is the possibility to have a fast and flexible way to obtain the equipment and the resources necessary to operate the measurements.

Only concerning consumables and spareparts there are hinders at all levels:

- Request from the monitoring institutions have to be placed at EEAA ahead of time, before they run out of it.
- The EEAA staff has to react immediately and not delay the process with discussion, modifications, reductions etc.
- The suppliers has to react and/or order from outside immediately after the order has been confirmed,

• Money has to be made available without delay whenever prepayment is requested.

All these barriers have been broken during the last year, and at present the ordering of spareparts and consumables seems to be lacking one year behind normal schedules.

If this remains it will result in a total breakdown of the measurement programme within a few months.

The last point I want to stress to ensure sustainability is the payment of station field operators. The EIMP programme is about to loose experts that have been trained over 3 years, because of limited resources for paying these experts their salaries. These problems have to be looked into and solved!

#### Sites and instruments

The sites selected for a future air quality measurement programme in Cairo has to meet the objectives. The sites should represent different area types, bearing in mind that the EIMP programme is mainly designed to monitor the impact in areas where people live. For this specific objective we have to ensure that the sites cover area characteristics such as:

- Regional and background areas
- Residential areas,
- Urban city centres,
- Streets and road sides,
- Industrial areas,

.

A total of 18 sites were identified in the greater Cairo area. Not all of them are monitoring sites. We have tried to use the sites already established by CAIP and EIMP as these sites already have all necessary infrastructure such as shelters, electricity, telephone lines, air condition etc.

A few new sites have also been identified to cover the needs for forecasting, better background information and general impact in the Cairo region.

A summary of the proposed sites including site representativity and indicators (instruments) are presented in the Table and in the map. Sites for meteorological data are also indicated. Additional sampling campaigns using passive samplers the VOC samplers or other mobile equipment are not included in the table.

Based on this programme operated by EEAA the following number of instruments will be needed:

- 17 PM<sub>10</sub> monitors
- 15 SO<sub>2</sub> monitors and/or samplers
- 12 NOx monitors and/or samplers
- 6 Ozone monitors
- 2 CO monitors
- 8 TSP samplers

5 Meteorological stations; wind (speed/dir.), temp., net rad., stability, rel. hum.++.)

The  $PM_{10}$  monitors may be obtained through CAIP. There are only 4 beta gauge monitors for  $PM_{10}$  in the EIMP programme in Cairo, and these have been operated for almost 3 years.

In the EIMP programme in the greater Cairo area there is also:

- 8 SO<sub>2</sub> monitors
- 6 NOx monitors
- 3 Ozone monitors
- 2 CO monitors
- 4 TSP samplers

To develop a complete air quality measurement programme as described, several new instruments have to be procured. There are already 4 meteorological stations in the EIMP programme and at least two in CAIP. The VOC samplers available are also adequate for the sampling needed. All SO2 sites does not necessary require monitors. Some of them could be equipped with sequential samplers, which in Egypt has proven to have the highest data availability. A new generation of sequential samplers for continuous measurements of 24-h average SO2 concentrations is available on the market.

The proposed air quality monitoring and sampling programme proposed for Cairo.

		Indicators									
Site	Name	Туре	Р	s	N	0	С	т	v	м	Repr.
New	Qaliobiyya	Background	m	m		m			s	m	1,3,5
New	Teeba language school	Background	m	р	р	m	10.				1,3,5
EIMP-01	Cairo city El Qualaly.	Urban centre	m	m	m			s	s		1,2,3,4,5
EIMP-02	El Gemhoroya street	Street canyon	m	m	m		m		s		1,2,3,
EIMP-03	Abbassyia	Urban / Res.	m	m		m				m	1,2,3,4,5,
EIMP-04	Nasr City	Roadside/Res.	m	s	s						1,2,5
EIMP-05	EEAA Maadi	Residential	m	m	m						1,2,5
EIMP-06	Tabbin	Industrial	m	m	m			s		m	2,3,4
EIMP-07	Tabbin south	Industrial	s	s	s			s	s		1,2,3
EIMP-08	Fum El Khalig	Urban/road	m	m	m	m	m		s		2,4,5
EIMP-11	Giza, Cairo University.	Residential	m	m	m	m				m	1,2,4,5
EIMP-10	Shoubra el Kheima.	Industrial	m	m	m			s	s	m	2,3,4,5
New	Shoubra city.	Urban/res.	m	m	m						1,2,4,
CAIP-22	ElWaily	Industrial	m	m				s			1,2,3,5
CAIP-25	Embaba	Residential	m	m	m			s			1,2,3,4
CAIP-32	Zamalek	Residential	m	m	m	(m)					2,4,5
CAIP-33	Helwan	Residential	m	m	m			s			1,2,3,4
New	AlGiza-Badrahin	Residential	m	m	m	m		s			1,2,4,5

P = particles (PM10) m = monitor

Representative for:

S = SO2

s = sampler

1 = population exposure

N = NO2 / NOxO = ozone

p = passive sampler

2 = trend analyses

T = total suspended particles

3 = specific sources

C = carbon monoxide (CO)

4 = impact, strategy planning

V = Volotile organic comp. (VOC)

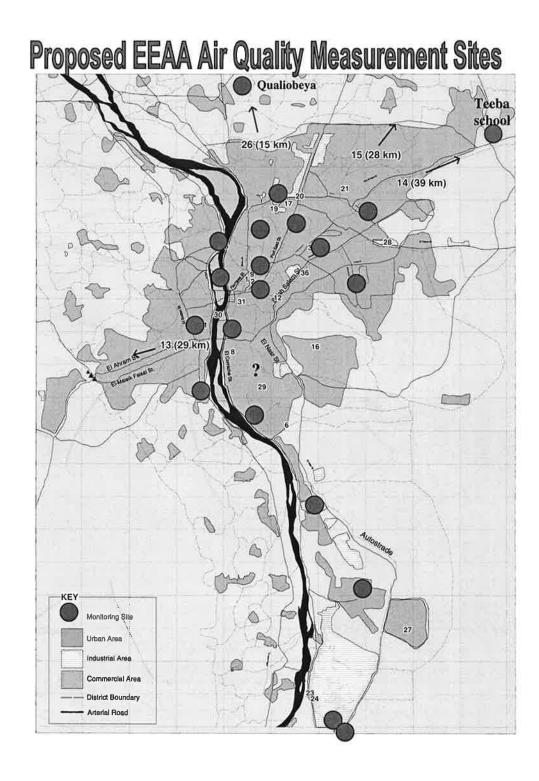
5 = forecast, early warning

M = meteorological parameters

A combination of monitors and samples will reduce the budget enough to enable the establishment of a GIS based monitoring and reporting system, which will include report generators with all necessary statistics. It may also include an emission inventory system as well as numerical dispersion models for future use.

The proposal is open for discussions. Additional measurement should in the future be related to the basic air quality measurement programme for Cairo undertaken by EEAA, based upon support from monitoring institutions trained and supported to perform the fieldwork.

EIMP NILU OR 7/2001





Environmental Information and Monitoring Programme EEAA - Danida - COWI 30 Misr-Helwan Str. Maadi, Cairo, Egypt Tel: 202 525 6442, Fax: 202 525 6467

### Memo

To: Ahmed Gamal Copy: JFS, AAE

From Bjarne Sivertsen Date: 28 October 2000

### Ozone data from Ras Mohamed

The EIMP analyses of ozone concentrations at Ras Mohamed has confirmed that this site may be of particular interest to the global tropospheric ozone network, as it has proven representative for the regional Middle East ozone levels. (see the Newsletters presented by EIMP on tropospheric ozone in Egypt). The analyses of the data, as shown in two newsletters, also shows that the quality of these data are good, and that the data seem to perfectly reflect a background regional station in the area.

The station operators have been told that UNESCO has requested data of ozone from this site. I am also aware of that the Tropospheric ozone Programme operated by WMO (World Meteorological Organization) would be interested in these data. I have been requested by the world database for stratospheric ozone research to consider this site for an ozone profile measurement site. NASA operates this programme with the database located at NILU, Norway.

If EEAA is willing to expose their most important background site, I will supply the relevant references and addresses so that these data can be made available to the international scientific community.

# Ozone levels in Egypt



23 October 2000

Newsletter #8, Air Quality, Issue 5



# The EEAA/EIMP Air Quality Monitoring Programme

A total of 42 measurement sites are being operated covering. Egypt from Damietta in the north to Aswan in south.

- 14 sites in greater Cairo

 7 sites in the Delta

 8 sites in Alexandria area

- 3 sites in Canal area

9 sites in Upper Egypt1 site in Sinai

#### The measurements cover:

- Industrial areas
   Urban areas
- Streets and road sides
- Residential areas
   Regional / background

Data are reported continuously on a daily basis and weekly to the monitoring centres at CEHM, Cairo University and at IGSR University of Alexandria.

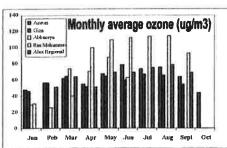
### Surface layer ozone concentrations in Egypt

The tropospheric surface layer ozone concentration varies from background areas to the big cities, it varies with the time of the year and time of day and it is modified by various emissions from human activities. The air quality limit values given for Egypt in Law no. 4 from EEAA are exceeded especially during the summer season and at daytime.

The ambient concentrations of tropospheric ozone are measured by the EIMP programme at five sites covering the whole of Egypt. Regional background measurements are undertaken at Ras Mohamed at the southern tip of the Sinai Peninsula. The sites at Cairo University in Giza and at Abbaseya in the north eastern parts of Cairo represent kilometre scale urban areas away from local sources, while the sit at Aswan is located close to the city centre and at a lower latitude. The site in Alexandria is clearly influenced by NOx emissions from traffic in the city. The site seems to be inside the urban boundary layer even if the station is located at the roof of the IGSR building 25 m above the surface

Ozone measurements at the Sinai background site show a significant annual variation with typical winter averages of about 30 µg/m³ and summer averages of around 110 µg/m³. The other sites also show annual variations in ozone, but less profound. The typical ranges between winter and summer levels at regional urban sites are from 40 to 80 µg/m³.

Diurnal variations in ozone concentrations also depend upon the season and location. The summer season night-time averages ranges from 30



200 µg/m³ measured as a one hour average, 120 µg/m³ as a 8 hour average. The one hour average was exceeded

The one hour average was exceeded less than 1 % of the time at 3 sites.

The 8 hour average limit, however,

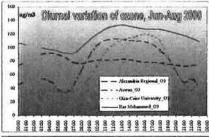
was exceeded more frequently, as the relatively high ozone concentrations during the summer season seem to last for several hours. At Ras Mohamed the 8 hour average was exceeded during 33.2% of the time, at Abbaseya 13.2 % of the time and at Giza and Aswan about 4 % of the time during 3 summer months 2000.

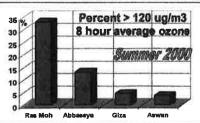
μg/m³ at urban sites to almost 100 μg/m³ at the background sites. The highest concentrations are found from mid-day to afternoon, when the background concentrations reach about 140 μg/m³ as an average for June, July and August. The highest afternoon concentrations at Giza and Aswan are somewhat less; about 120 μg/m³.

Measurements inside the city cen-

tre of Alexandria show a very different diurnal pattern as NOx emissions from traffic in the city being transformed to NO<sub>2</sub> by the use of ozone. Due to the short transport time from the sources to the site, the ozone levels become much lower at this site at day-time.

The air quality limit values given for Egypt in law no. 4 from EEAA are occasionally exceeded. The limit values are





The EIMP is implemented by the Egyptian Environmental Affairs Agency (EEAA) with support from the Danish International Development Assistance (DANIDA)

# Urban Ozone in Egypt



24 October 2000

Newsletter #9, Air Quality, Issue 6



The EEAA/EIMP Air Quality Monitoring Programme

A total of 42 measurement sites are being operated covering Egypt from Damietta in the north to Aswan in south:

- 14 sites in greater Cairo

 7 sites in the Delta

- 8 sites in Alexandija area

- 3 sites in Canal area

9 sites in Upper
Egypt
1 site in Sinai

The measurements cover:

- Industrial areas
- Urban areas
- Streets and road sides
- Residential areas
- Regional / background

Data are reported continuously on a daily basis and weekly to the monitoring centres at CEHM Cairo University and at IGSR University of Alexandria

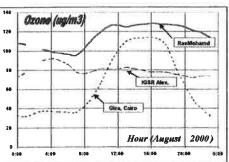
### Ozone on urban area

Ozone is created and consumed within the urban areas of Egypt as revealed in the EIMP data from sites such as IGSR in Alexandria and Giza in Cairo. The man made sources of NOx, especially from traffic, will break down the ozone, while the same NOx together with hydrocarbons and sunlight will create ozone on a larger scale. The latter process takes much more time than the NO to NO<sub>2</sub> conversion with ozone. This is the reason why we see large differences in the ozone levels dependent upon the exact location of the measurement site. As long as ozone is available and NO emissions occur from the traffic, large NO<sub>2</sub> concentrations will be found inside the city instead of ozone.

Ambient tropospheric ozone concentrations are modified by the activities inside the urban areas. A typical example from Egypt can be seen from data collected inside the urban boundary layer of Alexandria. Even if this site is placed on top of the IGSR building, about 25 m above the surface, the NOx emissions from traffic along the nearby streets are feeding on the background ozone concentrations and reducing these.

Normally, the highest ozone concentrations are found in the summer season, and from midday until the afternoon. At the background station at Ras Mohamed, a site that is not influenced by local NO emissions, located at the southern tip of Sinai, the nighttime minimum concentration was somewhat less than 100 µg/m³ as an average in August 2000. The highest afternoon concentration was about 130 µg/m³.

At the urban IGSR site the highest night time concentration, 90 µg/m³, almost reached the Ras Mohamed background level, as the air is transported from the Mediterranean Sea without much influence by NOx emissions. During day-time, however, when the vertical mixing over the city as well as the emissions of NOx increase, the ozone level will be reduced and will stabilize at a



low level of about 80 µg/m³. The reason is the fast reactions of NO to NO<sub>2</sub> using the available ozone.

The diurnal pattern here different and from what happens at the regional urban site of Giza in southwestern Cairo. This site reached a very low night time minimum of less than 40 µg/m³, because of traffic activities and various human domestic sources creating NOx feeding on the ozone to form NO<sub>2</sub> under a stable inversion layer near the surface.

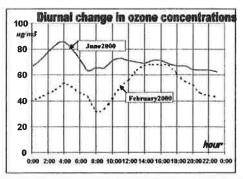
In the afternoon the measurements at Giza reach high ozone concentrations, averaging more than 110 µg/m³, due to formation of ozone in the greater Cairo area due to emissions of NOx and VOC powered or influenced by sun

light. These reactions are much slower than the NO to NO2 conversion, and a longer transport and reaction time is needed to see this effect.

In the Alexandria area these reactions may also take place, but the high concentra-

tions will in these cases be found several kilometers south and south east of Alexandria in the Delta.

There is also a large difference in wintertime and summer time variations or levels in Alexandria. This has to be explained by a combination of source strengths, which is largest in the summer season, as there are much more cars in the area at this time, as well as the height and the strength of the urban mixing layer height.



The EIMP is implemented by the Egyptian Environmental Affairs Agency (EEAA) with support from the Danish International Development Assistance (DANIDA)



# Norwegian Institute for Air Research (NILU) P.O. Box 100, N-2027 Kjeller – Norway

REPORT SERIES	REPORT NO. OR 7/2001	ISBN 82-425-1243-4						
SCIENTIFIC REPORT		ISSN 0807-7207						
DATE 26 January 2001	SIGN. Dysin Hw	NO. OF PAGES	PRICE 186					
TITLE		PROJECT LEAD	15					
Environmental Information and Mo Air Quality Monitoring Componen		Bjarne Sivertsen						
Mission 19 Report		NILU PROJECT NO.						
AUTHOR(S)		CLASSIFICATIO	6013 ON *					
Bjarne Sivertsen			A					
		CONTRACT REI						
ABSTRACT The nineteenth mission to Egypt or programme auditing, QA/QC proceproduced and presented. Training it Results from evaluations at EEAA	ABSTRACT The nineteenth mission to Egypt on the DANIDA EIMP programme included further training monitoring programme auditing, QA/QC procedures and reporting. Monthly and Quarterly air quality data reports were produced and presented. Training in QA/QC operations and reporting was given to the Monitoring Laboratories. Results from evaluations at EEAA were reported in Newsletters. Discussions concerning the future air quality measurement programme for Cairo were reported.							
NORWEGIAN TITLE	-							
Overvåkingsprogram for luftkvalite	et i Egypt							
KEYWORDS								
Air Quality	Monitoring	Trai	ning					
ABSTRACT (in Norwegian)								

<sup>\*</sup> Classification

Unclassified (can be ordered from NILU)  $\boldsymbol{A}$ 

В Restricted distribution

CClassified (not to be distributed)