Health & Ecological Risk Assessment

Common Eider and Herring Gull as Contaminant Indicators of Different Ecological Niches of an Urban Fjord System

Helene Thorstensen, \dagger Anders Ruus, \dagger ‡ Morten Helberg, \S Kine Bæk, \ddagger Ellen Katrin Enge,|| and Katrine Borgå* \dagger

†Department of Biosciences, University of Oslo, Oslo, Norway ‡Section for Marine Pollution, Norwegian Institute for Water Research, Oslo, Norway §Department of Teacher Education, Østfold University College, Halden, Norway ||Department of Environmental Chemistry, Norwegian Institute for Air Research, Kjeller, Norway

ABSTRACT

Seabirds like gulls are common indicators in contaminant monitoring. The herring gull (Larus argentatus) is a generalist with a broad range of dietary sources, possibly introducing a weakness in its representativeness of aquatic contamination. To investigate the herring gull as an indicator of contamination in an urban-influenced fjord, the Norwegian Oslofjord, we compared concentrations of a range of lipophilic and protein-associated organohalogen contaminants (OHCs), Hg, and dietary markers in blood (n=15), and eggs (n=15) between the herring gull and the strict marine-feeding common eider (Somateria mollissima) in the breeding period of May 2017. Dietary markers showed that the herring gull was less representative of the marine food web than the common eider. We found higher concentrations of lipophilic OHCs (wet weight and lipid weight) and Hg (dry weight) in the blood of common eider (mean \pm SE Σ PCB = 210 \pm 126 ng/g ww, 60 600 \pm 28 300 ng/g lw; mean Hg = 4.94 ± 0.438 ng/g dw) than of the herring gull (mean \pm SE Σ PCB = 19.0 ± 15.6 ng/g ww, 1210 ± 12.0 1510 ng/g lw; mean $Hg = 4.26 \pm 0.438$ ng/g dw). Eggs gave opposite results; higher wet weight and lipid weight OHC concentrations in the herring gull (mean \pm SE Σ PCB = 257 \pm 203 ng/g ww, 3240 \pm 2610 ng/g lw) than the common eider (mean \pm SE Σ PCB = 18.2 \pm 20.8 ng/g ww, 101 \pm 121 ng/g lw), resulting in higher OHC maternal transfer ratios in gulls than eiders. We suggest that the matrix differences are due to fasting during incubation in the common eider. We suggest that in urban areas, herring gull might not be representative as an indicator of marine contamination but rather urban contaminant exposure. The common eider is a better indicator of marine pollution in the Oslofjord. The results are influenced by the matrix choice, as breeding strategy affects lipid dynamics regarding the transfer of lipids and contaminants to eggs and remobilization of contaminants from lipids to blood during incubation, when blood is drawn from the mother. Our results illustrate the benefit of a multispecies approach for a thorough picture of contaminant status in urban marine ecosystems. Integr Environ Assess Manag 2020;00:1–12. © 2020 The Authors. Integrated Environmental Assessment and Management published by Wiley Periodicals LLC on behalf of Society of Environmental Toxicology & Chemistry (SETAC)

Keywords: Persistent organic pollutants Common eider Herring gull Environmental monitoring Mercury

DOI: 10.1002/ieam.4340

INTRODUCTION

Human activities have introduced contaminants to ecosystems worldwide, resulting in the need to monitor for contamination status as part of environmental assessment and management programs (Furness and Camphuysen 1997; Elliott and Elliott 2013). In coastal marine ecosystems, seabirds have been used as indicators of contamination high

This article contains online-only Supplemental Data.

* Address correspondence to katrine.borga@ibv.uio.no

Published 14 September 2020 on wileyonlinelibrary.com/journal/ieam.

This is an open access article under the terms of the Creative Commons Attribution-NonCommercial License, which permits use, distribution and reproduction in any medium, provided the original work is properly cited and is not used for commercial purposes.

in the food web due to biomagnification of recalcitrant contaminants with increasing trophic position (Fisk et al. 2001; Tomy et al. 2004). It is important that species selected for this role represent the monitored ecosystem (Baert et al. 2013; Elliott et al. 2015). In addition to diet, interspecies differences in physiology and life history traits affecting energy allocation, remobilization of contaminants, and elimination processes affect contaminant concentrations (Borgå et al. 2004; Hitchcock et al. 2019a).

The herring gull (Larus argentatus) has been commonly used as an indicator species of contaminants in aquatic ecosystems due to its high trophic position and wide distribution (Hebert et al. 1999; De Solla et al. 2016; Gewurtz et al. 2016). The gull has been used in the Great Lakes monitoring program, where more than 40 years

of contaminant monitoring has provided important information about spatial and temporal contaminant trends, in addition to insights in the use of aquatic birds as monitoring species (Norstrom et al. 1978; Hebert et al. 1999; De Solla et al. 2016). The herring gull has also been included in European contaminant monitoring, such as studies of the German Environmental Specimen Bank, and the Norwegian Environmental Contaminants in an Urban Fjord program (Koschorreck et al. 2015; De Solla et al. 2016; Ruus et al. 2019).

The herring gull is a widely distributed species found in inland and coastal areas of north eastern North America, western Europe, and central Asia (Morris et al. 2003; Olsen 2010), making comparisons of studies across a wide selection of habitats and areas possible. It is an opportunistic species, and it is found in a range of environments, from remote to coastal and terrestrial areas. The herring gull can adapt to feeding in urban environments and is often known to individually specialize on specific diets (Morris et al. 2003; Hebert et al. 2009; Coulson 2015). The herring gull may feed from aquatic, terrestrial, and anthropogenic sources, and dietary items can include fish and aquatic invertebrates, small mammals and birds, plant material and terrestrial invertebrates, and anthropogenic leftovers and waste (Ewins et al. 1994; Morris et al. 2003). Therefore, in urban marine ecosystems, the contaminant status of the herring gull might reflect sources other than the marine food web (Davis et al. 2015).

The common eider (Somateria mollissima) is a marine benthic-feeding diver, and it is considered a midtrophic predator, preying mainly on mollusks and other invertebrates (Larsen and Guillemette 2000; Houle et al. 2017). Because of its marine diet, the common eider is expected to serve as a good representative of contaminant exposure in the marine food web (Fenstad et al. 2016), although this is as a benthic midtrophic level feeder, not of the same part of the food web as the mainly fish-eating herring gulls. In Europe, the species has been used as a contaminant indicator for example in the Baltic Sea and the Norwegian coast (Huber et al. 2015; Fenstad et al. 2016). In North America, the common eider and other sea ducks have been long used as contaminant indicators, particularly focusing on metals such as Hg (Vermeer and Peakall 1979; Elliott and Martin 1998; Mallory et al. 2004; Wayland et al. 2005). Although common eiders have low concentrations of POPs compared to other marine bird species (Mallory et al. 2004), it is an accurate indicator of metals, and the importance of studying contaminant levels in the species has been documented (Mallory et al. 2004, 2017; Wayland et al. 2005). The common eider has a circumpolar distribution, with subspecies breeding in areas in the Arctic and boreal zones, although it is not as widely distributed as the herring gull (Cramp 1977; Canadian Wildlife Service 1986). Its habitat ranges from remote sites to urban areas. In several areas, common eider populations decline. In heavily polluted sites, contaminants have been identified as potential

contributors to population declines (Franson et al. 2002; Wayland et al. 2003; Matson et al. 2004).

In addition to the choice of species, the choice of matrix is important when designing monitoring studies. Blood and eggs are commonly used as matrices in contaminant monitoring, as their sampling is relatively noninvasive to the adult population, and it is therefore preferred over other destructive sampling methods such as that of liver or brain tissue (Henriksen et al. 1998; De Solla et al. 2016). Blood as a matrix reflects recent exposure to contaminants, and will therefore vary with time since the last feeding and remobilization from other tissues such as stored lipids (Henriksen et al. 1998). Eggs of seabirds have been widely used and studied in contaminant monitoring, and they are recognized as an efficient monitoring matrix (Mineau et al. 1984; Focardi et al. 1988; Morrissey et al. 2010). Egg production reflects the maternal transfer of contaminants from the reproducing mothers to the eggs, and the eggs can reflect female contaminant levels at the time of, or before, egg production (Verreault et al. 2006). As a result, contaminants in eggs can originate from contamination at the breeding site and at the overwintering site (Hitchcock et al. 2019a). Avian maternal transfer of contaminants vary with several factors, including contaminant properties and life history factors such as migration and lipid dynamics (Verreault et al. 2006).

The contaminants' physicochemical properties affect the toxicokinetics and body distribution, resulting in different partitioning of contaminant groups in the tissues and organs. Matrix composition thus influences contaminant occurrence and the effectiveness of monitoring. For example, lipophilic contaminants accumulate in lipid-rich tissues, such as egg yolk, whereas protein-associated contaminants accumulate in protein-rich tissues such as blood, muscle, and liver (Braune and Norstrom 1989; Jones et al. 2003). Thus, the relative composition of contaminants found in blood, and transferred to eggs, is dependent on a compound's affinity for different matrices (Verreault et al. 2006). Furthermore, species differences in tissue distribution and dynamics of lipids can lead to interspecies differences in contaminant occurrence in the same matrix. For example, differing maternal investment and lipid content in the eggs of 2 species can result in different transfers of contaminants from mother to egg (Hitchcock et al. 2019a).

The Oslofjord is a fjord in south eastern Norway surrounded by areas with high population densities, including the capital Oslo in the inner fjord. The inner Oslofjord ecosystem has since 2013 been monitored through the program Environmental Contaminants in an Urban Fjord (Urbanfjord) (Ruus et al. 2019). Water, sediments, and selected organisms representing the marine food web are sampled yearly and analyzed for a range of legacy and emerging environmental contaminants. In addition to marine fish and invertebrates, the sampled biota includes herring gull blood and eggs. The measured contaminants include legacy lipophilic organohalogen contaminants (OHCs) such as the polychlorinated biphenyls (PCBs) and polybrominated

biphenyl ethers (PBDEs), and emerging nonlipophilic OHCs such as the perflourinated and polyfluorinated substances (PFASs), in addition to Hg.

The aim of the present study is to examine the suitability of the herring gull and common eider as indicator species of the contamination status of the marine food web in the urban inner Oslofjord, and how these species might best be used in environmental monitoring in northern areas. This was addressed by comparing concentrations of organohalogen contaminants and Hg in birds sampled from the inner Oslofjord during the breeding season in May 2017, in relation to trophic niche and position in the marine food web as reflected by stable isotope ratios of C and N; δ^{13} C and $\delta^{15}N$. To evaluate the birds' representativeness of the marine food web, stable isotopes were also analyzed in a range of marine species representing the inner Oslofjord ecosystem. A matrix comparison of contaminant concentrations in blood and eggs of both bird species was done by evaluating the differences in maternal transfers and considering reproductive physiology. We expected the 2 bird species to belong to different food webs, with a more marine dietary signal in the common eider, and a more terrestrially influenced signal in the herring gull, due to opportunistic feeding. Because of the accumulation of organohalogen contaminants in marine food webs, we expected to find higher concentrations in the common eider. However, we also expected contaminant findings to be influenced by matrix nutrient content and reproductive physiology.

MATERIALS AND METHODS

Study areas and field procedures

The Norwegian capital Oslo is located in the inner Oslofjord, in south eastern Norway at 59°54′N, 10°44′E (see Supplemental Data Figure S1). The Oslofjord is an urban, populated, and polluted area, with a human population of approximately 1.6 million living near the fjord. Decades of emissions from industry and other human impacts such as runoff from agriculture, traffic, marine activities, and sewage have resulted in a marine ecosystem affected by both organic and inorganic contaminants (Ruus et al. 2019). The Oslofjord is affected both by emerging contaminants originating from current urban activities and by legacy contamination from diffuse sources, for example mobilized from the sediments and transported from the terrestrial environment with stormwater (Skarbøvik et al. 2014). The inner fjord is connected to the coastal area Skagerrak by a narrow sound at Drøbak, where a sill depth of 20 m limits the water exchange (Staalstrøm and Røed 2016).

Along with competition for habitats and resources in marine areas, gull species including the herring gull are known to feed in cities and agricultural lands. The common eider has also moved from more coastal habitats into fjords (Systad et al. 2007). The inner Oslofjord supports several seabird colonies in close association with human activities (Bergan and Andersen 2017). The colonies include the

herring gull and common eider as important species. The herring gull population was increasing until 2001, and has since seen a decreasing trend (Bergan and Andersen 2017). While some individuals migrate south to areas around the North Sea in winter, others overwinter in Norway (Systad et al. 2007). The common eider population has been increasing since the 1990s (Bergan and Andersen 2017), and it is known to overwinter in Norway (Systad et al. 2007).

Blood and eggs of herring gull (n = 15) and common eider (n = 15) were collected from colonies in the Inner Oslofjord during the incubation period in May 2017, approximately 3 weeks after egg laying. The herring gulls were caught using walk-in traps placed over the nests. As the gull entered the trap the door closed, leaving the bird trapped on its nest, ensuring that the sampled egg belonged to the sampled female. Both male and female herring gulls incubate the eggs, but blood samples were only collected from females. Common eider females were caught using hand nets on the nests. For both species, measurements of head length, wing length, and body weight were registered. The sex of the birds was determined based on plumage (eiders) or head length (herring gulls). A blood sample (5 mL) was drawn from the branchial vein of females using a syringe flushed with heparin, and eggs were collected from the female's nest. The eggs were frozen as quickly as possible after collection. The permit for bird sampling was granted by the Norwegian Food Safety Authority (FOTS id 12394), and sampling was performed following the Norwegian Animal Welfare Act. In addition, marine organisms representing the Inner Oslofjord food web were sampled: polychaetes, krill (Euphausiacea), prawn (Pandalus borealis), blue mussel (Mytilus edulis), herring (Clupea harengus), and cod (Gadus morhua). Collections of the marine food web species were done from the R/V Trygve Braarud, using a van Veen grab for polychaetes, a fry trawl for krill, benthic trawl for prawns, hand picking, rake or snorkeling for mussels, and trawl for herring and cod. Further details on this sampling are described in the report Environmental Contaminants in an Urban Fjord 2017 (Ruus et al. 2019). The polychaetes constituted several species (see Supplemental Data Table S1). The muscle of 15 cod was sampled for individual analysis, and for all of the other marine organisms, material for 3 pooled samples was collected (see Supplemental Data Table S2).

Sample preparation and contaminant analyses

Details of all the analyses and quality assurance can be found in the Supplemental Data. Briefly, eggs were visually classified according to their level of development and homogenized at the Norwegian Institute for Water Research (NIVA), Oslo, Norway. Homogenized eggs and whole blood samples were individually analyzed for concentrations of lipophilic OHCs and Hg at the Norwegian Institute of Air Research (NILU), and PFAS at NIVA. In total, 97 compounds were targeted in the chemical analysis. The lipophilic OHCs were extracted using cyclohexane and acetone solvents and 2 silica columns and cleaned using a sulfuric acid rinse. For

instrumental analysis, a gas chromatography high resolution mass spectrometer (Waters Autospec) was used. The Hg was extracted and cleaned using supra pure nitric acid and digested at high pressure and temperature in a microwavebased digestion unit (UltraClave, Milestone, Italy). An Agilent 7700x inductively coupled plasma mass spectrometer (ICP-MS) was used for instrumental analysis. The PFASs were extracted using acetonitrile before dilution with an ammonium acetate buffer. Instrumental analysis was performed using acquity ultra-performance liquid chromatography (UPLC) connected with a mass spectrometer (Waters, XEVO G2-S QTOF). The lipid content of the samples was determined gravimetrically at NILU using cyclohexane and acetone (3:1) solvent. Analyses were performed according to accredited methods, using recovery standards, blanks, and limits of detection (LODs). The NILU lab is accredited for the analysis of PCBs by Norwegian Accreditation (ISO/IEC 17025). For the PBDEs, the same quality assurance procedures as for the accredited compounds were applied. The NIVA's laboratory is accredited by Norwegian Accreditation ISO/IEC 17025. The NIVA lab is not accredited for these particular compounds, but documentation, preparation, analysis, and calculations are performed in accordance with accredited methods.

Included contaminants

The LOD was defined as 3 standard deviations of the mean blank response. Prior to statistical analyses, contaminants with fewer than 75% (PCBs and PBDEs) or 70% (PFAS) of the values above the detection limit were removed, and nondetects in remaining contaminants were replaced by β distribution multiple imputation ($\alpha = 5$ and $\beta = 1$) (Helsel 2010). For lipophilic OHCs, 28 congeners were included (out of 67), and for PFAS, 6 of 29 analyzed contaminants were included (see Supplemental Data Figure S2). Data treatment was performed using R v.3.4.2 (R Core Team 2017), and the Vegan package v.2.5-6 (Oksanen et al. 2018) for multivariate analyses.

Dietary descriptors and body condition

All of the samples (whole blood and eggs of both bird species, and all marine food web organisms) were analyzed for stable isotopes of C (δ^{13} C) and N (δ^{15} N) at the Institute for Energy Technology (IFE). Samples were combusted in a Eurovector EA3080 elemental analyzer and separated on a 2 m Poraplot Q gas chromatography column. The N₂ and CO₂ were transferred directly to a Horizon Isotope Ratio Mass Spectrometer (IRMS) from Nu-instruments for determination of the isotopic ratios of 13 C/ 12 C and 15 N/ 14 N. The lipid was not extracted before the stable isotope analysis.

The 13 C fraction is depleted in the C found in the lipids, resulting in more negative δ^{13} C values in the lipid-rich tissue (DeNiro and Epstein 1977). This is in particular an issue in matrices where the C-to-N ratio is greater than 3.5 (Post et al. 2007). The mean C-to-N ratio was 7.21 for herring gull eggs, and 9.93 for common eider eggs. To investigate the

impact of the differences in lipid content between the eggs of the herring gull and the eggs of the common eider on the species comparison, the $\delta^{13}C$ egg data was corrected for lipid content using the C-to-N ratio, according to the model of Elliott et al. (2014) for whole egg homogenate. The lipid correction slightly decreased our $\delta^{13}C$ in both species, but it did not alter the interpretation of the results (see Supplemental Data Figure S3). Because of this, and that the algebraic lipid correction of the $\delta^{13}C$ values is not always consistent (Elliott et al. 2014), the uncorrected values were used in the final evaluation of the ecological niche. Because of the low C-to-N ratio (Table 1), the lipid correction was not investigated regarding $\delta^{13}C$ in the blood.

As a measure of the individual bird's body condition, and to control for variation in body size among individuals, a body condition index (BCI) was calculated using a residual index method (Jakob et al. 1996). The BCI was expressed as standardized residuals of the points in a linear regression of head length (herring gull) and wing length (common eider) against mass. Head length and wing length were chosen as parameters based on Pearson correlation tests, and standardized residuals were used to ensure comparability between the species even though different body structures were used. Full details on the BCI calculations can be found in the Supplemental Data.

Data analyses

Differences between the concentrations of contaminant groups in the blood and eggs of herring gull and common eider were assessed using Welch's t-test. All of the lipophilic OHCs were tested together as a group, on both wet weight and lipid weight bases, and the PFASs together as another group on a wet weight basis. Multivariate analysis by ordination was used to identify the interrelationships among response variables, contaminant concentrations, and associations to explanatory variables. The PCB congeners were grouped in homologue groups according to chlorination degree. The full set of explanatory variables included were δ^{13} C, δ^{15} N, BCI, lipid content, and species for blood, in addition to egg weight and egg stage for eggs.

To identify the differences between species, multivariate analysis was performed for the matrices separately, and for lipophilic and nonlipophilic compounds separately. A biplot of a principal component analysis (PCA) was used to identify the structure in logarithmic contaminant concentrations between species. As the lipid content was a significant explanatory variable, and to control for the effect of lipid content on the lipophilic compounds, PCAs were done with and without lipid as a covariable for the lipophilic OHCs. To determine the relationships to, and explanatory power of, explanatory variables, multivariate forward model selection and variance partitioning using Monte-Carlo permutation tests in redundancy analysis (RDA) was performed. The explanatory power of a constrained component was expressed as the model inertia (RDA) divided by the total inertia of the unconstrained model (PCA). Maternal transfer factors were calculated as logarithmic ratios of the mean wet weight

Table 1. Explanatory variables (body condition index, egg stage, egg weight, lipid content, δ^{13} C, δ^{15} N, and C-to-N ratio) and contaminant concentrations (wet weight (ng/g) for OHCs, dry weight (ng/g) for Hg) in blood and eggs of herring gull and common eider

			Herring gull	gull					Comr	Common eider		
		Blooda			Egg ^b			Blooda			Eggb	
	$Mean^c \pm SD^c$	Median ^c	Range	$Mean^c \pm SD^c$	Median ^c	Range	Mean ^c ± SD ^c	Median ^c	Range	$Mean^c \pm SD^c$	Median ^c	Range
BCI	-0.030 ± 1.04	0.044	-1.63-2.39	I	1	I	0.010 ± 1.02	0.017	-1.72-1.89	I	I	1
Egg stage	I	I	I	3.26 ± 1.09	4	1–5	I	I	I	2.46 ± 1.18	7	1–4
Egg weight ^d	I	I	l	78.6 ± 10.6	79.9	61.8–97.7	I	I	I	105 ± 8.17	106	91.2–119
Lipide	2.28 ± 1.51	2.00	0.60-5.30	8.01 ± 1.20	7.90	5.92–9.97	0.38 ± 0.25	0.35	0.14-1.25	18.4 ± 1.20	18.1	16.9–21.0
8 ¹³ C ^f	-24.4 ± 0.351	-24.3	-25.1-24.0	-25.7 ± 0.771	-25.8	-26.9-24.6	-20.7 ± 1.41	-21.0	-22.5-18.1	-21.2 ± 0.951	-22.4	-23.39.78
$\delta^{15}N^{f}$	8.44 ± 0.725	8.41	7.39–10.1	8.91 ± 1.08	8.93	6.92–10.8	12.4 ± 0.61	12.4	11.1–13.6	12.6 ± 0.811	12.4	11.4–14.3
C-to-N ratio	4.09 ± 0.596	3.93	3.41–5.30	7.21 ± 1.54	7.41	3.97–9.10	4.44 ± 0.692	4.62	3.55-5.85	9.93±0.588	9.78	9.21–11.5
HCB ⁹	0.422 ± 0.314	0.300	<lod-1.27< td=""><td>3.66 ± 2.61</td><td>2.52</td><td>0.72-9.35</td><td>2.92 ± 0.72</td><td>2.95</td><td>1.80-4.17</td><td>0.246 ± 0.118</td><td>0.2</td><td>0.10-0.42</td></lod-1.27<>	3.66 ± 2.61	2.52	0.72-9.35	2.92 ± 0.72	2.95	1.80-4.17	0.246 ± 0.118	0.2	0.10-0.42
∑triCB ⁹	0.087 ± 0.051	0.062	<lod-0.240< td=""><td>1.04 ± 1.38</td><td>0.600</td><td>0.13–5.75</td><td>1.89 ± 0.995</td><td>1.63</td><td>0.88-4.11</td><td>0.156 ± 0.112</td><td>0.12</td><td><lod-0.48< td=""></lod-0.48<></td></lod-0.240<>	1.04 ± 1.38	0.600	0.13–5.75	1.89 ± 0.995	1.63	0.88-4.11	0.156 ± 0.112	0.12	<lod-0.48< td=""></lod-0.48<>
∑tetraCB ⁹	1.55 ± 1.63	0.940	<lod-6.18< td=""><td>15.8 ± 19.5</td><td>8.93</td><td>0.61–65.3</td><td>18.3 ± 12.3</td><td>13.2</td><td>7.25–49.1</td><td>2.17 ± 2.46</td><td>1.19</td><td>0.51–9.68</td></lod-6.18<>	15.8 ± 19.5	8.93	0.61–65.3	18.3 ± 12.3	13.2	7.25–49.1	2.17 ± 2.46	1.19	0.51–9.68
∑pentaCB ⁹	3.75 ± 2.88	2.81	<lod-10.1< td=""><td>53.4 ± 54.4</td><td>38.2</td><td>3.6–213</td><td>54.9 ± 34.1</td><td>46.3</td><td>22.1–137</td><td>4.18 ± 4.96</td><td>2.48</td><td>0.79–19.0</td></lod-10.1<>	53.4 ± 54.4	38.2	3.6–213	54.9 ± 34.1	46.3	22.1–137	4.18 ± 4.96	2.48	0.79–19.0
∑hexaCB ⁹	10.3 ± 9.48	8.98	<lod-40.8< td=""><td>132 ± 101</td><td>102</td><td>16.5–384</td><td>104 ± 60.6</td><td>87.5</td><td>48.8–263</td><td>8.52 ± 9.85</td><td>4.83</td><td><lod-37.7< td=""></lod-37.7<></td></lod-40.8<>	132 ± 101	102	16.5–384	104 ± 60.6	87.5	48.8–263	8.52 ± 9.85	4.83	<lod-37.7< td=""></lod-37.7<>
∑heptaCB ⁹	2.93 ± 2.07	2.27	<lod-9.27< td=""><td>48.9 ± 30.4</td><td>46.9</td><td>8.94–120</td><td>28.8 ± 18.6</td><td>25.0</td><td>12.2–81.1</td><td>3.04 ± 3.41</td><td>1.75</td><td><lod-13.8< td=""></lod-13.8<></td></lod-9.27<>	48.9 ± 30.4	46.9	8.94–120	28.8 ± 18.6	25.0	12.2–81.1	3.04 ± 3.41	1.75	<lod-13.8< td=""></lod-13.8<>
∑higherCB ⁹	0.358 ± 0.315	0.260	<lod-1.30< td=""><td>6.06 ± 4.28</td><td>4.98</td><td>1.36–16.0</td><td>1.68 ± 1.58</td><td>1.09</td><td>0.44-6.86</td><td>0.150 ± 0.192</td><td>0.080</td><td><lod-0.780< td=""></lod-0.780<></td></lod-1.30<>	6.06 ± 4.28	4.98	1.36–16.0	1.68 ± 1.58	1.09	0.44-6.86	0.150 ± 0.192	0.080	<lod-0.780< td=""></lod-0.780<>
ΣPCB ⁹	19.0 ± 15.6	15.2	<lod-65.1< td=""><td>257 ± 203</td><td>200</td><td>31.5–790</td><td>210 ± 126</td><td>160</td><td>92.6–543</td><td>18.2 ± 20.8</td><td>9.54</td><td><lod-81.8< td=""></lod-81.8<></td></lod-65.1<>	257 ± 203	200	31.5–790	210 ± 126	160	92.6–543	18.2 ± 20.8	9.54	<lod-81.8< td=""></lod-81.8<>
ΣBDE ⁹	0.785 ± 0.890	0.363	<lod-3.49< td=""><td>17.0 ± 30.3</td><td>7.00</td><td><lod-114< td=""><td>1.11 ± 0.742</td><td>0.942</td><td>0.646-3.67</td><td>0.149 ± 0.084</td><td>0.121</td><td><lod-0.413< td=""></lod-0.413<></td></lod-114<></td></lod-3.49<>	17.0 ± 30.3	7.00	<lod-114< td=""><td>1.11 ± 0.742</td><td>0.942</td><td>0.646-3.67</td><td>0.149 ± 0.084</td><td>0.121</td><td><lod-0.413< td=""></lod-0.413<></td></lod-114<>	1.11 ± 0.742	0.942	0.646-3.67	0.149 ± 0.084	0.121	<lod-0.413< td=""></lod-0.413<>
ΣPFAS ⁹	14.1 ± 7.77	12.3	<lod-31.3< td=""><td>I</td><td>I</td><td>I</td><td>20.0 ± 10.2</td><td>16.6</td><td><lod-45.2< td=""><td>I</td><td>I</td><td>Ι</td></lod-45.2<></td></lod-31.3<>	I	I	I	20.0 ± 10.2	16.6	<lod-45.2< td=""><td>I</td><td>I</td><td>Ι</td></lod-45.2<>	I	I	Ι
Нg ^h	4.26 ± 0.717	4.51	2.89–5.66	3.92 ± 0.765	4.13	2.37–5.12	4.94 ± 0.438	4.93	4.30–5.79	5.15 ± 0.49	5.03	4.53–5.97

<LOD = below limit of detection; SD = standard deviation; Hyphens = values not measured or not applicable.

^a Whole blood.

^b Whole egg homogenate.

^c Data including imputed values.

⁹ ng/g (w.w.). ^h ng/g (d.w.).

d Grams.

egg-to-blood ratio concentrations of individual congeners to quantify the transfer of contaminants from female to egg (Grønnestad et al. 2017). A maternal transfer factor with logratio greater than 0 indicates higher levels in eggs than in blood, assuming the blood concentrations are similar at the sampling time and at the egg production time.

RESULTS

Carbon source and trophic status

We observed a separation of the stable isotope signatures between the herring gulls and common eiders, with higher $\delta^{13}C$ and $\delta^{15}N$ in the eiders (Figure 1; Welch's t-test: $\delta^{13}C$ -to-blood ratio: t=-9.8331, p < 0.0001, eggs: t=-11.329, p < 0.0001; $\delta^{15}N$: blood: t=-16.257, p < 0.0001, eggs: t=-10.607, p < 0.0001).

Contaminant concentrations in herring gull and common eider blood

We found higher concentrations of the lipophilic OHCs in the blood of common eider than in the blood of herring gull, with variation due to lipid content included and removed (Figure 2A and Supplemental Data Figure S4). We also found higher dry weight concentrations of Hg in the blood of common eider than of herring gull, although the difference between the species was smaller for Hg than for the lipophilic OHCs (Figure 2B and Table 1). There was no general species difference in the wet weight blood concentrations of the analyzed PFAS (Figure 2B). The 3 compounds, PFDA, PFUdA, and PFHxS, showed higher concentrations in the common eider, whereas PFTrDA was higher in the herring gull, and there was no difference between the species for PFOS and PFDoA (Figure 2B). Lipophilic OHCs, protein affiliated Hg, and the PFASs with higher concentrations in common eider were positively correlated with $\delta^{15}N$ and $\delta^{13}C$ in the blood (Figure 2A and B).

Maternal transfer and contaminant concentrations in herring gull and common eider eggs

In the eggs, we found higher concentrations of lipophilic OHCs in herring gull than in common eider, with and without variation due to lipid removed (Figure 3 and Supplemental Data Figure S5). For all lipophilic congeners, the maternal transfer factors were >0 in herring gull, and <0 in common eider (Figure 4). The same was observed when the lipophilic contaminants were expressed on a lipid weight basis (see Supplemental Data Figure S6). For Hg, maternal transfer factors were close to 0 in both species (Figure 4).

Effects of lipid content

Even though the lipid content was a significant explanatory variable, our study had the same outcome for lipid weight normalized and wet weight concentrations, as well as when accounting for lipid as a covariate in the PCA. Lipid content in the blood of herring gull (mean lipid content 2.28%) was higher than in the blood of common eider (mean lipid content 0.38%) (Welch's t-test: t = 4.7642, p = 0.00026; Table 1); however, the difference was small compared to the difference in eggs, where common eider (mean lipid content 18.4%) had more than twice as high of a lipid content than herring gull (mean lipid content 8.01%) (Welch's t-test t = -23.608, p < 0.0001; Table 1).

Detected contaminants

Following the concentration trends, the highest number of contaminants was detected in herring gull eggs and common eider blood, which had 46 and 43 lipophilic OHCs detected in more than 75% of the samples, respectively (see Supplemental Data Table S2). We found 22 (herring gull blood) and 17 (common eider eggs) lipophilic OHCs detected in more than 75% of the samples (see Supplemental Data Table S2). For the PFASs, there were 4 contaminants in herring gull blood and 5 in common eider blood detected in more than 70% of the samples (see Supplemental Data Table S3).

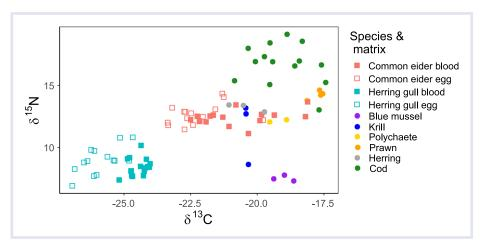


Figure 1. Scatterplot of the stable isotope values of blood and eggs of herring gull and common eider and the marine food web as sampled in the Urbanfjord program.

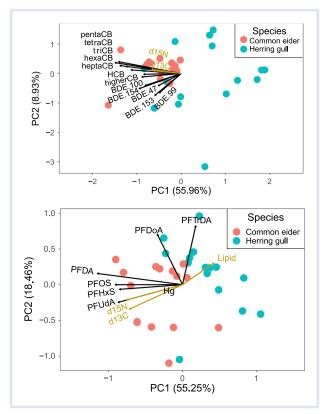


Figure 2. Principal component analysis (PCA) biplot of log concentrations (wet weight) of lipophilic organohalogen contaminants (OHCs) with lipid as the conditioned variable (A) and protein-associated contaminants (B) in the blood of herring gull and common eider. Individual birds are presented as points and colored according to the explanatory variable species. Contaminant concentrations (response variables) are presented as black vectors. Significant explanatory variables are fitted passive brown vectors. Percentage of total variation explained by each principal component is shown on the axis and expressed as the eigenvalue of the component divided by total variation in the model.

DISCUSSION

Carbon source and trophic status

Organic material of terrestrial origin is more depleted in $\delta^{13}C$ than organic material of marine origin, and $\delta^{15}N$ increases with trophic position, providing a proxy for ecological niche (Peterson and Fry 1987). The δ^{13} C signal of the common eider was similar to that of organisms of the marine food web, reflecting a marine C source of the common eider and placing it within the marine food web (Figure 1). The lower δ^{13} C in herring gull indicates a more terrestrial C source, supporting our expectation of herring gull being influenced by dietary sources other than the marine food web (Peterson and Fry 1987). Based on the $\delta^{15}N$ signal, the Oslofjord common eider fits the description as a midtrophic predator. As the species reflect different dietary sources, a direct comparison of trophic position is not possible. The low $\delta^{15}N$ values of the herring gull could indicate feeding from low trophic levels such as marine invertebrates. However, as the $\delta^{13}\text{C}$ indicates terrestrial influence on the herring gull diet, their $\delta^{15} N$ signal is likely a result of a mix of items of different trophic status and origin, resulting in

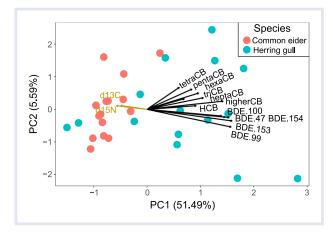


Figure 3. Principal component analysis (PCA) biplot of log concentrations (wet weight) of lipophilic contaminants in the eggs of herring gull and common eider with lipid as the conditioned variable. Individual birds are presented as points and colored according to the explanatory variable species. Contaminant concentrations (response variables) are represented as black vectors. Significant explanatory variables are fitted passive brown vectors. Percentage of total variation explained by each principal component is shown on the axis and expressed as the eigenvalue of the component/total variation in the model.

different food-web baselines for the 2 species. The placement of the common eider in the marine food web is in accordance with our expectations and indicates that the common eider is a good representative of pollution in the Oslofjord midtrophic marine ecosystem.

Blood of herring gull and common eider as urban marine contaminant indicators

The higher concentrations of lipophilic organohalogen compounds and Hg in the blood of common eider than in the blood of herring gull is likely due to the common eiders feeding from the marine food web, where PCBs, PBDEs, and Hg are known to accumulate. (Fisk et al. 2001; Savinov et al. 2003; Borgå et al. 2004). The higher concentrations of lipophilic OHCs and Hg in blood of common eider compared to that of herring gull illustrate the difference between these urban birds and more marine-influenced gulls. In the Arctic, where marine feeding gulls occupy a higher trophic position compared to eiders, higher contaminant concentrations have been found in the former, due to the higher trophic position of the gulls and feeding in different parts of the food web (Savinov et al. 2003; Haarr et al. 2018). In urban areas, contaminant concentrations in gulls have been shown to increase with the proportion of marine prey in the diet (Santos et al. 2017). This supports the lower contaminant concentrations in the terrestrially influenced urban gulls in our study. Thus, for herring gull to be considered as an indicator species of contamination in routine monitoring programs, dietary parameters should also be included in the study to evaluate the ecological niche of the population to ensure that the investigated food web is the same as the one reflected by the contaminant concentrations of the bird (Davis et al. 2017). In addition to stable

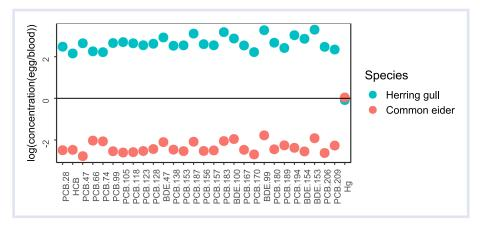


Figure 4. Maternal transfer factors of lipophilic organohalogen contaminants (OHCs) and Hg for the herring gull and common eider. The MTF is the Log ratio of (mean wet weight concentration in eggs)-to-(mean wet weight concentration in blood). Ratio = 0 indicates equilibrium in transfer of contaminants from mother to egg, ratio >0 indicates higher contaminant concentrations in eggs as compared to the blood of the mother, and ratio <0 indicates higher concentrations in the blood of the mother compared to the egg. Lipophilic congeners are sorted by K_{OW} value, increasing left to right.

isotopes, bird tracking and additional methods for studying seabird diet, such as analyzing regurgitated food, amino acid stable isotopes, fatty acid composition, and measuring DNA in the feces, will give more thorough information about the role of urban gulls as indicator species (Hebert et al. 2006; Deagle et al. 2007; Davis et al. 2015; Hebert et al. 2016; Sorais et al. 2020). We found no clear species difference in the protein associated PFAS concentrations between the herring gull and the common eider. Although some PFASs are being restricted and phased out due to environmental and toxicological effects, other compounds are still in use and are being distributed in the urban environment (Gebbink et al. 2011; Gewurtz et al. 2016). Furthermore, the phased-out PFASs have been restricted relatively recently, such as PFOS, which was implemented as a POP in the Stockholm convention in 2009. Recently restricted compounds are likely still present in consumer products currently being used and distributed in the environment, making urban areas the main source of PFOS in the environment (Gewurtz et al. 2016). All of the PFASs included in the analysis in the current study are included on the list of Priority Substances in Norway (Norwegian Environment Agency 2018), with goals of restricting or reducing use and emissions. They have, however, only been added within the last 20 years, from PFOS in 2002 to PFHxS in 2020. As a result of current emissions and recent restrictions, we also expect to find these substances in relation to terrestrial and urban feeding (Gebbink et al. 2011a, 2011b; Gewurtz et al. 2016; Heimstad et al. 2018). For example, in the Oslo area, PFAS have been found in earthworms, which can be a part of the herring gull diet (Heimstad et al. 2018). Higher levels of PFAS associated with increasing urbanization have been found in common eider eggs (Herzke et al. 2009). However, PFASs are also known to accumulate in the marine food web (Tomy et al. 2004; Houde et al. 2006), and PFASs are observed in higher levels offshore bird species as compared to coastal bird species (Miller et al. 2015). As reflected by our results, PFAS

exposure in gulls cannot be directly linked to terrestrial feeding. Our contaminant findings and the dietary descriptors indicate that the herring gull might not represent the contaminant status of the marine food web in urban areas. However, by comparing the concentrations of legacy, diffuse source contaminants with emerging, point source contaminants still in use, the herring gull could be a good indicator of urban contamination, integrating the urban ecosystem from the fjord through the city to waste dumps and agriculture lands.

Blood and eggs as monitoring matrices of legacy and emerging contaminants of concern

We found higher maternal transfer ratios of lipophilic OHCs in herring gulls than in common eiders. Similar results to the ones in our study were also observed in a study of herring gull and common eider eggs on the urban Swedish west coast, south of the Oslofjord, which found higher ∑PCB and SPBDE in the eggs of herring gulls as compared to the eggs of common eider (Carlsson et al. 2011). This species difference could indicate that a higher amount of these contaminants is transferred to the eggs of herring gulls than to the eggs of common eider, relative to concentrations in mothers. However, the breeding strategy also contributes to the observed species differences. During incubation, female eiders rarely leave the nest, and they fast during the breeding period, losing about 25% to 40% of their body weight during incubation (Korschgen 1977; Gabrielsen et al. 1991). To cover their energetic requirements during breeding, they store large lipid reserves prior to breeding, which are then mobilized during the fast (Korschgen 1977). This mobilization of stored energy results in remobilization of contaminants from the lipid reserves to the bloodstream, and the wet weight concentration of PCB-153 in the blood of Arctic breeding common eiders has previously been found to increase 3.6-fold during the breeding period (Bustnes et al. 2010). As a result of remobilization, the contaminant concentrations in eider blood sampled during

the incubation might not reflect contaminant levels in the recent diet alone. In our study, we collected blood and eggs at the same time, late in the breeding period. This means that while the eggs represent the contaminant status at the time of egg laying, our blood samples represent the contaminant status after fasting and remobilization in the common eider. The remobilization introduces a caveat in using the common eider as an indicator species. In contrast, herring gull blood is not affected by the remobilization of lipids and contaminants to the bloodstream to the same degree, and contaminant concentrations in herring gull blood will better reflect contaminants assimilated recently.

For Hg, the maternal transfer factors in both species were close to 0, indicating equilibrium in the Hg concentration between the blood and eggs. This is also in accordance with the remobilization explanation, as Hg is not lipid-associated and thus not remobilized to the blood stream along with the lipids. Furthermore, protein is thought to be the limiting nutrient in egg production, and maternal transfer is higher for lipophilic than for protein-associated contaminants (Mallory et al. 2004; Hitchcock et al. 2019a).

Contaminant occurrence is linked to nutrient composition, and differences in matrix quality are also important to consider when choosing a monitoring matrix. Because of high lipid solubility, lipid content is of special concern for lipophilic contaminants. Our study had the same outcome for lipid weight normalized and wet weight concentrations, and when accounting for lipids as a covariate in the PCA, which indicate robust results. The difference in the lipid content of the eggs of the 2 species may reflect the more precocial breeding strategy of the eiders, which have a greater maternal investment, including investing more lipids in their clutch than the herring gull (Hitchcock et al. 2019a). The variable numbers of detected contaminants in the matrices, following the concentration trends, shows that the number of lipophilic OHCs detected does not follow the lipid content of the matrices but is likely more affected by the remobilization of contaminants to the blood stream during incubation in the common eider.

A consideration when using seabird eggs as a contaminant monitoring matrix is the origin of the egg constituents (Hitchcock et al. 2019b). Depending on the reproductive life history strategy, females can invest a greater degree of stored energy (capital breeding), or energy recently acquired (income breeding) in reproduction (Stephens et al. 2009). It is likely that the eggs of species investing more stored energy in reproduction can be more influenced by contaminants with origins outside of the breeding area, for example acquired on the overwintering grounds. The eggs of birds investing more recently acquired energy might reflect to a higher degree the contamination status of the breeding area. While placing species strictly in 1 of the 2 categories is not realistic, common eiders can be considered to be closer to a capital breeding strategy than the herring gull (Sénéchal et al. 2011). This means that the contaminant status of eider eggs can represent the contaminant status of the mother and thus the environment over a longer timescale than herring gull eggs. In the Oslofjord, the eiders arrive early in spring, in March to April, and resources required prior to breeding are thus expected to reflect local contamination. However, in areas where egg production might be more influenced by nutrients from overwintering grounds, this possible bias should be considered before using common eider eggs for monitoring.

The difference in maternal transfer factors for lipophilic OHCs between herring gull and common eider demonstrates that the blood and eggs of these species (and probably other seabirds) should only be included as monitoring matrices with careful consideration of the ecology and reproductive physiology of the species. This illustrates the importance of a robust monitoring design, as a study on only 1 matrix or species would lead to opposite conclusions on the contaminant status of the 2 species.

Implications for monitoring of contaminants

The common eider is relevant as a contaminant indicator of marine ecosystems in monitoring programs in northern urban areas as it reflects the marine food web. As it is a benthic midtrophic level feeder, the common eider does not necessarily represent the same food chain as fish-eating herring gulls, indicating that the species is not a replacement of the herring gull as an indicator species, but rather an addition. Because of relatively low POP levels, the common eider might be less efficient in measuring POPs than other seabird species, and its breeding cycle provides challenges for interpreting results. Therefore, inclusion of this species in monitoring programs requires careful data analysis. As it is a marine feeder, the common eider is not relevant for monitoring fresh-water systems. Furthermore, it is not as widely distributed as the herring gull, and in many areas where the herring gull is used as an indicator species, the common eider is not present, and therefore not relevant for monitoring. The common eider population is threatened in several areas, which limits the possibilities of using it as indicator in regular monitoring programs.

The herring gulls in the Oslo area are not representative of the marine food web of the Oslofjord, but appear to be a good indicator for urban pollution in general, providing the possibility of integrating different ecosystems into a monitoring program. This is interesting, for example, for studying the occurrence and distribution of contaminants of emerging concern (Gebbink et al. 2011b; Chen et al. 2012; Brown et al. 2019). The different roles of the herring gull and the common eider show the advantage of a multispecies approach for a thorough picture of contaminant status in urban marine systems. Our study showed that blood and eggs should be used as monitoring matrices in combination, illustrated by the opposite conclusions that would be drawn in the present study if only 1 matrix was assessed separately. Further, doing contaminant monitoring in cooperation with bird population monitoring would give useful insights, for example, as data on life history and migration would be available to consider in the evaluation of contaminant data. Ecological studies such as monitoring bird populations should also be completed, as life history and migration data greatly help in interpreting contaminant data.

Acknowledgment—The current study was done in collaboration with the Norwegian Institute for Water Research (NIVA), where the study was affiliated with the monitoring program Environmental Contaminants in an Urban Fjord. The data used in the current manuscript is also published in the report Environmental Contaminants in an Urban Fjord 2017, published by the Norwegian Environment Agency (Ruus et al. 2019). The data analysis and interpretations were however done for this manuscript alone. All of the coauthors have contributed to data collection and/or chemical analysis and/or statistical analyses and drafting of the manuscript. We have attached a data file with the raw data necessary to replicate and confirm our analyses and conclusions. The study was funded by the Norwegian Environment Agency Urban Fjord Monitoring program and the Osloforskning program at the University of Oslo. We thank the staff at the Norwegian Institute of Water Research (NIVA) and the Norwegian Institute of air Research (NILU) for chemical analysis. We also thank Clare Andvik and Malin Røyset Aarønes for useful comments on the manuscript.

Disclaimer—The authors declare no conflicts of interests. Data Availability Statement—Data and associated metadata and calculation tools are available upon request by contacting corresponding author Katrine Borgå (katrine. borga@ibv.uio.no).

SUPPLEMENTAL DATA

Figure S1. Map of the Inner Oslofjord, and location within Norway. The capital Oslo is situated in the innermost part of the area, and samples were taken in the same area. Yellow areas indicate areas of high population density. The map was generated in R using data from the Norwegian Mapping Authority under CC BY 4.0 license.

Figure S2. Percent detected values in all analyzed lipophilic congeners. The vertical line illustrates the censoring level at 75% detected values.

Figure S3. Percent detected values in all analyzed PFASs. The vertical line illustrates the censoring level at 70% detected values.

Figure S4. Scatterplot of stable isotope values of blood and eggs of herring gull and common eider and the marine food web as sampled in the Urbanfjord program, with lipid corrected values of $\delta^{13}C$ for eggs of herring gull and common eider included. The $\delta^{15}N$ is shown on the y-axis, $\delta^{13}C$ on the x-axis.

Figure S5. PCA biplot of log concentrations (wet weight) of lipophilic OHCs in the blood of herring gull and common eider, with variation due to lipid included (no conditioned variable). Individual birds are presented as points and colored according to the explanatory variable species. Contaminant concentrations (response variables) are presented as black vectors. Significant explanatory variables are fitted passive brown vectors.

Figure S6. PCA biplot of log concentrations (wet weight) of lipophilic OHCs in eggs of herring gull and common eider

with variation due to lipid included (no conditioned variable). Individual birds are presented as points and colored according to the explanatory variable species. Contaminant concentrations (response variables) are represented as black vectors. Significant explanatory variables are fitted passive brown vectors.

Figure S7. The log ratio of (mean concentration in eggs)-to-(mean concentration in blood) in lipophilic OHCs and Hg for herring gull and common eider. Lipophilic OHCs are in lipid weight, and Hg is in wet weight. Ratio = 0 indicates equilibrium in transfer of contaminants from mother to egg. Lipophilic congeners are sorted by $K_{\rm OW}$ value, increasing left to right.

Table S1. Species constituting polychaete samples (grams of each species)

Table S2. Overview of samples of marine food web organisms

Table S3. Lipophilic OHCs detected in more than 75% of samples per matrix, sorted by amount of censored values (high-low)

Table S4. PFAS compounds detected in more than 70% of samples per matrix, sorted by the amount of censored values (high-low)

Table S5. Individual concentrations (wet weight) of PCBs and HCB per sample, and the sum for each contaminant per matrix. Concentrations under the detection limit are marked with < and are not included in the sums

Table S6. Individual concentrations (wet weight for PBDEs and PFASs, dry weight for Hg) of PBDEs, PFASs, and Hg per sample, and the sum for each contaminant per matrix. Concentrations under the detection limit are marked with < and are not included in the sums.

ORCID

Anders Ruus (b) http://orcid.org/0000-0002-4374-7871 Katrine Borgå (b) http://orcid.org/0000-0002-8103-3263

REFERENCES

Baert JM, Janssen CR, Borgå K, De Laender F. 2013. Migration and opportunistic feeding increase PCB accumulation in Arctic seabirds. *Environ Sci Technol* 47(20):11793–11801.

Bergan M, Andersen GS. 2017. Hekkende sjøfugl i indre Oslofjord, Oslo og Akershus 2017 [in Norwegian]. Norsk ornitologisk forening, avd. Oslo og Akershus. NOFOA. [accessed 2020 Aug 15]. http://nofoa.no/download.php?file=Upload/Brukerfiler/dokumenter/dok_8547_2_1.pdf

Borgå K, Fisk AT, Hoekstra PF, Muir DCG. 2004. Biological and chemical factors of importance in the bioaccumulation and trophic transfer of persistent organochlorine contaminants in arctic marine food webs. *Environ Toxicol Chem* 23(10):2367–2385.

Braune BM, Norstrom RJ. 1989. Dynamics of organochlorine compounds in herring gulls: III. Tissue distribution and bioaccumulation in lake ontario gulls. *Environ Toxicol Chem* 8(10):957–968.

Brown L, Rosabal M, Sorais M, Poirier A, Widory D, Verreault J. 2019. Habitat use strategy influences the tissue signature of trace elements including rare earth elements in an urban-adapted omnivorous bird. *Environ Res* 168:261–269.

Bustnes JO, Moe B, Herzke D, Hanssen SA, Nordstad T, Sagerup K, Gabrielsen GW, Borgå K. 2010. Strongly increasing blood concentrations of lipid-soluble organochlorines in high arctic common eiders during incubation fast. *Chemosphere* 79(3):320–325.

- Canadian Wildlife Service. 1986. Eider ducks in Canada. In: Canadian Wildlife Series. Ottawa (CA). 177 p.
- Carlsson P, Herzke D, Wedborg M, Gabrielsen GW. 2011. Environmental pollutants in the Swedish marine ecosystem, with special emphasis on polybrominated diphenyl ethers (PBDE). Chemosphere 82(9):1286–1292.
- Chen D, Letcher RJ, Burgess NM, Champoux L, Elliott JE, Hebert CE, Martin P, Wayland M, Chip Weseloh DV, Wilson L. 2012. Flame retardants in eggs of four gull species (Laridae) from breeding sites spanning Atlantic to Pacific Canada. *Environ Pollut* 168:1–9.
- Coulson JC. 2015. Re-evaluation of the role of landfills and culling in the historic changes in the herring gull (*Larus argentatus*) population in Great Britain. *Waterbirds* 38(4):339–354.
- Cramp S. 1977. Handbook of the birds of Europe, the Middle East and North Africa. Volume I: Ostrich to ducks. Oxford (UK): Oxford Univ Press. 722 p.
- Davis ML, Elliott J, Williams TD. 2015. Spatial and temporal variation in the dietary ecology of the Glaucous-winged gull *Larus glaucescens* in the Pacific Northwest. *Mar Ornithol* 43:189–198.
- Davis ML, Elliott J, Williams TD. 2017. The Glaucous-winged gull (Larus glaucescens) as an indicator of chemical contaminants in the Canadian Pacific marine environment: Evidence from stable isotopes. Arch Environ Contam Toxicol 73(2):247–255.
- Deagle BE, Gales NJ, Evans K, Jarman SN, Robinson S, Trebilco R, Hindell MA. 2007. Studying seabird diet through genetic analysis of faeces: A case study on macaroni penguins (Eudyptes chrysolophus). PLoS One 2(9):e831.
- DeNiro MJ, Epstein S. 1977. Mechanism of carbon isotope fractionation associated with lipid synthesis. *Science* 197(4300):261.
- De Solla S, Weseloh D, Hughes K, Moore D. 2016. Forty-year decline of organic contaminants in eggs of herring gulls (*Larus argentatus*) from the Great Lakes, 1974 to 2013. *Waterbirds* 39:166–179.
- Elliott JE, Brogan J, Lee SL, Drouillard KG, Elliott KH. 2015. PBDEs and other POPs in urban birds of prey partly explained by trophic level and carbon source. *Sci Total Environ* 524–525:157–165.
- Elliott JE, Elliott KH. 2013. Tracking marine pollution. *Science* 340(6132):556. Elliott JE, Martin PA. 1998. Chlorinated hydrocarbon contaminants in grebes and seaducks wintering on the coast of British Columbia, Canada: 1988–1993. *Environ Monit Assess* 53(2):337–362.
- Elliott KH, Davis M, Elliott JE. 2014. Equations for lipid normalization of carbon stable isotope ratios in aquatic bird eggs. *PLoS One* 9(1): e83597
- Ewins PJ, Weseloh DV, Groom JH, Dobos RZ, Mineau P. 1994. The diet of herring gulls (*Larus argentatus*) during winter and early spring on the lower Great Lakes. *Hydrobiologia* 279(1):39–55.
- Fenstad AA, Jenssen BM, Gabrielsen KM, Öst M, Jaatinen K, Bustnes JO, Hanssen SA, Moe B, Herzke D, Krøkje Å. 2016. Persistent organic pollutant levels and the importance of source proximity in Baltic and Svalbard breeding common eiders. *Environ Toxicol Chem* 35(6):1526–1533.
- Fisk AT, Hobson KA, Norstrom RJ. 2001. Influence of chemical and biological factors on trophic transfer of persistent organic pollutants in the Northwater Polynya marine food web. *Environ Sci Technol* 35(4):732–738.
- Focardi S, Fossi C, Lambertini M, Leonzio C, Massi A. 1988. Long term monitoring of pollutants in eggs of yellow-legged herring gull from Capraia island (Tuscan Archipelago). Environ Monit Assess 10(1):43–50.
- Franson JC, Hollmén T, Hario M, Kilpi M, Finley DL. 2002. Lead and deltaaminolevulinic acid dehydratase in blood of common eiders (*Somateria mollissima*) from the Finnish archipelago. *Ornis Fenn* 79:87–91.
- Furness RW, Camphuysen K (CJ). 1997. Seabirds as monitors of the marine environment. *ICES J Mar Sci* 54(4):726–737.
- Gabrielsen GW, Mehlum F, Karlsen HE, Andresen Ø, Parker H. 1991. Energy cost during incubation and thermoregulation in the female common eider Somateria mollissima. Nor Polarinst Skr 195:51–62.
- Gebbink W, Letcher R, Hebert C, Weseloh D. 2011a. Twenty years of temporal change in perfluoroalkyl sulfonate and carboxylate contaminants in herring gull eggs from the Laurentian Great Lakes. J Environ Monit 13:3365–3372.
- Gebbink WA, Letcher RJ, Burgess NM, Champoux L, Elliott JE, Hebert CE, Martin P, Wayland M, Weseloh DVC, Wilson L. 2011b. Perfluoroalkyl carboxylates and sulfonates and precursors in relation to dietary source

- tracers in the eggs of four species of gulls (Larids) from breeding sites spanning Atlantic to Pacific Canada. *Environ Int* 37(7):1175–1182.
- Gewurtz SB, Martin PA, Letcher RJ, Burgess NM, Champoux L, Elliott JE, Weseloh DVC. 2016. Spatio-temporal trends and monitoring design of perfluoroalkyl acids in the eggs of gull (Larid) species from across Canada and parts of the United States. *Sci Total Environ* 565:440–450.
- Grønnestad R, Villanger GD, Polder A, Kovacs KM, Lydersen C, Jenssen BM, Borgå K. 2017. Maternal transfer of perfluoroalkyl substances in hooded seals. *Environ Toxicol Chem* 36(3):763–770.
- Haarr A, Hylland K, Eckbo N, Gabrielsen GW, Herzke D, Bustnes JO, Blévin P, Chastel O, Moe B, Hanssen SA et al. 2018. DNA damage in Arctic seabirds: Baseline, sensitivity to a genotoxic stressor, and association with organohalogen contaminants. *Environ Toxicol Chem* 37(4):1084–1091.
- Hebert CE, Arts MT, Weseloh DVC. 2006. Ecological tracers can quantify food web structure and change. *Environ Sci Technol* 40(18):5618–5623.
- Hebert CE, Norstrom RJ, Weseloh D. 1999. A quarter century of environmental surveillance: The Canadian Wildlife Service's Great Lakes Herring Gull Monitoring Program. *Environ Rev* 7(4):147–166.
- Hebert CE, Popp BN, Fernie KJ, Ka'apu-Lyons C, Rattner BA, Wallsgrove N. 2016. Amino acid specific stable nitrogen isotope values in avian tissues: Insights from captive American kestrels and wild herring gulls. *Environ Sci Technol* 50(23):12928–12937.
- Hebert CE, Weseloh DVC, Gauthier LT, Arts MT, Letcher RJ. 2009. Biochemical tracers reveal intra-specific differences in the food webs utilized by individual seabirds. *Oecologia* 160(1):15–23.
- Heimstad ES, Nygård T, Herzke D, Nizzetto PB. 2018. Environmental pollutants in the terrestrial and urban environment 2017. Kjeller (NO): Norwegian Institute for Air Research (NILU). NILU report 20. 235 p.
- Helsel D. 2010. Much ado about next to nothing: Incorporating nondetects in science. *Ann Occup Hyg* 54(3):257–262.
- Henriksen EO, Gabrielsen GW, Utne Skaare J. 1998. Validation of the use of blood samples to assess tissue concentrations of organochlorines in glaucous gulls, *Larus hyperboreus*. Chemosphere 37(13):2627–2643.
- Herzke D, Nygård T, Berger U, Huber S, Røv N. 2009. Perfluorinated and other persistent halogenated organic compounds in European shag (Phalacrocorax aristotelis) and common eider (Somateria mollissima) from Norway: A suburban to remote pollutant gradient. Sci Total Environ 408(2):340–348.
- Hitchcock DJ, Andersen T, Varpe Ø, Borgå K. 2019a. Effects of maternal reproductive investment on sex-specific pollutant accumulation in seabirds: A meta-analysis. *Environ Sci Technol* 53(13):7821–7829.
- Hitchcock DJ, Andersen T, Varpe Ø, Loonen MJJE, Warner NA, Herzke D, Tombre IM, Griffin LR, Shimmings P, Borgå K. 2019b. Potential effect of migration strategy on pollutant occurrence in eggs of Arctic breeding barnacle geese (*Branta leucopsis*). Environ Sci Technol 53(9): 5427–5435.
- Houde M, Martin JW, Letcher RJ, Solomon KR, Muir DCG. 2006. Biological monitoring of polyfluoroalkyl substances: A review. *Environ Sci Technol* 40(11):3463–3473.
- Houle K, English MDB, Savard J-PL, Mallory ML, Giroux J-F, Craik SR. 2017. Food habits of flightless american eiders (Somateria mollissima dresseri) in Québec, Canada. Northeast Nat 24(2):165–172.
- Huber S, Warner NA, Nygård T, Remberger M, Harju M, Uggerud HT, Kaj L, Hanssen L. 2015. A broad cocktail of environmental pollutants found in eggs of three seabird species from remote colonies in Norway. *Environ Toxicol Chem* 34(6):1296–1308.
- Jakob EM, Marshall SD, Uetz GW. 1996. Estimating fitness: A comparison of body condition indices. *Oikos* 77(1):61–67.
- Jones PD, Hu W, De Coen W, Newsted JL, Giesy JP. 2003. Binding of perfluorinated fatty acids to serum proteins. Environ Toxicol Chem 22(11): 2639–2649.
- Korschgen CE. 1977. Breeding stress of female eiders in Maine. J Wildl Manag 41(3):360–373.
- Koschorreck J, Heiss C, Wellmitz J, Fliedner A, Rüdel H. 2015. The use of monitoring data in EU chemicals management—Experiences and considerations from the German environmental specimen bank. *Environ Sci Pollut Res* 22(3):1597–1611.

- Larsen JK, Guillemette M. 2000. Influence of annual variation in food supply on abundance of wintering common elders *Somateria mollissima*. *Mar Ecol Prog Ser* 201:301–309.
- Mallory CD, Gilchrist HG, Robertson GJ, Provencher JF, Braune BM, Forbes MR, Mallory ML. 2017. Hepatic trace element concentrations of breeding female common eiders across a latitudinal gradient in the eastern Canadian Arctic. *Mar Pollut Bull* 124(1):252–257.
- Mallory ML, Braune BM, Wayland M, Gilchrist HG, Dickson DL. 2004. Contaminants in common eiders (*Somateria mollissima*) of the Canadian Arctic. *Environ Rev* 12(4):197–218.
- Matson CW, Franson JC, Hollmén T, Kilpi M, Hario M, Flint PL, Bickham JW. 2004. Evidence of chromosomal damage in common eiders (*Somateria mollissima*) from the Baltic Sea. *Mar Pollut Bull* 49(11):1066–1071.
- Miller A, Elliott JE, Elliott KH, Lee S, Cyr F. 2015. Temporal trends of perfluoroalkyl substances (PFAS) in eggs of coastal and offshore birds: Increasing PFAS levels associated with offshore bird species breeding on the Pacific coast of Canada and wintering near Asia. *Environ Toxicol Chem* 34(8):1799–1808.
- Mineau P, Fox G, Norstrom R, Weseloh D, Hallett D. 1984. Using the herring gull to monitor levels and effects of organochlorine contamination in the Canadian Great Lakes [Pesticides, toxicity; Canada]. Adv Environ Sci Technol 14:425–452.
- Morris RD, Vaughn Weseloh D, Laird Shutt J. 2003. Distribution and abundance of nesting pairs of herring gulls (*Larus argentatus*) on the North American Great Lakes, 1976 to 2000. *J Gt Lakes Res* 29(3):400–426.
- Morrissey CA, Elliott JE, Ormerod SJ. 2010. Diet shifts during egg laying: Implications for measuring contaminants in bird eggs. *Environ Pollut* 158(2):447–454.
- Norstrom RJ, Hallett DJ, Sonstegard RA. 1978. Coho salmon (*Oncorhynchus kisutch*) and herring gulls (*Larus argentatus*) as indicators of organochlorine contamination in Lake Ontario. *J Fish Res Board Can* 35(11): 1401–1409.
- Norwegian Environment Agency. 2018. List of priority substances. [accessed 2020 Dec 8]. www.environment.no/topics/hazardous-chemicals/list-of-priority-substances/
- Oksanen J, Blanchet F, Guillaume F, Kindt R, Legendre P, McGlinn D, Wagner H. 2018. Vegan: Community ecology package. R package version 2.5–2. [accessed 2019 Aug 17]. https://CRAN.R-project.org/package=vegan
- Olsen KM. 2010. Gulls of Europe, Asia and North America. London (UK): Bloomsbury Publishing. 608 p.
- Peterson BJ, Fry B. 1987. Stable isotopes in ecosystem studies. *Annu Rev Ecol Syst* 18:293–320.
- Post DM, Layman CA, Arrington DA, Takimoto G, Quattrochi J, Montaña CG. 2007. Getting to the fat of the matter: Models, methods and assumptions for dealing with lipids in stable isotope analyses. *Oecologia* 152(1):179–189.
- Ruus A, Bæk K, Petersen K, Allan I, Beylich B, Schlabach M, Warner N, Borgå K, Helberg M. 2019. Environmental contaminants in an Urban Fjord, 2017. Oslo (NO): Norwegian Institute for Water Research (NIVA). NIVA Report 7199. 124 p.

- Santos CSA, Blondel L, Sotillo A, Müller W, Stienen EWM, Boeckx P, Soares AMVM, Monteiro MS, Loureiro S, de Neve L et al. 2017. Offspring Hg exposure relates to parental feeding strategies in a generalist bird with strong individual foraging specialization. *Sci Total Environ* 601–602: 1315–1323.
- Savinov VM, Gabrielsen GW, Savinova TN. 2003. Cadmium, zinc, copper, arsenic, selenium and mercury in seabirds from the Barents Sea: Levels, inter-specific and geographical differences. Sci Total Environ 306(1): 133–158.
- Sénéchal É, Bêty J, Gilchrist HG, Hobson KA, Jamieson SE. 2011. Do purely capital layers exist among flying birds? Evidence of exogenous contribution to arctic-nesting common eider eggs. *Oecologia* 165(3): 593–604.
- Skarbøvik E, Allan I, Stålnacke P, Hagen AG, Greipsland I, Høgåsen T, Selvik JR, Beldring S. 2014. Riverine inputs and direct discharges to Norwegian coastal waters 2014. Oslo (NO): Norwegian Institute for Water Research (NIVA). NIVA Report 7217. 206 p.
- Sorais M, Mazerolle MJ, Giroux J-F, Verreault J. 2020. Landfills represent significant atmospheric sources of exposure to halogenated flame retardants for urban-adapted gulls. *Environ Int* 135:105387.
- Staalstrøm A, Røed LP. 2016. Vertical mixing and internal wave energy fluxes in a sill fjord. J Mar Syst 159:15–32.
- Stephens PA, Boyd IL, McNamara JM, Houston Al. 2009. Capital breeding and income breeding: Their meaning, measurement, and worth. *Ecology* 90(8):2057–2067.
- Systad GHR, Hanssen SA, Anker-Nilssen T, Lorentsen SH. 2007. Særlig Verdifulle Områder (SVO) for sjøfugl i Nordsjøen og Norskehavet. Tromsø (NO): Norwegian Institute for Nature Research (NINA). NINA Report 230.
- Team RC. 2017. R: A language and environment for statistical computing. Vienna (AT): R Foundation for Statistical Computing. [accessed 2019 Aug 17]. https://www.R-project.org/
- Tomy GT, Budakowski W, Halldorson T, Helm PA, Stern GA, Friesen K, Pepper K, Tittlemier SA, Fisk AT. 2004. Fluorinated organic compounds in an eastern Arctic marine food web. *Environ Sci Technol* 38(24): 6475–6481.
- Vermeer K, Peakall DB. 1979. Trace metals in seaducks of the Fraser River delta intertidal area, British Columbia. *Mar Pollut Bull* 10(7):189–193.
- Verreault J, Villa RA, Gabrielsen GW, Skaare JU, Letcher RJ. 2006. Maternal transfer of organohalogen contaminants and metabolites to eggs of Arctic-breeding glaucous gulls. *Environ Pollut* 144(3):1053–1060.
- Wayland M, Gilchrist HG, Neugebauer E. 2005. Concentrations of cadmium, mercury and selenium in common eider ducks in the eastern Canadian arctic: Influence of reproductive stage. Sci Total Environ 351–352: 323–332.
- Wayland M, Smits JJEG, Grant Gilchrist H, Marchant T, Keating J. 2003. Biomarker responses in nesting, common eiders in the Canadian Arctic in relation to tissue cadmium, mercury and selenium concentrations. *Ecotoxicology* 12(1):225–237.